

# A WEEKLY JOURNAL OF PRACTICAL INFORMATION, ART, SCIENCE, MECHANICS, CHEMISTRY, AND MANUFACTURES.Vol. XVI.---No. 12.}NEW YORK, MARCH 23, 1867.(IN ADVANCE.)

#### George Peabody and his Munificent Gifts,

We give herewith an engraving of four blocks of tenement houses erected at Islington, in London, for the accommodation of the poor of that great metropolis. The funds were furnished by that benefactor of his age, Mr. George Peabody, a very accurate portrait of whom we also present to our readers. The site of these buildings has been named for him Peabody Square. His grift, a portion of which—\$158,450 —has been appropriated to the purchase of the land and the erection of the buildings, amounts to the princely sum of \$2,250,000.

These buildings are five stories in hight, each block being sufficient for the accommodation of sixty families, or two hundred and forty in the aggregate. Notwithstanding their utilitarian purpose, they are, as will be seen by a reference to the engraving, sightly and even imposing edifices. The rooms average nine by twelve feet square, and are let as desired, either singly, two, or three together, the weekly rent ranging from about sixty-two cents for one room to about \$1.25 for three. The qualification for a tenant is merely a condition in life fairly bringing him within the category of one of "the poor of London." Ventilation, cleanliness, water, and facilities for washing, etc., are amply provided for. Other buildings have been erected or are in process of erection in other parts of the great city by means of this donation. Mr. Peabody is now in this country, of which he is a native, having been born in Danvers, Essex Co., Mass., in 1795, and is therefore, seventy-two years old. He is one of the most remarkable of living men. If the style of "self-made" is ever appropriate Mr. Peabody deserves it. His parents were poor, and at the early age of eleven years he was compelled to earn his living as a grocer's clerk until his fifteenth year, when he occupied a similar position in

<image>

a small dry goods store. Afterwards he went into a mercantile Baltimore, from which city he went to England, making several silica, the residuum treated with boiling water, and made to business at Georgetown, D. C., and subsequently settled in business visits. In 1837 he took up his residence in London, crystallize

and since then his course is more or less familiar to the people of both hemispheres. For many years the banking house he established has been the headquarters of Americans visiting England and the center of American news and intelligence. His benefactions, which have been made public by reason of their magnitude, begun in 1852, when on the occasion of the bi-centennial of the settlement of his native town, Danvers, he sent, in a sealed envelope, a check for \$20,000, subsequently raised to \$250,000, for the founding of an institute, lyceum, and library.

We give a list of his most prominent and important benefactions, by which it will be seen that he remembers gratefully the people of those towns in which he has resided, being, in this country, Danvers, Salem, Newburyport, and Georgetown, Mass; Thetford, Vt., and Baltimore, Md.:—

The Poor of London.... Town of Danvers... Grinnell Arctic Expedition. City of Baltimore... Phillips Academy. Massachestis Historical Society. Harvard College. Massachaced College. Fale College. Fo the South. Memorial Church in Georgetow Free Public Library in Georget Free Public Library in Newbur Free Public Library in Thetfor. United States Sanitary Commis 5,000 10,000 20,000 25,000 140 000 30',000 public gifts, at le Total .....

GREEN VITRIOL FROM IRON SLAG.—A sulphate of iron which is esteemed by dyers, according to M. Ch. Mène, may be produced from the slag of iron forges more cheaply than in any other way. It is pulverized and mixed with sulphuric acid, then heated in an oven to eliminate the hydrated esiduum treated with boiling water, and made to



HOMES FOR THE POOR - PEABODY SQUARE, ISLINGTON, LONDON.

#### The Earth Worm.

Probably there are few boys who read the SCIENTIFIC AMER-ICAN who do not occasionally indulge in the sport of angling, if not for sport at least for the pleasure of enjoying the fruit of their exertions-if successful-when brought to the table. It is well that we put in this proviso, for "fisherman's luck" is a phrase every boy understands. No fish bait is so general ly used in angling as the earth worm, and we shall endeavor to give some information in regard to this despised, but use ful creature, which boys who often handle it may not possess

The earth worm belongs to the class called annelids, from the Latin anellus, a small ring, because the body of the worm appears to be composed of a series of small rings joined together like beads on a string. The worm has also another name, Lumbricus Terrestris, which is simply the Latin for earth worm, so this apparently insignificant creature bears a high sounding name. And he is worthy of it. He is a remarkable individual, belonging to the only class of invertebrate animals which have red blood. This is quite a distinction, one which many animals much higher in the scale of life do not enjoy.

We have said this is a useful animal. We do not refer to its value as bait for fish, but its usefulness as a cultivator of the soil. It does, beneath the surface, just what the farmer does on the surface, opens the soil to the action of air and moisture by running galleries in every direction. It does even more. It is a superior worker of fertilizers, turning crude and rank manure to valuable compost, fit for the support of vege table life. If not allowed to do this in the heap, it will carry on the work after the manure has been removed to the field or garden. But this does not exhaust the list of its useful qualifications. It actually turns poor and grudging soil in some cases to valuable and generous mold. In dry times the worm is driven by the necessities of his nature deeper into the earth, as he cannot live in dry soils. When he returns to the surface he brings with him the earth he has swallowedfor he is an earth eater, but of this presently-and voids it upon the surface. And this which he leaves upon the surface is of the very finest quality. Every one has seen these worm castings heaped about the mouth of their holes.

Thus the manures added to the soil by man and the constituents of the soil, themselves, are thoroughly mingled by this indefatigable cultivator, and these castings in time accumulate on the surface, so that instances have been known where several inches of vegetable mold have been added by this means to the surface of a field. In this manner the earth worm proves himself to be one of the farmer's best friends and assistants.

Now let us see whether he, like some of the feathered tribe, has some bad qualities which offset his usefulness. He certainly does not destroy living vegetation, either roots, stems, or leaves; for even those who deny that he is a dirt eater do not charge him with eating living plants. They merely as sert that he cats dead and decaying vegetation. A corres pondent in our issue of Feb. 9th, gave a well written description of what he had seen him do; eating decayed leaves, and minutely described his process of feeding. The worst that can be said of him is that he defaces our nicely kept walks by his nocturnal deposits of exuviæ.

What does the earth worm eat? This is a disputed question, but we incline to the opinion expressed by Samuelson and Hicks in their treatise on "The Earth Worm and the Common Housefly;" Jean Mace, in his "History of a Mouthful of Bread ;" Appleton's Eyclopedia, art. Earth Worms and Annelids; Chambers Educational Course, art. Zoology, and Prof. Seeley in No. 2 current volume SCIENTIFIC AMERICAN, that the earth worm does eat dirt, as much as the Ottomacs. those South American Indians described in "Odd People" by Capt. Mayne Reid. Most boy anglers will also agree with these authorities that the earth worm is a dirt eater, with the exception, perhaps, of the boy who while fishing was asked by an acquaintance passing what he had in his mouth, and replied : "Wums fur bait."

A few other peculiarities of this animal and we will release him and our readers. The swelled protuberances enveloping the body of worms at some seasons, must have been noticed by all who have seen them. These appear like the results of disease or accident, but are simply the envelopes of the ova for the reproduction of the animal. The head of the worm is destitute of eves and ears. It is furnished with a mouth alone, which may be easily perceived by the aid of a small lens or microscope. Take a worm on your hand and let him crawl across the palm and you will feel a rough sensation on your skin. Or attempt to pull a worm out of a hole in the earth and very likely you will break his body in two. Why? Simply because the worm has legs, or at least, substitutes for them. These substitutes are hair hooks, easily seen through a common magnifying glass and they are retractile at the will of the worm. This will explain the tenacity with which he adheres to the walls of his home when force is used to pull him out.

time there are probably 8,000. The art of dentistry has now become one of our necessities, and its practitioners are a well recognized and honored profession.

Books and periodicals devoted to dentistry, of a high order of literary and scientific merit. are constantly being published. To be qualified for the successful practice of dentistry nearly as much study is required as for divinity or medicine. Several colleges for the education of dentists have been instituted and are in successful operation. There is little doubt that in a few years a high standard of education will be so generally appreciated, that the diploma of a dental college will become a necessary passport for admission to a respectable place in the profession. And it may even be hoped that the dental profession may rank evenly with other learned professions.

Our constant respect for the dental art was greatly stimulated by attending the first commencement of the New York College of Dentistry, which took place at Steinway Hall on the 6th inst. The venerable Dr. Eleazar Parmly presided, and Mayor Hoffman, Dr. Frank H. Hamilton, and Dr. Allport took prominent parts in the exercises. Those who witnessed the dignified proceedings of the occasion cannot doubt that this college is one of the most worthy and successful of our educational institutions.

### GLEANINGS FROM THE POLYTECHNIC ASSOCIATION.

The regular meeting of this branch of the American In stitute, was held on Thursday evening, February 27th, Prof. Tillman presiding.

#### NOVELTIES.

After the reading of the usual scientific summary by the President and an opportunity being given for bringing forward new inventions for the inspection of the Club, Dr. Fitch presented a sample of white lead prepared directly from litharge by dissolving it in nitric acid, precipitating by sulphuric acid, and boiling in oxalic acid, the whole process being completed within two hours. A hand shoe-pegging machine of ingenious construction was exhibited and operated to the satisfaction of the members. The inventor claims that by its use he can peg a pair of boots per minute, the work consisting of cutting the pegsfrom long strips of birch wood, punching the holes and driving ,a double row of pegs. The machine is designed to enable small manufacturers to successfully compete with the large establishments. Mr. Maynard showed a piece of copper tubing, the ends of which were quite intricately entwined, the flexures showing no crack or edge. The hollow ingot from which this tube was formed, he stated, had been rolled until it had acquired a laminated structure and great flexibility.

#### THE HYDROGRAPHIC BASINS OF THE UNITED STATES.

Dr. Stephens read a long and able article on this subject, describing first the geological formation of this continent, and entering at some length into statements respecting the agricultural and mineral wealth of each of the resulting hydrographic basins, showing the capacity of each for supporting an immense population, and closed by drawing a glowing picture as to the future history of this nation.

At the conclusion of Dr. Stephen's paper, Prof. Van der 1803. Weyde was introduced and explained the construction of a new

#### SPECTROSCOPE.

It is more especially to the labors of the physicists Kirchhoff and Bunsen that we are indebted for the discovery of the spectral analysis. They ascertained that the salts of the same metal, when introduced even in the minutest quantity in a flame always produce lines in the spectrum identical in color, position, and number. In toxicology it is no longer necessary to test successively for all the known poisons, but by the lines in the spectrum, given by burning a small quan tity of the suspected compound, the presence or absence is instantly seen.

The spectroscope exhibited by the Professor has some marked advantages over the ordinary instrument, which, in the form usually employed, consists of three telescopes mount ed on a common foot whose axes converge towards a prism of flint glass. The new instrument, is a simple teleoscopic tube having within, two triangular, and two rectangular prisms so that the tube being directed toward the flame, the light enters through a narrow crevice, and is twice reflected and twice refracted before reaching the eye. In this improved form the spectroscope can be used in connection with the magic lantern and the spectra from various flames may thereby be shown to a large audience.

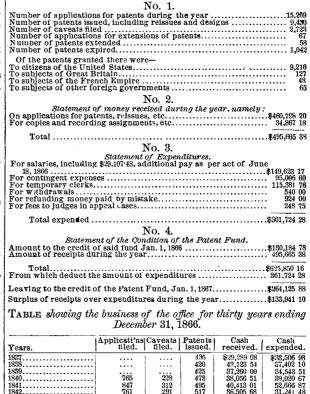
In 1840 the number had increased to 1,000. At the present Farmer's Friend entered by C. N. Culver, Bowling Green, Ohio. Of the sixteen, forks exhibited, eleven were of the harpoon pattern: of the remainder, two were grappling and three were claw forks. The several trials were witnessed by a large assemblage of practical farmers and general satisfaction was expressed at the admirable manner in which nearly every machine did the work assigned. The decision of the committee appointed by the American Institute, has not yet been made public.

#### REPORT OF THE COMMISSIONER OF PATENTS.

### UNITED STATES PATENT OFFICE, January 30, 1867.

 ${\tt Sim}:-{\tt I}$  have the honor to submit the following report of the business of this office during the year 1866 :--

The receipts and expenditures of the office for the year, and the condition of the Patent Fund at its close, are shown by the following statements :-



1859	• • • •		420	37,260 00	34,543 51
1840	765	228	478	38,056 51	39,020 67
1841	847	312	495	40,413 01	52,666 87
1842	761	291	517	36,505 68	31,241 48
1843	819	315	531	35,315 81	30,766 96
1844	1,045	380	502	42,509 26	36,344 73
1845	1,246	452	502	51,076 14	39,395 65
1846	1,272	448	619	50,264 16	46,158 71
1847	1,531	553	572	68,111 19	41,878 35
1848	1,628	607	660	67,576 69	58,905 84
1849	1,955	595	1,070	80,752 78	77,716 44
1856	2,193	602	995	86,927 05	80,100 95
1851	2,258	760	869	95,738 61	86,916 93
1852	2,639	996	1,020	112,056 34	95,916 91
1853	2,673	901	958	121,527 45	132,869 83
1854	3.324	868	1.902	163,789 84	167,146 82
1855	4,435	906	2,024	216,459 35	179,540 33
1856	4,960	1,024	1,502	192,588 02	199,931 02
1857	4,771	1,010	2,910	196,132 01	211,582 09
1858	5.864	943	3,710	203,716 16	193,193 74
1859	6,225	1,097	4,538	245,942 15	210,278 41
1860	7,653	1,084	4,819	256,352 59	252,820 80
1861	4,643	700	3,340	137,351 44	221,491 91
1862	5,038	824	3,521	215,754 99	182,810 39
1863	6,014	787	4,170	195,593 29	189,414 14
1864	6,972	1,063	5,020	240,919 98	229,868 00
1865	10,664	1,063	6,616	348,791 84	274,199 34
1866	15,269	2,723	9,450	495,665 38	361,724 28

The foregoing shows that the number of applications for patents received in 1866 exceeded that of 1865, by nearly fifty per cent, and that of 1864 by more than one hundred per cent; and the number of caveats filed exceeded that of 1865, by nearly two hundred per cent. The number of patents issued exceeded that of 1865 by nearly fifty per cent, while that of 1865 exceeded any

previous year by more than thirty per cent. The receipts into the patent fund exceeded that of 1865 by more than fortytwo percent, while the expenditures were increased less than thirty-three per cent, and 1865 exceeded that of any previous year in receipts by more than thirty-six per cent.

If the business of the Office continues to increase as now, and as it has for everal months last past, it is not unreasonable to suppose that the number of applications during the present year will amount to nearly, if not quite twenty thousand. This very great increase of the business of the Office ren ders it absolutely necessary, that the clerical and examining force be correspondingly augmented, and this cannot be done without providing more room than we now have, as every room we have is filled far beyond its utmost reasonable capacity. In some of the rooms the clerks are so crowded that they cannot comfortably do their work, and of necessity they very often and very greatly interrupt each other, which seriously retards the business of the Office, and which cannot be remedied in any other way than by furishing us with additional rooms.

The Examiners have suffered great inconvenience and the public interests great detriment, from the necessity that has existed for several years past of conducting the examination of several classes of subjects in the same room, for instance, steam engines and all cognate subjects under one principal Examiner with his several assistants; and Hydraulics, Pneumatics and Wearing Apparel, under another with his several assistants, are all crowded into one room. The inconvenience named arises, to a great extent, from the limitation as to space; but in a far greater degree from the diverse character of the inventions under examination, the exposure to the many

If this brief account of some of the peculiarities of this reptile are of interest and prompt a wish for more, we refer our juvenile readers to Messrs Samuelson and Hicks book or the interesting volume of Mons. Mace, before alluded to, and also to a close observation of the habits of the Lumbricus Terrestris.

#### The Dental Profession.

The dental art is one of the beneficent products of the ninein its infancy. In 1820, throughout all this country only about one hundred dentists could be found, and these with a

#### Trial of Horse Hay Forks.

A series of interesting competitive trials to determine the merits of the various horse forks now in market, took place on Monday and Tuesday the 5th and 6th inst. at Rye village in Westchester county, on the premises of Mr. Josiah Macy. The trials were conducted under the auspices of the American Institute, and sixteen forks were entered for competition. A tabulated statement of the general results is given below :----

Ì	Where manufactured. Lbs. removed.	Time
	Blodgett's cats-claw fork	9:30
	Davidson's hav knife and torkTroy, Pa	9:45
	Sprout's hay fork and knifeMuncy, Pa	5:50
	Chapman's grappling fork	12:00
	Revnolds' Union fork	21:00
	Excelsior Palmer fork	8:05
	Rodgers' harpoon forkPittsburg, Pa, 1,382	8:30

A fork manufactured by the Ames' plow company of this city, failed to operate satisfactorily and was removed from the field: a similar fate befel the forks entered by J. S. Brown of Washington, by M. E. Plumm of Munson, Ct., and by L. L. teenth century. There are men now living who cared for it Johnson of Chatham, N. J. Our data are defective respecting the work performed by the Halsted fork made in this city, the Case harpoon fork, entered by E. Sharkley of Lewisburg, Pa; few yet conspicuous exceptions were illiterate and awkward. | Walker's harpoon fork, Buckman's grappling fork, and the sulted by inventors and those engaged in their interests, by whose money

applicants of inventions that should be kept private; the discussion in the hearing of both the principal Examiners, their several assistants, and of the various attorneys and applicants, of matters which should be known only to the parties in interest, often, doubtless, to the prejudice of justice, ways to the embarrassment of the business of those not engaged in the paricular case in controversy.

The draftsmen who prepare the small drawings from which the engravings for the illustrations to accompany the Patent Office reports are made, are greatly in need of more room. Six are now employed, and they are at present located in one of the model saloons, between the model cases, with merely a temporary curtain suspended across from one case to another to shut them out from the view of the many visitors who are daily traversing the saloons. They are thus located because there is no other place to put them, and this difficulty must very soon be increased, as it is absolutely necessary to double the number of the draftsman in order to keep up with the increasing business of the Office.

In the room in which the drawings of inventions are kept, there are about 100,000 sheets of said drawings in a space originally designed for the reception of about 25,000, and the consequent damage resulting to these drawings from the crowded condition in which they are kept in this room, is a matter of very serious consideration.

Should the business of this Office continue to increase, (and it doubtless will do so), it will soon be entirely impossible to take proper care of the drawings unless more room be furnished for that purpose

The library of this Office has vastly grown in importance within the last few years. It is not only needed and used as an absolute necessity by the Examiners in the performance of their duties, but it is now so much conthe Office has been built up, and who exclusively sustain it, that the want of room and books is now signally felt. It is not an uncommon thing for persons to come from distant parts of the United States to consult books which can only be found here. A careful examination of the catalogues of other libraries shows that the Patent Office collection is now one of the best technical libraries in the world, if not the very best. The high price of gold and the limited means of the Office during the war prevented the purchase of many volumes which are much needed. Gold has very much depreciated and the means of the Office are now ample, and there are needed many volumes of necessary works to complete series heretofore kept up, which must soon be puachased or be hereafter bought at a much greater cost, if they ean be procured on any terms, and there is really no room for any additional volumes, if such were now on hand. The works consulted in this library are very many of them of large size and require corresponding space for their examination. It often happens that every table in the room now occupied by the library is more than covered with volumes for examination and this too in places which should not be open to the public at large.

too in places which should not be open to the public at large. The want of room for the mere deposit of books is so great that many of them are, of necessity, stowed in the halls, in other rooms, and even piled on the floors. This is an every-day inconvenience; add to this the want of room for consulting the volumes as above mentioned, and there will be found a very valuable public institution which is deprived of much of its real means of exceptions for means of the want of real means

of usefulness for want of proper space for the use of its advantages. Deeming it to be my duty to call the attention of Congress to the matter of the indispensable necessity that exists for much more room in order to properly carry on the now great and rapidls-increasing business of this Office, I have, as briefly as I could, made the foregoing representations, in the conildent hope that your honorable body will, at no very distant day, take measures to afford the relief which is so much needed.

All of which is most respectfully submitted. (Signed)

T. C. THEAKER. Commissioner of Patents.

#### Important Astronomical Discovery.

M. Schiaparelli, Director of the Brera Observatory at Milan, has announced the elliptic elements of the orbit of the meteoric shower of last November, in a comparative view with those of the orbits of two late comets—that of 1862 and the first of 1866—pointing out the important coincidence of all their details, to a fraction of a degree in most cases. Thus, the revolution of the comet of 1866 is calculated as 33.18 years, corresponding closely to that of the swarm of shooting stars. Comparing with the great comet of 1862, Schiaparelli gives for the orbits of the shower and the comet respectively the following elements, the co-incidence of which will be found very striking:—longitude of perihelion, 343° 28' and  $344^{\circ}$  41': longitude of ascending node, 138° 16' and 137° 27': inclination of orbit, 64° 3' and 66° 25': perihelion distance, 0°9643 and 0°9626 : perihelion passage, August 10°75 and 22°9.

Le Verrier ("true to his antecedents," says the Paris correspondent of the *Chemical News*) has done M. Schiaparelli's discovery the honor of adopting it as his own, and reproduced it with some elucidation in a lecture at the Academy of Sciences January 21st. He also addressed a public letter on the subject to Sir John Herschel, which with the reply was published in the *Moniteur*, and all without the least allusion to Schiaparelli, who had published his comparative calculation in the observatory bulletin for Dec. 31st, and a complete mathematical theory of the phenomena in *Les Mondes* of January 25th.

M. Le Verrier is quoted to the effect that the tricennial shower is a swarm of asteroids coming toward us from the depths of space, at regular intervals, and returning toward the superior planets. A body coming from a distance, with great velocity at the moment when it attains the minimum distance of the earth from the sun, could not be fixed in an orbit of one or two years by the feeble action of the inferior planets. This truth finds a physical proof in the fact that the shower of falling stars which repasses the earth every thirty three years is not deranged in the configuration of its orbit, but returns at regular intervals. M. LeVerrier also assumes that the mass of shooting stars could not have been introduced and thrown into its actual orbit but by some energetic disturbance; and remarking that its orbit crosses that of Uranus, concludes that all the phenomena may be explained by the collision of a globular cluster with Uranus at about the year 126 of our era. The latter suggestion meets with doubt, and it is remarked as to the period, that passages quoted by M. Schiaparelli in his article, from the ancient In dian poems, seem to show that the November meteoric shower had been observed long before A. D. 126.

#### New French Telegraphic Machines,

One of the latest inventions in use, that of M. Neel, consists of a dial on an axis, lettered with the proper alphabet in a circle, moved by clockwork, and stopped at will by means of the electric current. The dial being covered by a screen with a single perforation, each letter is brought to the aperture as it is wanted, and read off at the receiving station. This instrument is so simple and requires so little practice, that it has been adopted in France for railway and postal purposes. A simple form of battery said to be very effective and econom ical is in use on French telegraphs. It consists of a rod of zinc forming one pole, in a porous vessel which is enclosed by a carbon cylinder covered with crushed carbon and peroxide of manganese, constituting the other pole. Only one liquida solution of chlorhydrate of ammonia in water-is used The carbon and manganese last a long time and are cheaply renewed. A curious device designed to utilize the whole velocity of the electric current, has been invented by MM. J. Vavin and G. Fribourg. As we gather it from an obscure description in a Paris letter, the system is about the following. The main wire is ramified at each end into eleven short isolat ed small wires. The elemental parts, eleven in number, of all the letters, are cut out from plate metal and ingeniously arranged (each in connection with one of the small wires) in a group in which any letter may be seen by suppressing the parts foreign to it. The prepared or conductive paper for sending dispatches is stamped with rows of this composite figure, and the letters of the despatch are formed by tracing the proper elements in each successive figure with insulating ink The machinery at each end of the line (we infer) brings each of the eleven wires into and out of circuit in rapid succession and invariable order, conveying from each part of the traced

character on paper at the sending station to the correspondent type in the group at the receiving station, a magnetic action or interruption, as such part is traced or untraced with the insulating ink, and thus automatically printing one letter at each revolution of the series. Another French machine invented by M. Alphonse Joly, "special agent of the administration of telegraphs," prints the despatch at both ends of the line at once, thus verifying, includes among its characters the figures and points, and transmits 120 to 180 letters per minute.

### Editorial Summary.

THE number of vessels reported lost during the year 1866, was 554, valued at \$13,975,000.

THERE were 2,407,000 of the new five cents coined at the Philadelphia mint in December last.

THE New World still leads the Old in telegraphy. America now has 90,000 miles of telegraph lines; Europe 60,000; India 3,000.

FLATTERY is the oil of the machinery of society. All are susceptible to it; and he that thinks he is not, flatters himself in the outset.

A QUICK PROCESS for getting drying linseed oil is given by Dr. Dullo: boil the raw oil for two hours with binoxide of manganese and hydrochloric acid.

SPAIN AND BRAZIL have abundance of coal, but import the article at heavy cost from England, for want of enterprise to work their own mines. It is believed that a coal field fringes the coast of Brazil from the river Platte to Cape St. Roque.

PUDDLING is performed in a number of English iron works, by an automatic machine driven by steam, closely imitating the movements of the puddling tool as worked by hand, and giving, as claimed, an economy of nearly half in the consumption of coal.

METEORITES—assuming them to be planetary specimens show by their analysis that peridot, which is found in some of our lowest rocks, is, as Daubree, the investigator of this subject, describes it, the universal scoria, and that oxygen is also a universal element.

LIGHT SUBMARINE CABLES.—An English inventor proposes to give to telegraphic cables a buoyancy which will prevent their parting from strain in paying out, and facilitate raising them, by means of a coating of ground cork mixed with india rubber.

PHOTOGRAPHIC.—The Paris Gas Company has decided to manufacture alkaline sulpho-cyanides and especially the sulpho-cyanide of sodium, on a large scale, at the request of the Photographic Society. The price will be three francs the kilogramme, and sixty tuns can be produced yearly.

A MALLEABLE CAST IRON of great strength, toughness and hardness, is reported to be produced by a secret process by Mc-Haffie, Forsyth & Miller, of Glasgow. It has been used under important contracts for propeller screws, mast tops, hawse pipes, etc., etc. The teeth of pinions cast by this process have been hammered down to the solid boss without cracking.

A HINT FOR THE PATENT OFFICE.—A correspondent complains of the difficulty of finding different models or even classes of models in the Patent Office, and suggests the improvement of having the localities of the several classes marked by conspicuous signs, and the subject, date and grantee of each patent stated in a neat and plain inscription over the model.

PUTTING OUT A FIRE.—During the process of extinguishing the fire in the colliery of Clackmannan, near Stirling, England, in 1851, about 8,000,000 eubic feet of carbonic acid gas were required to fill the mine, and a continuous stream of impure carbonic acid was kept up night and day for about three weeks. The mine extended over a surface of twenty-six acres, and had been thirty years on fire.

THE SILK COLLODION newly invented, has long been obtained, or something like it, by the Chinese, from the contents of the silk worm which has been prevented from spinning. The matter is found in a thickened mass or gum, and is made into a transparent varnish. It is also spun (as the gum is said to have been spun lately by a Frenchman in a still earlier stage of its formation in the mulberry tree) and forms a very strong thread, used for fishing lines and snells.

China and Japan, wedded to the ways of a younger and cruder age, as if the man should look back to boyhood for his model, and glory still to think, to speak, to act as a child.

SOUND AND COLOR VIERATIONS.—It is calculated that the deepest note which the human ear perceives as a continuous sound, is produced by 16 vibrations in a second: the acutest by 48,000. The extremes of color are red and violet; the former given by 458 billions of vibrations per second, and the latter by 727 billions. The relative velocities of light and sound, and the relative refinement of the media through which their effects are conveyed, are illustrated by this coin parison.

MOUNTAIN ATTRACTION.—The pendulum experiments connected with the great trigonometrical survey in India, have shown that, contrary to previous theory, gravitation is less powerful as we approach the Himalaya mountains; corroborating the Astronomer Royal's opinion that the strata below the mountains are less dense than those beneath the depressed portions of the surface. Nothing could be more probable, than that the upheaved portions of the crust should be the weakest.

THE PONTOON RAILROAD BRIDGE over the Rhine, or that part which rests on pontoons, is 768 feet long. The connecting ends of the shore approaches are adjusted to the rise and fall of the pontoons by a screw gear. The pontoons are coupled in sets of two or three, and each set can be readily removed for the passage of vessels and replaced. They are  $65\frac{1}{2}$  feet long, and sustain a roadway of about 40 feet in width, the central portion occupied by the rails, and the space on each side devoted to ordinary traffic. It has been in use about twenty months. The sinking of each pontoon under the locomotive is said to be only one-third of an inch.

ELECTRICITY AND ALTITUDE —M. Matteucci has found that if the surface of the earth at different altitudes be connected by a conductor, a constant current of electricity will flow from the lower to the higher point; the intensity of the current increasing with the difference of the altitudes. Thus, between Florence and Turin, the deflection of the galvanometer from the current passing through it was from 15 to 20 degrees; between Pontedera and Volterra, from 20 to 25; and between Aoste and Courmayeur, from 40 to 50. Atmospheric changes, however, modify of course the effects, as do also diversities of latitude and geological formation. The aurora borealis and the variations of terrestrial magnetism are supposed to have an intimate relation with this distribution of electrical conditions.

A MONSTER SAW.—At No. 2 Jacob street, this city, we saw, a few days ago, a circular saw intended for the Paris Exhibition, which is said to be the largest ever manufactured. It is 88 inches, or eight feet four inches, in diameter, of one solid plate, from the works of Messrs. W. Jessop & Sons, England, and weighed, before finishing, 590 pounds. The saw is one of Emerson's patent, having movable teeth which are secured in the plate by V-shaped grooves with corresponding tenons and one rivet to each tooth. The thickness of the finished saw at the center is No. 2, Stubbs' wire gage, and at the edge, No. 5. The saw was made by the American Saw Company at their works at Trenton, N. J. It will be a prominent feature of American industry at the Paris Exposition.

A VALUABLE FIRE ESCAPE has been in troduced in England in a form convenient for travelers, and as safe and easy to use as a flight of stairs. Within a thin metallic case only  $7\frac{1}{2}$ inches in diameter, are coiled on a pulley thirty feet of light, strong and flexible steel-wire rope or tape, passing out between rollers adjusted by a hand screw to any desired pressure, and terminating in a hook for fastening to a window seat. A chair for the body, formed of leather straps, is attached to the case, and the hook being secured to the window seat, the person seated in the chair may regulate or arrest at pleasure his own descent, by means of the screw. By using fine steel wire, woven into a tape, sixty feet might be coiled in a smaller case than that above described, making a perfect fire escape portable in every one's carpet bag.

DOMESTIC ECONOMISTS may try the suggestion of covering the bottom of a fire grate with a plate of boiler iron or the like. Dr. Samuel Warren (author of "Ten Thousand a Year." and now recorder of Hull) asserts from experience that by this means one third of the coal may be saved with an increase of warmth. The iron plate evidently acts as a reservoir and radiator of the heat in the downward direction where it is most useful, and strengthens the combustion above it. The layer of ashes which usually receives the downward heat, absorbs it with avidity and scarcely radiates it perceptibly : as is proved by the fact that a grate is quickly burned out by an accumulation of ashes under and in contact with it, which without contact would be quite harmless. The capacity of ashes for "keeping" fire (i.e. heat) also proves that it should never be avoidably left in a position to absorb the heat, where active radiation is wanted. A fire clogged with ashes gives out, for this reason, palpably less warming effect than a clean fire, for the same amount of fuel. If the plated grate above suggested be not kept clear of ashes, the heat in the ashes will be largely withdrawn into the plate by contact, and thus utilized; but the plate or grate, whichever is uppermost, will be rapidly burnt out. The best economy of both heat and apparatus, is to keep the plated grate clear, and probably a further saving would be effected by allowing the hot ashes to be distributed upon a lower plate freely exposed to the atmosphere of the room and frequently cleared:

IMPROVEMENT IN WATCHES.—An English manufacturer has invented an arrangement of watch movements by which the full-sized balance wheel of the English whole-plate watch is carried in the thin flat case so much preferred for convenience, but hitherto excluding the perfection of structure and durability. A Mr. Barlow has patented a simple contrivance by which the only figures of the dial that appear are those of the current hour and minute. A perforated screen is made to revolve instead of hands over the dial.

PATENTS AND PROSPERITY.—The Scientific Review (London), commenting on the remarkable exhibit of our Patent Office, makes a suggestion to the effect that the relative commercial prosperity of different countries seems to bear an intimate relation to the encouragement and activity of invention, as indicated by the spirit of their patent laws and the number of patents granted. Witness England, France and America, progressive in laws and arts, in contrast with Switzerland;

#### Improved Lever Farm Gate.

184

The gate seen in two positions in the engravings is one which when closed forms a portion of the fence as rigid and secure as the fixed fence itself. When opened it is entirely out of the way, so that the space occupied by the gate is left free. It is a pivot gate, the horizontal and upright bars being so pivoted at their intersection that by the action of a lever the gate may be folded together and dropped into a channel prepared for it.

A properly braced frame, A, supports two levers, B, one on

two upright bars pivoted at the lower ends with the gate post. Connected with these upright bars and turning on suitable pivots with them, is a horizontal box, C, weighted with stone to counterbalance the gate. Opposite the gate frame is an upright to hold the gate in position when closed. A horizontal bar on the main frame, acting as a latch, is operated by the levers to unfasten the gate, and when the gate is closed falls by its own weight into position and holds the gate securely. There are no posts or parts below the surface of the ground to be rotted off; no pit to give space for the action of weights, and to be filled up with ice in winter. All its parts are above ground, the gate when closed occupying a space no deeper than sufficient to hold the horizontal bars of the gate when they are folded together. The driver of a vehicle, or the equestrian, may, without alighting or relinquishing the reins or bridle, open and close the gate by the pendent rod at the end of the levers. If the channel should become filled with snow or ice, the gate can be easily removed by withdrawing a pin near the bottom and the channel be left clear to be cleaned. The attachments for working the gate appear to be of the simplest construction, not liable to become disarranged, and built for durability.

This gate was patented Jan. 29, 1867,


through the Scientific American Patent Agency, by George | thing, and especially every moment of time, is economized and | the large breweries. The superiority of British beer is due in appropriated with rigorous system. McKnight, of Hebron, N. Y., whom address for further information.

#### MANUFACTURE OF FOREIGN BEER.

English men, women, and children, commencing with the new-born babe who imbibes it in its mother's milk, drink on an average a barrel of beer each per annum, during life. They did so a hundred and fifty years ago when there were but six millions of them, and they do it now when they are twenty millions. Consequently the brewers of England have the task of producing annually among them 20,000,000 barrels

It is therefore no wonder, or rather only the same wonder over again, that each of the twelve great breweries in London, among which it is difficult to say which is the greatest, occupies many acres of ground, employs men by hundreds and horses by hundreds, and stores its current product by the hundred thousand barrels. But at Burton-on-Trent, a large section of which is devoted to brewing, and presents to a bird's eye view the appearance of one vast brewery, space and facilities for the manufacture are more abundant than in London. The premises of one brewing firm (Bass, Ratcliffe, Grattan & Co.), cover 48 acres, eight of which are sometimes covered with beer three casks deep, worth some two and a half millions of dollars, waiting to be distributed to their customers and agencies. Their sales amount in one season to six and a quarter millions of dollars (\$6,125,015); their malt tax to Government, \$885,-731; their workmen, 1,555, and clerks,

ing vats contain 5,000 barrels each. Their stables contain 120

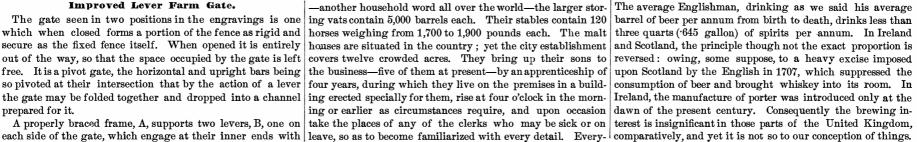


#### MCKNIGHT'S LEVER FARM GATE.

A peculiarity of the London beer business is that the brewers to a large extent own or control the alehouses, and the retailers are their tenants, dealing only in the article manufactured by them or in non-competing articles. A large sign displays the brand-" Barclay, Perkins & Co.'s Entire," for example. The price per barrel is about \$7 33 for ordinary porter, and for ale \$7 78. The retail price is  $1\frac{1}{2}d$ . (say  $2\frac{2}{4}$  cents) per glass, a full half pint, or 4d.  $(7\frac{4}{10} \text{ cents})$  per quart.

The taxes are laid on the malt, except a trifling license of beer for home consumption, beside the immense export. the duty on hops. The excise duty on malt is 2s. 8<sup>1</sup>/<sub>2</sub>d. per called ferro-metallic squares.

Fig. 2

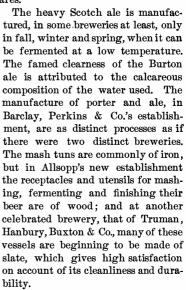


For instance, the celebrated porter brewery of Guinness, Son & Co., Dublin, which has given a leading brand to the cosmopolitan market, is reckoned by the proprietors to rank about the fourth in extent of production in Great Britain. The wealth as well as the liberality of the concern may be inferred from the fact that its senior gave at one time \$726,000 for the renovation and enlargement of the Protestant Episcopal Cathedral in Dublin. The still larger gift of his son, Rev. Henry Grattan Guinness, who gave himself as a gratuitous evangelist throughout the Englishspeaking world, is fresh in the memory of every one in this country.

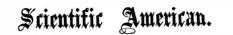
In Scotland, the brewers are famed for a superior quality of ale, of great gravity and strength. "Scotch Ale" is a department of the trade in both hemispheres. The Scotch brewers are also successfully meeting the increasing demand for a lighter ale, competing in their own market and to some extent even in the English, with the famous breweries of Burton-on-Trent. Yet the whole production of malt liquor in Scotland and Ireland together is but one tenth of that of the United Kingdom. That of London is about one sixth of the whole.

In regard to peculiarities of manufacture, a few items may be added. The prejudice against American hops is rapidly disappearing : a portion of them are now used in nearly all

great part to the extreme care taken by the brewers in the selection of their barley and the manufacture of malt. They pass it through screens and fans, separating the lighter grains as food for cattle and using only the best grain for malt. Ample time is given the barley on the floors, to germinate, and the drying is very careful and perfect. It passes over a screen when thrown from the kilns, and the separation of the rootlets is thus more thoroughly effected while warm and crisp than afterward. Immediately after this, it is placed in bins and covered four inches deep with the rootlets to protect duty of three pence a barrel on beer, substituted in 1862 for it from moisture. The malt floors are tiled with what are



The above data are mainly derived from the report of the Commission of the American Brewers, sent over in 1865 to obtain accurate information of the excise laws of Europe rela-



## [MARCH 23, 1867.

163. They reap (indirectly) 30,000

acres of land yearly of its crop of barley, yielding 1,280,000 | bushel yielding half an English barrel (about 22 American gal- | tive to malt liquors, to be presented to the United States bushels of malt. They consume 130 tuns of coal per day, and

8,000,000 cubic feet of gas per annum. And their business is extending at the rate of 200,000 bushels of malt per annum.

The operations of another firm at this place (Samuel Allsopp & Sons) are scarcely less extensive. Both the names mentioned will be recognized as leading and celebrated brands the world over. The brewery of Allsopp & Sons is said to be probably the most perfect and complete establishment ever erected. Their premises cover fifty-two acres. Their counting house is a hundred and twenty feet square, subdivided by glass partitions, and handsomely furnished, with every department thoroughly systemized, including even a post office, and a department of chemists, whose duty it is to subject the beer to known tests at every stage of manufacture in order to secure its ultimate perfection. Duplicates of every utensil employed in the manufacture are kept on hand, so that no time may be lost by accidents. Every one of their 400,000 casks (which they make for themselves) has its number and its account kept, so that its present whereabouts and past history can be told in a moment.

In the establishment of Barclay, Perkins & Co., in London.

lons) of beer, making the whole duty equivalent to 94 cents on an American barrel; which rate it has not exceeded for the last 44 years, except in 1854 and 1855. Nearly one-tenth the expenditure of the British Government is paid by beer; but a much larger proportion is borne by (British) spirits. Together, the liquors pay nearly one-fourth the whole cost of the general government.

It is a noticeable fact in the experience of British taxation, that while no increase that has ever been made in the rate of taxation on spirits has, in the long run if at all, reduced the at some points to diminish the demand very seriously. This result illustrates very strongly a fact by which it is undoubtedly explained: *i. e.*, that no such unconquerable passion is excited for beer as for ardent spirits, and hence the former will sacrifice is too great for the devotee of ardent spirits to make to his idol. Congress should bear these plain facts in mind, and keep a tax on ardent spirits simply as high as it can be made practicable to collect.

stances keeps a barrel of malt liquor on draft in his cellar. the barley harvest. The King's Brewery, at Munich, under

Internal Revenue Commission.

GERMAN BEER.—Beer, as we have seen, is a great thing in Britain, but in the Saxon mother country (or as we Americans should call it, grandfather land), it is a sort of all-in-all. Its consumption is largely increasing in all the German and kindred countries, notwithstanding the competition of the cheap indigenous wines. In Bavaria, famous for beer, the incredible statement is made by the Brewers' Commission that the consumption is a hundred-fold greater than it was twenty years ago. We are tempted to assume that they meant to consumption, the taxation of malt liquors has been sufficient | say a hundred per cent instead of a hundred fold. Up to 1811 the business of brewing was an aristocratic privilege, confined to the nobility and clergy-the latter being allowed to brew for their own use. In 1785 this monopoly had been relaxed so far as to allow the people to brew for their own use, but be dispensed with when it becomes too expensive, while no not to sell beer. Now, the government puts forth its power to protect and stimulate the manufacture, and provides the people with beer almost untaxed, and even at cost, with its ownroyal hands. A rise in beer is dangerous, like a rise in bread in Paris of old. A riot resulted in 1847 from an ad-It is said that almost every householder in good circum- vance of 1% cents per quart on account of a partial failure in

the control and management of the Government, furnishes to the people without profit a light beer at four cents per maas containing a little over a quart. So great and vital a public interest is the supply of cheap beer! The monks of St. Francis, in the same city, still have their brewery, in admirable order, and famed for the excellence of its beer. A workman's allowance of beer, at least in the breweries, is seven quarts per day. We can easily believe that there is no room for intoxication. The manufacture is superintended at certain points by government officers, not only for revenue purposes, but also to secure the standard quality. A brewer's claim upon a retailer for beer sold, has precedence of all others, at law. In Vienna, the consumption of beer is nearly  $2\frac{1}{2}$  barrels a year per head of the whole population. In a city of Saxony called Crimmitzschau, the success and prosperity of the beer brewing is regularly and publicly prayed for in the Lutheran churches.

The system of brewing in favor throughout most of the German states is that of Bavaria. One of the peculiarities gives the well-known general name lager (cellar) to the German beverage. It is cooled and kept in vast cellars, sometimes 40 feet deep, and filled in with ice. This is indispensable to the preservation of the "low-hopped" beer in favor with Germans. As much as 10,000 tuns of ice are thus used at once in a single establishment. The malting of the barley is also conducted in cellars, the floors of which are composed of fined to any particular locality, but manifests itself wheresmoothly-worn blocks of stone. The malt is dried on kilns of perforated iron plates, one above another; the germinating barley being permitted to wither somewhat before being placed on the kilns, and being let down from upper to lower kilns all through the series, as it proceeds in drying, which is accomplished in twenty-four hours. This rapid drying is preferred to the slower process used in other countries. The fermentation is downward, instead of upward as in England. In Austria, Prussia, Saxony, Wurtemberg, Baden, and other states, as well as Bavaria, a similar system of brewing is general, and the quality of the "lager" is considered excellent. It is lightly taxed and zealously encouraged by Government. The tax is generally little over 30 cents per American barrel.

#### Correspondence.

The Editors are not responsible for the opinions expressed by their correspondents

#### What Proof is there in Science that the Earth was once in a Molten or Fluid State?

MESSRS. EDITORS :- Our acquaintance with the present known laws of nature, compels us to believe that, instead of the earth having been once in a molten state, it was nothing more nor less than a fluid body of water, holding in solution at that time all the materials which were to form its future solids; and, that its internal heat was first generated by chemical and electrical action: also, that the same laws are still in operation, viz, new compounds are continually forming in the bowels of the earth, while old ones are being decomposed. These things we will endeavor to explain by the following facts and deductions, viz .:-

1. Granite, as a solid, contains in its composition, almost all the ingredients which form the other rocks. And it is not even probable that a complex mineral like granite, was the first solid rock which was formed on the earth. Because chemical experience proves conclusively, that simple compounds are always first in the order of nature, and then these simple combine with other simple compounds to form complex ones. Therefore, it is a question in science whether granite was the first species of rock formations, as we cannot tell whether the other rocks were subsequently formed from granite, or whether granite was formed by fusion from the various other rocks. One thing is certain, however, viz., that water, in connection with heat and pressure, has been, and still is, the principal cause of the formation of rocks; and of the same size bored in its bottom. This arrangement which is a positive proof that water must have existed before the rocks were formed.

2. The petrifactions of wood and other substances, the formation of coal, the deposits in steam boilers, etc., and the beautiful stalactite ornaments of nature found in caves, are evidences that water, even now, contains in solution the materials which produce such effects. Therefore, a correct knowledge of the various operations of water in nature, is the true key to her chemical laboratory.

3. The solution of rocks is fully established by chemical experiments. This discovery, long known to chemists, proves beyond a doubt, that quartz and flint were originally in a fluid state. And this is strong evidence of the original fluidity of the earth, and of the very slow process of the formation of its solid portions.

of the earth were formed. The electrotype process is likewise and armor plate, and is now being used for wagon and buggy a positive proof of the deposition of metals from fluids. Such tire, and also in the manufacture of machinery, the cost of the facts then, are strictly in accordance with the principles we adopt in relation to the original fluidity of the earth.

8. The human body is a fine specimen of the laws of internal heat in the bowels of the earth, as the blood, in order to preserve health and life, is kept up to a uniform standard of temperature in all climes. Here, then, is a beautiful law, which performs its functions in the temperate, the torrid, and frigid zones. And why may not the internal heat of the earth be governed by a similar one? Chemical action is going on continually in the earth, as well as in the human frame, and its identity is preserved in a similar manner.

9. It is a rule in chemistry that when liquids become solids, heat is given out, and when solids become liquids, that heat is absorbed.

10. When, therefore, the solids of the earth began to be formed by crystallization, a chemical and an electrical action commenced, and heat was produced. These laws are continually acting and reacting upon each other, even in the present day. And where the action is greatest, there will be earthquakes, volcanic eruptions, and a gradual rise of continents. And this internal chemical heat, when at its maximum, must have a greater or less influence on climate. It is not conever the necessary materials for its chemical action are found. The internal heat of the earth then, is a chemical effect.

JAMES QUARTERMAN. New York City, Feb. 14, 1867.

#### How to Clear Vessels of Water.

MESSRS. EDITORS :- As a public benefit, I wish to give your readers a description of two devices that are successfully used on the western rivers, for clearing the hulls of steamboats and other vessels of water, without manual labor in pump ing.

1st. If the vessel is a steamboat, lay a two-inch gas pipe with one end resting on her bottom planking, in the lowest part of the hull-which is usually right under the boilersand the other end projecting through the hull as close to the water line as will be safe.

Then lead from any part of the steam pipes or reservoirs, another pipe about half an inch in diameter, furnished with a stop cock, and insert its open, but slightly contracted end just into the end of the large pipe that rests on the floor. Whenever this end is below, or partially below water, by turning on steam through the small pipe the water will be ejected overboard with surprising rapidity, and the vessel can usually be kept clear by using steam only, when it would be otherwise wasted by blowing off. Of course the principle is the same as that of the Geffard Injector and the steam pump.

For a portable pump for clearing vessels along side, (as barges attached to steam tugs) the large pipe may be laid down, simply resting one end on the bottom and the other overboard, and the steam be injected through a rubber hose with a properly shaped nozzle.

The second device for clearing vessels of water can only be used in those of light draft, and when under way at a speed proportioned to the draft.

It consists in boring a hole through the bottom of the vessel to et the water run out. But in order to make the water run out instead of in, a tube made of sheet metal, and shaped some thing like a sugar scoop at one end, must be inserted in the hole, and project through the planking a few inches, with the open side of the scoop-shaped end turned aftwards, so that the vessel by its motion in the water produces a vacuum be hind the tube, and the water in the hull will rush in to fill it. In this way a vessel going six miles an hour with the water in the hull not more than two feet below the surface outside. can be emptied faster than if it were on dry land and a hole might also be permanently attached to any vessel, stopping up the hole with a plug whenever dry, or when not under way. It will most certainly work under the above conditions, and has been often tried on the Mississippi. I have known a steamboat to start out from her landing and take a circle around and back again, to clear her barges by this method, and prevent their sinking. C. B.

#### Testing of Steel During the Proces of Manfuactures,

the reduction of them to their original state, before the solids facture of the T-rail bar, locomotive tire, car axles. boiler plate. manufacture being about the same as bar iron. The harder kinds of ingots-those that contain the greatest amount of carbon-are selected for other purposes, such as plow plates, spring steel, hammer steel, and all the ordinary uses for smith work.

> The semi-steel rail bar, made by the pneumatic process, is perfectly homogeneous and free from the flaws and defects, so common in the iron T-rail which is manufactured from the cheapest and lowest grade of metal, and is always destitute of fiber in the fracture of the bar, and much more liable to break, in frosty weather than the steel rail. The semi-steel T-rail made by my pneumatic process possesses ductility and tensile strength five times greater than the iron T-rail in use. The steel rail contracts much less in cold weather than iron, owing to the perfect refinement and purity of the metal effected dur ing its conversion by the air-blast process, and is therefore less liable to break in frosty weather than the iron rail so much C. SHUNK. inferior in quality.

#### Looking Two Ways for Monday.

MESSRS. EDITORS :-- I have often heard of people looking two ways for Sunday, but never before I saw your article in your last number, of their looking two ways for Monday. Now, dear Messrs. Editors, unless you are quizzing your one hundred thousand readers, allow me to correct so grave an error as you have fallen into concerning the length of Monday. For wise reasons, that dates might not be confused, the day everywhere begins at 12 o'clock midnight, when people are or ought to be in bed and the business for the day closed. Allow me to illustrate. Suppose you telegraph your friend in London this Monday evening at 9 o'clock, and he receives the message in one hour, it will be 2 A. M. on Tuesday, allowing five hours difference of time (which it is nearly), and he may answer your note, which you will receive at 11 P. M. on Monday. If your friend was at the antipodes and had a line that would carry a message in about one minute he might ask you at 1 o'clock A. M. on Monday morning, "What's the news in New York to-day?" and you would have to answer, "Oh, no news to-day: I am just sitting down to my Sunday dinner at 1 P. M. Good by. All well.

Now, Messrs, Editors, allow me to ask a question. A vessel sails from New York in the morning, counting every day, and when the captain arrives in China he finds himself a day behind time. How is it when he comes back? Ahead or behind? Or if a man start from New York on Monday at 12 midnight and goes west around the world in 23 hours, he keeps ahead of Tuesday. If he goes east where does he meet Tuesday and how does he get back to Monday?

#### A. HOPKINS.

[Our correspondent needs to put on his thinking cap. The day is only twenty-four hours long at any given place (meridian of longitude): we have not suggested otherwise. East of the day line, the reckoning is all the time one day in advance of the west. Just as soon as you cross the day line, whether going east or west, you come into a new day. When you cross the day line going east you gain a day, and when you return you lose it. If you start at 12 P. M. Sunday, going west at the rate of "around the world in 23 hours," you immediately get back into Saturday. You will find Sunday when you reach the day line, and you will have no Tuesday until you get to the day line for the second time. If you start at 12 P. M. Sunday, going east at the same rate, you will not find any Tuesday until you reach the day line for the third time.-EDS.

#### Explosion of Boilers--A New and Simple Preventive.

MESSRS. EDITORS :- Noticing in one of your recent numbers an article on boiler explosions, and thinking the subject rather badly handled, I conclude to give, through your very valuable paper, a few hints of my own on that much misunderstood subject. I think, likewise, I have originated and adopted an efficient remedy for most of the difficulty. But of that anon. In an experience of about eighteen years, and with pretty close observation of causes and effects, I think I have demonstrated that boiler explosions result from two common, plain and simple causes, and if there is any mystery about the matter with me, it is that explosions are not many times more numerous. The first of these causes is simply the severe tests boilers are a subjected to daily and hourly in ordinary usage, MESSRS. EDITORS :- In the SCIENTIFIC AMERICAN of the 24th not intentionally, but from want of knowledge of causes and of Feb. you say that there is difficulty in ascertaining the effects. To explain: it is and always has been a common practice in feeding or supplying boilers to discharge the feed pipe into the under side of the after end of the boiler, or into a receiving drum, which discharges in the same place. This feed water though always intended to be comparatively hot is not always so: on the contrary, it is sometimes tolerably cold. Now all boilers under a pressure of steam are fully expanded, and as a matter of course, if supply or feed water is discharged comparatively cold, as it is usually, on the bottom shell of the boiler, it must produce a sudden contraction of the part so cooled, and if the iron is not very soft and tough the sheet will tear apart, sometimes in the middle, sometimes in thee lap between rivets. This I have known very many times to the extent of ten to fifteen inches. This you will see is a good start for an explosion, provided, of course, the boiler is carrying a fair working pressure of steam, and as is almost always the case, the iron in two thirds of the circumference of the shell is no better than that already broken. The second great cause is the carbonized, hardened, brittle condition of that portion of the shells of boilers exposed to a very intense heat, and this heat, as is usually the case, generated with coal more or less impregnated with suiphur. Under these circumstances boilers in use from six months to 7. The solubility of these metals and minerals then, is only got. The low or semi-steel is always selected for the manu- two years always become more or less carbonized or hardened

4. The earth, as a solid or liquid mass, could not exist in an incandescent state · because such an intense heat would de compose it. Such a theory is, therefore, contrary to the known laws of philosophy and chemistry.

5. If the theories of those who maintain the opinion that the earth was once a molten mass be true, then we should have evidence of such a fact in the earth's contraction by cooling, as it would diminish in size; by which means there would be a perceptible change in the time of its diurnal and annual motions. For its orbit must be contracted likewise, or it will have to make more diurnal revolutions to complete the circuit of the year in the same time. But such is not the case even to the sixtieth part of a minute, as demonstrated by the calculations of eclipses and transits.

6. Iron, steel, gold, silver, copper, brass, tin, lead, zinc, etc. are soluble in acids. The alkalies also perform the same office the "pot process" for fine-tool steel, test every ingot before to the minerals, and the materials which compose these acids and alkalies are found in the earth.

quality of the ingots made of the crude molten iron by pneumatic process, and suggest a mode to ascertain the different grades and quality of the ingots for the purposes intended before rolling or forging. But the mode you suggest is much too tedious and expensive for practical purposes. There is no difficulty in detecting the two grades-high and low-of the manufactured ingots by the pneumatic process under the Shunk patent, before the operation of rolling or forging is commenced. The quality of each ingot is readily detected by a small fracture or corner of the metal broken off for examination. The same mode is practiced to detect the different quality of the ingots made by the "pot process" for the manufacture of fine tool steel, and which is always necessary to be done before the ingots are forged into the kind of article desired. A skilled workman who has gained sufficient skill in the pneumatic process will, at the first glance of the eye, see the quality of the ingot by the fracture of the metal, whether it is high or low steel. Hussey, Wells & Co., of Pittsburg, who make one thousand ingots of fifty pounds each daily by forging, in the mode above suggested, and the whole operation does not require more than a minute of time to each inby cooling parts, as above described. It sometimes happens that iron in new boilers, or parts of them, is more or less hard and brittle, and of course in a measure liable to the same misfortune under the same circumstances as before described Now when we add to the other two causes, and in combination with them, the carrying by engineers of all the pressure allowed by law, and sometimes a good deal more, it is certainly not strange that explosions so frequently occur, for we have here all the causes in combination to produce that effect, and the wonder, as I before stated, is that explosions are not many times more frequent. I am satisfied, however, that very many explosions have occurred with only an ordinary working pressure, and mainly from the first two causes, namely sudden contraction of parts of the shell, and the hard and brittle condition of the iron.

I promised a remedy, and here it is. Some year and a half since I was repairing a boiler that had been blown up by the explosion of another alongside of it. We found the iron so hard and brittle that we could not punch or bend without breaking it. Finding it impossible to do anything with it in that state, and knowing I could not make it any worse, I suggested to Mr. Webb, my foreman, the idea of annealing it, which he did, and with the most signal success: nothing less than completely restoring the iron to a uniform soft and tough state, and I think better than it ever was before. Since that time I have annealed all the boilers I have used, with the same success. This annealing process is simple, cheap and safe, loosening not one seam or rivet, and consists merely of draining boiler dry when in the furnace, then firing up with dry wood until the boilers are barely red hot, then cooling as gradually as possible, and the thing is accomplished. In conclusion I will say that all new boilers, no matter how good the iron, should be annealed. It will in any case give to all the plates a uniform toughness and temper. I will say further, that with careful superheating of feed water before it can touch the shell of the boiler inside, and with the annealing process, which should be repeated every six months, boiler explosions will be things of the past. This sudden contraction of parts of boilers is caused sometimes by cold water, or cold blasts of air coming in contact with the outside shell, with more or less the same effect. Of course care should be taken to keep water well over the flues, to prevent them from heating and collapsing. And now, hoping you will speedily give this nut to your numerous readers-among whom are the savans of the age-to erack, as well as for those using boilers to profit more or less by, I am very respectfully yours,

Beardstown, Ill. C. S. EBAUGH.

#### Why Ice Is Slippery.

MESSRS. EDITORS :-- I do not agree with your answer to your correspondent A. D. C., Mass., in No. 7, present volume of the SCIENTIFIC AMERICAN. I believe that "why ice is slippery" can be explained scientifically, or at least is worth inquiring into. First, Is ice slippery at all? I believe that should be the question. Now my theory, right or wrong, is that ice is slippery only by coming in contact with certain things and not with others. For instance, ice is exceedingly so when in contact with iron or steel especially if polished, less so with wood, less so again with india-rubber, leather etc., and not at all with straw. Now why do these materials have a different action on ice? I think that we must look for an answer into the different properties of each of these things.

For instance, iron is a good conductor of heat, wood is not. and so on of all things, in various degrees. Therefore all which are good conductors will, in coming in contact with ice make it slippery, and others will not. Take the blade of a knife and lay it on a piece of ice; it will sink into it. Take a piece of wood of the same size as the blade, and add to it a weight, to give it the same specific gravity, and it will take more than double the time to sink as deep, if it sinks at all. Why is this? Simply because the steel receives from the surrounding atmosphere a certain amount of heat which it conveys directly to the ice and melts it; while wood does not, or at least takes a longer time in doing so. But you will ask, what has all this to with our subject? Why, Mr. Editor, according to my theory it does this. (By way of illustration.) Start on ice with a pair of skates. The runners at once melt the ice, in a slight degree it is true, but yet it melts. Melted ice is water, a very small quantity no doubt, but quite sufficient to act between the runners and the ice, as lubricating oil does in machinery.

No doubt you have heard of a system of railway actually

and brittle, and will not stand the test of sudden contraction | it a bright polish, and for a wood-cutting tool, it only requires drawing to a pale straw-yellow, while the other side which is not polished at all, will be deep blue. I think that there can be no definite rule given for all to go by, unless we can have a standard rule for the polish to be given to the hardened surface. Such a rule I think is impossible, and the best way is for each steel worker to go by his own experience. It is a fact among steel workers that when one goes into another's shop and sees the color that he leaves his tools, when he tries to imitate the other, his tools will not stand although he may give them the same shade of color. The reason is, I think, one gives the tool a higher polish than the other. If any of your correspondents can give a standard rule to polish by, so that every worker can give the same polish, I should like to hear from them and so would others. Kingfield, Me.

#### W. L. DOLBIER

#### The "Algonquin" and "Winooski,"

MESSRS. EDITORS :--- Your correspondent "S. H. W." in the Feb. 23d, issue of the SCIENTIFIC AMERICAN, in alluding to the trials of the Algonquin and Winooski, calls to mind an important fact in favor of the Algonquin, which, if noticed in any report or controversy upon the subject, a constant reader of your paper has never seen. As it was not the point in question it was probably neglected rather than overlooked. The fact alluded to is that the Algonquin used very much less steam than the Winooski, showing that, as the fuel used in each did not greatly differ, the generating power or capacity of the boilers of the Algonquin was economically deficient. The general tenor of discussion and comment in the papers would impress the public mind that neither possessed much advantage over the other and the object of this communication is to draw attention to the economy of steam in the Algonquin due to the expansive principle adopted therein. Writing from recollection, the quantity used was about one-E. M. CHAFFEE. third less than in the Winooski. Providence, R. I.

#### A Dead Hand.

One of our western exchanges contained, a short time ago, the details of a singular case of paralysis or something similar. It seems that a young man, by way of exhibiting his muscular power, struck his fist through a heavy panneled door, and from that time forward the hand has been numb. The account says :---

"In a few weeks the hand began to wither and the fingers to shrink up, and now they present a curious appearance. The hand is wholly useless, and of a dead-looking gray color, as if no blood circulated in it, and has shrunk to nearly one half the size of the other hand. The nails are black, but still retain their hold upon the flesh. They have not grown any since the blow was given. Upon cutting the hand a little blood will stand in the wound, but it does not bleed like a fresh cut. There is no sign of mortification in the hand. The dead feeling reaches only a few inches up the arm. Wilder has no power over the hand and cannot close it. The bones of the fingers seem to have shrunk with the flesh, and to have softened to a substance resembling gristle. Several surgeons have examined the hand and declare that they never saw or heard of a case similar to this."

We remember a circumstance somewhat analogous to this which occurred some thirty years ago. A number of boys had been annoying a neighbor by throwing stones against his door. He rushed out and dealt one of them a blow on the arm between the elbow and wrist. The blow slightly discolored the skin, but from that night the arm was useless and as sumed the appearance of a dead limb. We knew the young man for more than ten years after the occurrence, but no change ever took place in the condition of his arm. It remained in size a boy's arm, and in appearance and feeling dead.

#### Foreign-built and Home-made Machinery.

We have received a communication from Manchester, Va., n relation to the letter we copied in our issue of Feb. 2d, which attempted to prove the superiority of foreign cotton and woolen machinery over that of American manufacture. We have not room for the communication in full, but present its more salient features. The writer says:

We have not room for the communication in full, but present its more salient features. The writer says: Having been a constant reader of your paper ever since it was first started by Rulus Porter twenty-live years ago, except during the late war, when it could not be had here, I felt satisfied that an article like that you copied in the issue of Feb. 2d from a North Carolina paper would not escape the no-tice of the readers of the SCIENTIFIC AMERICAN without reply and such cor-rection as it called for, better than I felt able to do ; yet thinking the state-ment that I an about to make even at this late hour may add something to assist in setting public oplinion at the South artchi, I venture to appear be-fore your readers, knowing no better medium to bring the subject before the m-chanics and manufacturers of this country. I was pleased to read in your paper of Feb. 23d the able articles of several correspondents and suc-cessful manufacturers, although their modesty forbids them styling them-selves "best manufacturers in the country," and an impartial public will see that they have established the fact beyond a doubt that American mechanics and American machinery are not surpassed by European. While the proofs and references they bring forward are ample, yet many more could be added The author of that article in the North Carolina paper asserts the same thing that 1 am about to show, and I want his Southern fricods to note it. He boasts of the extra quantity of work done on his cards, and of all the goods made being sold, their agents in Baltimore reporting not a yrd left. While his letter wouldconvey theidea that itwas the result of using that European machinery, thefacts do not sustain this idea. Would your readers believe it, that those very cards which produced this large quantity of work were built by Afred Jenksé Son, Bridesburg, Pa., before the war, and every loom in the same establishement is American, except one solitary, rough, unsightly english loom, which answers to the description given by vo

#### Becent American and Loreign Latents.

Under this heading we shall publish weekly notes of some of the more promi nent home and foreign patents.

REFRIGERATOR .- William Law, New York City .- This invention has or ts object to so improve the construction of refrigerators that the bottom of the ice chamber may not be liable to be injured by an accidental blow of the ice pick.

MOLDING PULLEY .- William Neemes, Pittsburgh, Pa.- This invention has for its object to furnish an improved process for casting pulleys, by means of which they can be cast accurately and much faster than by the ordinary process.

PORTABLE FENCE .-- Eli York, Windsor, Ill .-- This invention has for its ob ject to furnish an improved self-supporting portable fence, quickly and casilyput up and taken down, and readily transported from place to place.

CHEESE VATS .-- O. Sage, Willington, Ohio.-This invention has for its object to furnish an improved cheese vat, by means of which the heat applied to the milk box may be regulated as desired, and the performance of the various operations necessary in the preparation of the curd, greatly facili tated.

HEAT EXTRACTOROR STOVEPIPE DRUM .- G. H. Hammond, Oneonta, N. Y. -This invention has for its object to furnish an improved apparatus for extracting the heat from the smoke and other products of combustion passing off through the stovepipe, and which would otherwise be lost.

LIFE-PRESERVER REMOVABLE BERTH FOR VESSELS .- John J. Clyde, Williamsburgh, N.Y.—This invention consists in so constructing the berths of steamboats and other vessels that they may be removable, and may be watertight so that they may be used as life preservers to float their occupants; and so that by attaching several of said berths together, a strong serviceable and buoyantraft will be formed.

LADIES' DRESS COMB.-F. A. L. Cassidey, Newnanville, Fla.-This invention consists in attaching to the ends of the body or back of ladies dress combs, two wing or side combs, to more securely hold the hair or head dress in place.

WATER FILTER.-Frederick Schickle and Evermont Randals, St. Louis Mo.—This invention relates to improvement in water filters for filtering and purifying muddy water, and consists of pipes and chambersso constructed and arranged that the muddy water shall pass from a receiving chamber or reservoir through a filtering body of sand, gravel, charcoal or other suitable porous and purifying compounds, into a supply chamber, from which the pure water is drawn off for use by a connected pipe and faucet.

APPARATUS FOR MAKING VINEGAR.-Wendelin Weis, St. Paul, Minn.-The object of this invention is to arrange an apparatus whereby alcoholic liquor may be converted into vinegar in the shortest possible space of time.

CONSTRUCTING HOUSES .- John Parks, Joilet, Ill.-This invention consists in constructing buildings in such a manner as to make them strong and to require but a small amount of lumber in their construction, also making the walls air-tight and providing ample ventilation from the cellar to the top of the building.

DOOR FASTENING .-- John Decker, Sparta, N. J.-This invention relates to portable door fastening such as are designed for travelers to fasten or secure the door of a bed chamber on returning. This object is to obtain a astening which will be simple in construction, capable of being readily applied and one which will effectually secure the door and without marring it or the door frame.

MACHINE FOR PRESSING LEATHER SEAMS .- William May, Binghamton, N. Y. The object of this invention is to construct and arrange a machine whereby leather seams of any description, whether straight or curved, whether used for boots or shoes or for saddles or for any other article what ever, may be pressed neatly and without trouble, said machine being of simple construction and cheaply made.

HOISTING APPARATUS.-A. R. Lemen, Kalamazoo, Mich.-This invention consists in so constructing an apparatus that it may be used for elevating heavy weights by the application of a small amount of power.

SULKY PLOW .-- O. P. Dils, Falmouth, Ky.-This invention consists in a peculiar construction and arrangement of parts, whereby both the plow and the carriage or sulky part of the device are allowed to conform perfectly to the inequalities of surface over which they may pass and an implement of light or easy draft obtained.

SEED-DROPPING ATTACHMENT FOR HOES .- A. F. Large, Chicago, Ill .- This nvention relates to a seed-dropping attachment for hoes already patented. The object of the present improvement is to simplify the original patented levice, economize in the construction, and at the same time retain all the advantages it possesses.

MOUNTED SWIVELLING BOOT TREE .- Reuben L. Lewis, Worcester, Mass This invention consists in the arrangement of a laterally-adjustable heel plate whereby the counters of boots are pressed out, said heel plate consist ing of two parts which are hinged together and which are operated by a differential screw so as to be adjusted on boots of any size ; and the invention also consists in the manner of attaching and operating the adjustable back, whereby the same can be adjusted to a great number of different-sized boots.

CUTTING THREADS ON BOLTS, ETC .-- Francis Schweizer, New York City .--This invention relates to a machine whereby screw threads can be cut on two bolts at the same time without using more power than would be requisite to cut a thread on one bolt.

PAINT.-Henry W. Bradley, New Berlin, N. Y.-This invention relates to a new composition for paint whereby a very cheap consistent and glossy paintis manufactured and one which will dry faster than the ordinary paints genrally do.

CLOCK ALARM .- John Decker, Sparta, N. J.- The object of this invention is to obtain a simple, cheap and portable clock alarm which may, whenever required, be applied to a clock by any one in a moment of time and without any difficulty whatever.

BURGLAR-PROOF LOCK .-- Adam Leich, Brooklyn, N. Y .-- This invention com sists in apylying three checks to the bolt of the lock in such a manner that the whole three of the checks will require to be operated upon by the key at the same time and held in a position free from the bolt, while the bolt is moved by the key. The invention also consists in combining with the three checks nartition plate so to prethe hol

working in France, not far from Paris. It is an experiment by a certain ex-general, I believe, and consists, as far as I can remember, in letting a sheet of water run between the rails and the runners of the locomotive, so as to neutralize the friction. If so, then you have iron made slippery, and yet iron is not slippery of itself. P. JEANNE.

Brooklyn, N. Y.

[Our correspondent's criticism is hardly fair. Our answer had in view that slipperiness which is an ultimate property. The practical improvement of the property by the use of a lubricator, water or oil, or by any other device, is quite another matter.-EDS.

#### The Tempering of Steel Tools.

MESSRS EDITORS :-- In your issue of Feb. 16th. I notice an ar ticle from correspondent "V." in which he gives the mannerof tempering steel tools for various purposes, stating the color that the surface of the steel assumes. Now I think his rule will not hold good in all cases, as I find that the coloring depends altogether upon the amount of polish given to the steel after it is hardened. So far as my experience goes, I find that the higher the polish the higher the color should be left.

For instance, take a piece of steel and harden it, then give

THE SUDDEN EXPANSION OF PRUSSIA has raised her commercial marine from 1,665 vessels to 10,202, of 1,293,138 tuns; exceeding that of France by over 300,000 tuns, and making her the second commercial power of Europe.

being operated upon except by a proper key.

ANTI-RHEUMATIC COMPOUND -- Jacob Schmoll, New York City -- This invention relates to a liquid compound which is intended particularly for the urpose of counteracting rheumatic and similar attacks and which when ubbed on the afflicted part, affords almost instantaneous relief.

SPRING CUFF-Isaac Levine, New York City .- This invention relates to a uff which, instead of being made in the form of a closed cylinder as usual, is cut open at one side and provided with a coiled spring which allows the and to pass freely through the cuff, and which after the hand has entered auses said cuff to clasp the wrist tightly and to produce a good fit.

FAN BLOWER.-Franz Engel. Camden. N. J.-This invention relates to a an blower which is based on the principle of the archimedian screw. The crew, which is formed of two steep spiral flanges resembling a double screw thread, is fitted in a cylinder from the bottom part of which extends the pout or blast pipe. The upper partor the screw which projects above the cylinder is provided with a cylindrical jacket so that by revolving said screw he air is caught and forced out through the spout or blast pipe with consider able torce.

AGRICULTURAL FORK.-Thomas Beale, New Milford, Ill.-This invention relates to a fork for spading up the earth, digging esculent vegetables and coots, and has for its object ease of labor and a greater facility in manipula ting the implement.

CAR COUPLING .-- Ezra Staples and W. W. Gould. Skowhegan. Maine .-- This invention consists in constructing a safe and effectual apparatus by which railroad cars may be easily coupled together and uncoupled without danger to life or limb.

MARCH 23, 1867.]

SECURING TIRES ON THE WHEELS OF VEHICLES .- Andrew C. Barnes, Albia, Iowa.—This invention relates to an improved manner of securing tires on wheels without the aid of the bolts usually employed for that purpose

CHURN DASH.-A. B. Hutchins, Patchogue, N. Y.-This invention consists in constructing a churn dash in such a manner that it will be rotated by an up and down movement in the operation of churning and the cream thereby subjected to a violent agitation which will cause the butter to be produced within a very short period of time.

COTTON CULTIVATOR .- W. McCracken, Bainbridge, Ind.-The object of this invention is to obtain a cotton cultivator which will dispense with much labor hitherto required, and it consists in the use of a plow and scraper arranged in a novel way, and also in a hoe arranged and applied in such a manner as to operate automatically under the draft movement of the device, and in a direction transversely with the row of plants for the purpose of thinning out the latter at regular and proper intervals.

SELF-OILING AND SELF-ADJUSTING BEARING FOR MACHINERY .- Thomas S Brown, Poughkeepsie, N. Y.-The object of this invention is to obtain a bear ing for the shafting of machinery which will be self-lubricating and self-adjusting, and also be capable of adjusting itself in line with the shafting, in case the bearings be not set perfectly in line with the shafting in adjusting ma chinery together.

WATER FILTER.-George Waite and John Watts, New Orleans, La.-This invention consists in forming the filter and cooler in such a manner that the weight of the water shall be exerted to force the lower portion upward after it has passed through the filteringmaterial.

PISTON PACKING .-- John Askwith, Chicago, Ill .-- This invention consists in the formation of the joint of the packing ring, and in the provisions made for keeping it expanded to the cylinder steam tight, and in a central position.

REVOLVING WAIST BLOCK - William T. Adams, Baltimore, Md. - The sheave around which the sheet or other rope is passed is journaled in a disk which is permitted to rotate to keep the axis of the sheave at right angles to the direction of the rope. The sheave is journaled within the rotating disk and projects from each of its faces so as to deliver a rope which passes around it without impediment, both ends in the same direction or near it.

SELF-CLOSING AND SELF-LOCKING RAILBOAD SWITCH,-Judson F. Jones Washington, D. C.-The switch lock holds the switch upon the main track except while forcibly and temporarily held upon the turn out. When the switch lever is released the spring returns the switch to the main track, the locking bar automatically engaging with a tooth of the switch bar; the locking bar cannot be disengaged except by the key which elevates it, and is released for subsequent engagement by the descending switch lever.

STEAM ENGINE.-George 1. Washburn, Worcester, Mass.-This engine has two double acting pistons, each operating by itself in its steam cylinder and attached to a piston rod which carries a valve of any suitable construction operating in its own chamber. Each valve controls the action of the steam upon the double acting piston in the opposite cyllnder and not that piston to which it is attached. A valve upon the eduction port or in the exhaust pipe opening outwardly, closes the aperture against the reflux of exhaust steam.

Tweer.-Daniel S. Loy, Graceham, Md.-The air from the bellows entering the blast chamber acts upon a wing and actuates the valve which closes the lower aperture of the chamber. When the blast ceases, the valve opens, dis-charges the cinders and admits the passage of air to the fire. Different forms of blast plates are used as caps fitting upon the rim which bounds the upper end of the blast chamber and the cinders are conducted by an adjustable pipe in such direction as may be suitable for their discharge.

SASH-CORD ATTACHMENT .--- Carlos Swift, Mount, Carroll, Ill .-- This invention relates to an ingenious, simple and effective device for attaching cords to window sashes.

WASHING MACHINE .- Mark Newland, Bayton, Ohio, - This invention co sists especially in the combination of the double spring connecting rod, by which the rubber is operated with the rubber frame and with the crank shaft, CORN-CAKE MACHINE.-C. C. Harriman, Warner, N. H.-This invention ha

for its object to furnish a neat and convenient machine for cutting out cakes of uniform size and thickness in batches of one hundred, two hundred, or more, as may be desired.

SEED PLANTER.-'A. Bennett, Rockford, Ill.-This invention relates to an improvement in the construction of corn planters, whereby one man or boy with a double team may drop the grain at regular intervals in two rows opening the furrow, and rolling the seed after they are dropped at the same time, thus completing the planting in one operation by a self-acting apparatus.

CLOTHES FRAME OR RACK .- Benjamin Britten, Galena, Ill .- This inventio consists in so constructing a clothes rack or frame, that it can be folded up into a compact shape, suitable for being encased within a hollow tube or cylinder, that when the said rack is drawn out serves as its standard and support.

MANUFACTURE OF IRON AND STEEL -Charles Usher, Iowa Falls, Iowa This invention consists in a novel manner of plating wrought iron or steel with malleable iron

CUTTER FOR TRIMMING WALL PAPER, ETC .- Henry C. Snow, Princeton Ill .- This invention relates to a cutter or implement for the trimming of wall paper more especially, whereby it can be trimmed with the utmos facility, accuracy, and rapidity.

LOOK .- James S. Porter and Russel Porter, Waterford, N. Y .- This inver tion consists in the combination with a lock of a pistol, in such a manne that when a key is placed in the lock and turned for the purpose of un locking it, the pistol will be discharged, thus operating as an alarm.

FRUIT JARS, ETC .-- G. W. Buffington, Mechanicsburg, Ohio.-- This inver tion consists in a novel manner of securing an elastic web or band to the jar cover, in connection with a peculiar form of the neck of the jar, where by many advantages are obtained.

BOOT AND SHOE .- Joseph C. Adams, New London, N. H.-This invention relates principally to the heel of a boot or shoe, and consists in making the heel of metal and hollow, with its under plate constituting the treading surface, secured to the main portion of the heel in such a manner as to be easily removed therefrom.

LOCK .- Zeno Kelly, New Bedford, Mass .- This invention consists principally in the application to the link or shackle bar of a padlock of a seal or seals in such a manner and in combination with any suitable arrangement of devices for locking or holding such link or shackle bar in the lock casing that before the lock can be unlocked, said seal or seals must be broken, or, in other words, punctured by the insertion of the key or of any other im

SHAKING TABLES FOR CONCENTRATING ORES .- P. S. Buckminster, Gold Hill, Nevada.-This invention relates to an improvement in shaking tables for concentrating sulphurets and other heavier mineral portions of gold and other ores, and consists in a novel plan for constructing and arranging the grooves or riffles in the bed of the table, by which the operation of separation of the heavier mineral from the lighter earthy matters in the ore is rapidly and thoroughly performed.

LIFTING JACK .- Daniel Diver, Boone, Iowa .- This invention has for its object to furnish an improved lifting jack, designed especially for raising or leveling railroad tracks, but equally adapted to other uses.

MEDICAL COMPOUND.-Wm. B. Foster, Ridgeville, Ohio.-This medical compound is specially intended for the relief and cure of cholic, cholera morbus. cholera, diarrhœa, heart disease, rheumatism, white swelling, etc.

COMBINED BRIDLE AND HALTER .-- J. McKibben, Lima, Ohio.-- This bridle nd halter is simple, convenient, and durable.

INVALID CHAIR.-John N. McMullen, West Liberty, Ohio.-This invention onsists in the employment of a shaft arranged transversely under the seat of the chair, to which is connected a belt or belts whose ends, not being connected to the roller, are secured respectively to the back of the chair and to the bottom of the foot rest. Said roller being also provided with a toothed wheel having a crank, which, in connection with a pawl, enables the person occupying the chair to give both the back and foot rest the desired inclination.

DRAFT PIPE FOR LOCOMOTIVE ENGINE. - A. Pearsall. Atlanta. Ga. - The obect of this invention is to equalize the draft through the boiler flues, thereby improving the effective operation of the engine.

BALE TIE.-Barry Coleman, Louisville, Ky.-Thisinvention relates to an improved device for fastening the hoops of cotton or other bales, and consists in a single iron plate slotted in such a manner that the ends of a bale hoop may be readily passed through it, and secured so that they shall not slip.

#### Business and Lersonal.

The charge for insertion under this head is 50 cents a Une.

Wanted.-Best wool carding and spinning machines and power looms. Manufacturers send circular and price list to C. Picard & Co., Nebraska City, Nebraska Territory.

Manufacturers of House-furnishing Goods (Hardware) will please send their address and circulars to S. W. Johnson & Co., Detroit, Mich.

Photographer, Box 5,830, New York Post-office, wishes to obtain the address of the person who has applied for a patent for discerning the presence of ghosts or spirits in a room.

N. Evinger, of Sandford, Vigo county, Ind., wishes to engage with scientific parties as inventor. Also to sell his foreign claim on a very useful machine, patent pending.

Wanted.-An agency for some desirable and salable patented article that will work well with the retail hat and cap trade. Address W., Lock Box 122. Erie, 1 a.

E. Roth, New Oxford, Pa., wishes to know where he can get malleable casting done. Patterns furnished.

Evans's Patent Graduating Circular Hand Plane for finishing curved surfaces. Send for circular to F. H Webb, Hudson, N. Y.

Wanted.—A situation as foreman or to work by the contract by a practical machinist with good reference. Should like to go West Address Machinist, Box 665, Worcester, Mass.

Manufacturers of wood-turning machines of any kind other than the ordinary laths will please send cut and price to Geo. W. Sweet Flint, Mich.

Rouse & Dean, Dubuque, Iowa, wish to correspond with manufacturers of lead-pipe machinery.

#### Auswers to Correspondents.

CORRESPONDENTS who expect to receive answers to their letters, must, in all cases, sign their names. We have a right to know those who seek in-formation from us : besides, as sometimes happens, we may prefer to ad-dress the correspondent by mail.

aress the correspondent of mail. SPECIAL NOTE.—This column is designed for the general interest and in-struction of our readers, not for gratuitous replies to questions of a purely business or personal nature. We will publish such inquiries, however, when paid for a advertisements at 50 cents a line, under the head of "Business and Personal."

O. J. F., of Mich., asks :- Of two portable engines having the same amount of fire surface, one having 20 three-inch tubes 58 inches long and the other 16 three-inch tubes 72 inches long, which is the most eff cient, or is there any appreciable difference in their efficiency? Ans: The 20 tubes present 24 inches surface more than the 16 tubes, and as the engines are portable, depending upon natural draft, we should prefer in selecting an engine, the one with the shorter tubes, and think it would be more efficient.

D. S. McD., of Ill.-Water when frozen expands. As the sap, etc. in green wood is largely composed of water, freezing green timber will expand or burst it. Trees in exposed situations sometimes crack by intense cold. Freezing green wood is not analagous to seasoning it.

A. P. R., of N. Y.-A fly wheel acts as a fly wheel whether it is used as a pulley or not. See reply to W.K. of Ind., in No. 11 SCIEN. TIFIC AMERICAN.

C. B., of Conn.-We have seen the hammer you speak of in use and like it. If you wish for particulars see Scientific American Vol-XV pages 134 and 383.

W. A. W., of L. I.-We think better results will accrue if you use salt rather than brackish water in your boiler. The latter is apt to induce foaming. Why not distil your salt water and use it tresh? Your communication appeared in No. 10

P. G. of Ill.-Round twisted belts of leather are manufactured so that they will not stretch more than flat belts. They have a solid longitudinal core of leather, untwisted and stitched to the outer envelope. They are very superior. Belts of only one quarter of an inch or less in ter are cut from the solid leather. Gut belts of this size are better. G. W. T., of R. I.—Rollers on shuttles for weaving were used to our recollection twenty-five years or more ago, but were rejected for the simpler form of smooth bottoms. We do not think rollers are an advantage. J. G. S., of Minn.-We do not advocate the indiscriminate use of oil on taps. Sometimes a clean tap will work better in cast iron than one with oil. Much, however, depends upon the way in which the tap is made. If it has a good clearance it may work better without any lubri cator. You may be sure that a tap with too much thread will not cut screw thread but only jam the thread. M. R., of Conn.—For making black lead crucibles, mix two to four parts of black lead with one part of clay. The ingredients should be finely powdered, thoroughly mixed, and after being got into the de sired form by molding and pressure, must be thoroughly dried. The cruci ble is finally baked in a close oven. The quality of the crucible depends mainly on the freedom of the b ack lead and the clay from iron and lime. W. E. B., of Ill.—The average boiling point of petroleum burning oil is about 350 deg. Fah. C. B., of Mich.-If you take a sheet of raw rubber and soften it with naphtha till it becomes softened, you may succeed in getting it into the form you desire. After being thus molded it may require some days for the solvent to evaporate and the rubber to become hard. M. B. L., of Ill.-Hydrogen in most of its chemical relations is like the metals. But it lacks the physical and sensible properties which

are commonly considered to be characteristic of metals. We have never seen a definition of a metal which could include hydrogen

H. W. H., of N. Y., has a new silver watch. He says "spots of yellow rust begin to show themselves on the inside of the case. What We suggest that this watch like the celebrated razors, was is the cause ?" made to sell. If we knew that it was a relic of some gift enterprise or mock auction, we should test those yellow spots for brass. Silver and gold now-a-days like some other virtues are only skin deep. The vitality of jewelry is generally due to galvanism.

J. S., of Ill .- The mineral you send is very fine sand and is sometimes used under the name of tripoli for polishing metals. Genuine tripoli, however, is composed of infusorial siliceous shells. J. G. N., of Vt.-Small articles of steel generally receive their

final finish by tumbling with small scraps of leather.

J. L., of Ill.—The pasting up of millstones may be due to the grain being too moist, or to the stone being too fine. The remedy in each case seems evident.

J. V., of Ala.-The optimeter is an instrument for determining the focal length of spectacles suitable to those who are to use them. An object of any convenient size as a line drawing or a paragraph of printed matter is set up, and the person whose eyes are to be tested places himself where the object can be distinctly seen. The distance from the eyes to the object will determine the focal length of the spectacies. But as this distance will vary with the size of the object, the person who is to use the device must determine by a few preliminary experiments on different persons. the relation between the distance and the focal length. The simplest form of the instrument is one tube sliding within another. The outer tube is stationary and has an object on its end. The inner tube slides in the outer and is graduated in inches. To operate it, look into the inner tube and slide it forward or back till the object is seen most distinctly. The focal length of the required spectacles may now be read off from the graduation. When the graduation is properly made, the instrument is quite useful for those who make it a business to fit people with spectacles.

J. O., of Conn.-A solution of rubber in turpentine or naphtha is called rubber cement and is sometimes useful in mending rubber goods but it does not adhere very well to vulcanized rubber, and the joint is alwavs weak.

O. C., of Mass.-Ice is crystallized water. In the act of crystallizing the particles are rearranged or polarized so as to occupy more space. This is all the explanation which is given of the fact that water expands in freezing. Water will not be expanded any the less when frozen in a vacuum, and your bottle of water tightly corked, and frozen under the exhausted receiver of an air pump will burst.

H. B. S., of R. I.-"1. What do we understand by the essence of matter? 2. What is the limit of our knowledge of the nature of matter?" (1.) The essence of matter may be defined as that which remains of matter after abstracting its properties; or as that to which the proper-ties of matter are attached. This is a very excellent definition, but who understands the essence of matter? (2.) In the present condition of science we know nothing of matter or the nature of matter beyond or behind its essential properties. Is a knowledge of what is behind the properties so very desirable? There is abundance of knowledge which is both desirable and attainable.

A. W., of Ky.-Messrs. Hoe & Co. make a press that prints on both sides of the sheet at the same time, but the lightning press so known only prints one side at a time.

D. O., of Ill., sends us a long and somewhat ingenious essay with the intent to prove that electricity is the explanation of gravitation, heat, light, chemical action, and in short of almost everything. Such speculations are not new. They seem to be based upon an imperfect notion of what electricity really is.

A. C. R., of N. Y .- You will probably succeed in removing. the smell of the gas from your gutta percha and other tubes by immersing them in a weak solution of per manganate of potash.

G. T. M. L., of N. Y. says :- "A little roasted pure coffee eaten without further preparation, will immediately relieve that species of indigestion which causes sourness, or broiling of the stomach."

E. C. G., of Ind.-A galvanized telegraph wire will last longer than a plain wire, whether above or under ground. The time that the buried wire will endure, depends upon the nature of the soil. An acid or salt soil might use it up in a few weeks while in loam orsand it would last for years

D. M., of N. Y .- When steam is let on to the engine, the pressure being relieved, the water begins to boil violently. In such circumstances an extraordinary amount of steam is generated, and the steam gage for a moment indicates increased pressure. The case may be illustrated by a simple experiment. Provide a glass flask with a good cork. Boil water in the flask, press in the cork, and after the heat has continued tor a moment, slightly loosen the cork, and it will be evident that at the instant of loosening, the pressure is increased. If the experiment be dex terously performed, the flask may be burst by this paradoxical pressure.

W. F. D., of Mass.-You may easily distinguish vulcanized from raw rubber. Raw rubber is softened and dissolved by benzole, gets stiff and hard by cooling to 32°, and the finger nail when pressed on it leaves a permanent impression. Per contra, none of these things happen with good vulcanized rubber. Moreover, vulcanized rubber when burned gives a sulphurous odor.

J. N. H., of Mich.—No exact position has been fixed for the meridian from which the day should start. If it is ever established by statute (which is probable) it is likely that the same meridian will be continued from year to year, and thus the beginning of the year will be reckoned from it also. ----

#### PATENT OFFICE DECISIONS

BEFORE THE BOARD OF EXAMINERS-IN-CHIEF OF APPEAL. ELISHA FOOTE for the Board.

The claim must cover the precise novelty of the invention .- Appli-

plement into the lock for opening or unlocking the same.

BED SPRING FASTENING .- D. Manuel, Boston, Mass .- This invention re lates to an improved device for fastening the lower end of spiral wire bed springs to the slats, and also for securing their upper ends to the frame bars in such a manner that the springs will keep their vertical position, and the whole frame may be raised without deranging or moving the springs.

GATE LATCH .- W. H. Kellogg, Du Quoin, Ill .- This invention relates to a device for a self-closing latch to a gate, which will open either way, and may be opened very readily, being more especially adapted to small gates that are often passed, and require a convenient as well as sure fastening.

WOOL PRESS .-- Spencer C. Bond, Farmersville, N. Y .-- This invention relates to a wool press, the press box of which is composed of two hinged wings and two sliding heads. The hinged wings compose the sides of the press box, and they connect by cords or chains with a lever, in such a manner that by de pressing said lever the wings are turned up simultaneously. The movable heads are attached to rods which slide in a suitable recess in the platform of bottom of the press box, and said rods are connected to the bolts (threads of which are secured to a windlass or drum), in such a manner that by turning said windlass the heads are drawn together, and the operation of pressing is effected. By adjusting the cords or ropes in a proper position previous to put ting the fleece in the press box. the operation of tving the packs after they have been pressed is materially facilitated.

FRUIT GATHERER.-John Frantz, of Joseph, Shelbysport, Md.-This inver tion relates to a machine constructed to gather apples, potatoes, or other fruit, from and off the ground,

The claim must cover the precise novelty of the invention.—Appli-cation for a patent for improvement in breech-loading fire-arms. The rear part of the applicant's breech block is composed of two arms. The upper one extends back to a socket that forms the joint on which it turns. The lower one is shorter and fits when the block is in positio. t. close the bore against a fixed should or on the breech. The block is thus supported at both the top and bottom against the force of the explosion, and at the same time it can be dropped down, turning in the socket before mentioned, until the upper arm strikes against the fixed block and that unloses the bore for the insertion of another charge. This arrangement gives solidity to the structure and much simplicity and apparent practicability, and we do not find it in any of the references given. The first claim is liable to a construction that would render it entirely too broad. It is tor the breech, C', constructed as described, etc. This is about the language which would have been use by the person who first invented a breech adapted to a morable block and who did not intend to conduc himself to a particular form. And in this broad sense the claim seems to have been understood by the Examiner in charge. Halt is been specified for the peculiar construction of the breech, C', having the shoulder, M, as described, a differ-ent conclusion might have been arrived a by the Examiner. This decision in reference to this claim is affirmed, with the recommendation that the applicant be allowed to a mend and present if or re-examination. Application for a patent for an improvement in engraving.

Application for a patent for an improvement in engraving. Application for a patent for an improvement in engraving. The applicant claims his process of engraving substantially as described. In his argument he admits that a part of the process is eld, and consequently he has omlitted to comply with those provisions of the statute which requires the applicant to particularly specify and point out the part, improvement or combination which he claims as his own invention or discovery. Custis, in his treates on patents (see 131), says in reference to this provision:--" This involves the necessity in all cases where the patentee makes use of what is old, of distinguishing between what is old and what is new. He is required to point out in what his invention or discovery consists; and if he includes in his description what has been nevented before without showing that he does not claim to have invented that, his patent will be broader than his invention, and therefore void." The Examiner was therefore right in rejecting the application as it was presented. The applicant has submitted to us an amendment intended to remedy the defects alluded to. This we have no power to receive. Our pow-ers are those of review only-to determine upon the validity of decisions made.

The application must go back to the Examiner for him to investigate the new questions presented, before we can have anything to do with it. The Ex-aminer's decision is affirmed, with the recommendation that an amendment be allowed. new qu

#### Portable Steam Crane.

Steam cranes have within a few years come largely into use at manufactories of heavy machinery, in dock yards, and at other points where their lifting services are often required; but usually they are permanent fixtures, and the weight to be lifted with, that of the jib, is counterbalanced by the ac-

one herewith represented, which is the invention of Mon. J. Chretien, a description of which we find, in the London Mechanics Magazine the boiler and tender serve as a counterpoise to the weight to be lifted.

A is the boiler suspended from the rear of the tender, B, carrying the fuel and water. The jib, F, of the crane is of iron and hollow, containing the steam cylinder, E, in which works a piston connected to a pair of pulleys, H, over which the hoisting chain passes, one end being secured to the jib at K, near the intermediate pulley, I. The steam is admitted at N, and the double tie bars, G, connect the point of the jib and the boiler. The lever for regulating the action of the steam is shown at D and a dynamometer at T.

By this crane it is claimed the weight of the load can be denoted, and the utilization of the hollow of the jib as a steam cylinder appears to be novel and useful. No further explanation seems to be required to give a pretty correct idea of this machine. It seems to be compact strong, and readily managed. It has been and is still extensively used abroad and gives good satisfaction. We invite the attention of our manufacturers and others interested to this device. We should

chines

#### Improved Gate or Valve.

The accompanying engravings illustrate one of the most perfect gates for steam, gas, and liquids we have ever seen. It seems almost impossible that it should get out of order and it does not in any manner interfere with the direct flow of the fluid. Outwardly it resembles a T-connection to a pipe, there being no protuberance to accommodate the valve. The stem of the valve is tapped through the upright, A, in the usual manner, and is furnished near the lower end with a projecting collar, B, on which are suspended discs, C, by suitadiscs are enough larger than the aperture through the pipe is of much value.


and gate to give a bearing all around their circumferences when seated against the walls of the valve, as seen in Fig. 2 A perspective view of the upright, handwheel, stem, and one disc is given in Fig. 1. A vertical sectional view of the valve taken longitudinally, with the stem, and both discs is shown in Fig. 2; and Fig. 3 is a disc showing its inner face. By the action of the stem on turning the handwheel these discs are raised or depressed, they being suspended on the stem by its collar engaging with the semi-circular recesses on their inner faces, and prevented from separating from the stem by the walls of the passage in which they move. The lower face of the collar, B, and the lower portion of the recesses in the disks are made slightly conical, so that after the discs have reached the bottom any further pressure on them by the screw of the stem, forces them apart and firmly against the walls of the valve, thoroughly closing the apertures of the pipe. The conical collar, therefore, acts as a wedge aided by the pressure of the screw. It will be seen that both sides of the pipe are closed by this means, making this a back pressure valve as well as a direct acting gate. When the discs are raised, a

free passage, without change of direc-

New York City.

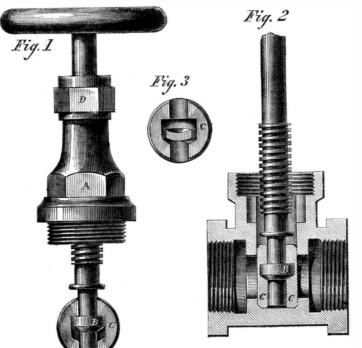
### THE GAS QUESTION.

We have received from the city of Boston a voluminous sold to the city or citizens, and has cleared during the thirtydocument on the manufacture and inspection of gas, being three years of its existence, upwards of three millions of doltion of guys or the holding force of a firm standard. In the the report of a special committee appointed by the Common lars. Nor is this an exceptional case: the same may be



#### ACCONVENIENT PORTABLE STEAM (CRANE.

to build works for supplying its citizens with gas at a minimum cost. The investigations of this committee have more than a local interest, for their purpose was not merely inquiry into the quality of the gas furnished by the existing Boston company, or its prices as compared with those of other cities, but rather to consider the subject in a general way and base their conclusions on general principles. As the result of their labors, many facts of interest to the community at large have been brought to light, that otherwise would have still remained among the unpublished trade secrets. Many of the witnesses called were those holding important positions in these corporations, all well versed in the details of their man-



#### PEET'S GATE OR VALVE.

tained from the patentee. Samuel J. Peet, 33 Beekman street sities of a city, should never be sold at a profit, nor ever be in the hands of a private corporation. The evidence showed that the existing company of that city has made, and is making, twenty-five per cent profit on every thousand feet of gas

> true, or even fall below the truth, in regard to all companies in cities throughout the country.

In regard to the actual cost of making gas, it was testified that during the year 1865 the average price of coal in twelve prin cipal cities was \$11.39 per gross tun : add to this \$4.70 per tun as the price of labor and of the lime used in purifying, we have \$16 as the total expense for converting each tun of coal into from 8,000 to 9,000 cubic feet of gas, the cost for each thousand feet being \$1.88. This statement was admitted on all hands to be a fair estimate, yet the Manhattan company of this city professes to be doing a ruinous business because compelled by their charter to supply all consumers at \$2:50 per thousand feet, while prices of the other companies of this city and vicinity range from \$3.25 to \$4.

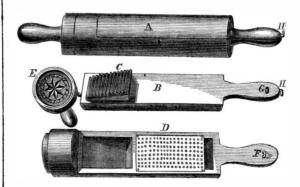
After summing up the mass of evidence detailed at length in the pamphlet before us, the opinion of the committee was given decidedly in favor of making the gas supply a public function. For sanitary considerations, and on account of the inevitable de cline in the value of real estate surrounding gas manufactories, it was recommended that the contemplated new works be located beyond or at some distance from the densely populated districts of the city. As it was not

think the builders would find a ready market for their ma- | Council to inquire whether it would be expedient for the city | deemed advisable that the proposed change be made at present, owing to the high price of labor and material, the committee further urged the appointment of an inspector of gas and gas meters, whose duties shall be the regulation of gas companies and the better protection alike of the city and consumers generally.


> We see no reason why the proposition of the committee should not be carried out in every city and town where it is profitable to manufacture gas. If it will pay individuals, the authorities are warranted in the conclusion that they might also undertake the gas supply without loss.

#### IMPROVED COMBINATION CULINARY UTENSIL.

The implement shown in the engraving may be styled the cook's multum in parvo, as it is a combination of not less than six different instruments used in the preparation of food. At A, it is seen simply as a rolling pin, which can be separated into three parts, as seen by the division lines on A, and by the parts in the other figures. B is a beef-steak pounder, the plate, C, of metal being inclined at a convenient angle for use. D, is a grater for nutmegs, horse radish, etc., the plate of which is secured by a pin latch at each corner, by turning which the plate can be removed and another, coarser or finer, substituted. The plate does not cover entirely the aperture in the rolling pin, but a space is left at one end to receive the



grated spice. E is one end of the roller, which screws on the pin, and when separated is a butter print, as seen. The parts longitudinally separated are held together by a dowel pin at the end of the steak breaker that engages with a corresponding hole in the rolling pin, and by a staple, F, fitting into a recess, G, and secured by the spring pin, H. This combina-



tion, is made through the valve for the steam, of the full size of the pipe. The stem is packed in the usual manner by the screw gland, D.

The joints formed by the faces of the discs and the walls of the valve meet the force of steam or gas at right angles, obviating the wearing or filing action of the steam, which in other gates, in time, affects the security of the joint. A single joint closed by the action of a screw cannot be opened without exposing the value to this cutting by the steam. The closing power in this value being applied to the center of the discs, the operation is always uniform and the joints perfect all round. In fitting this gate to pipes, the shell, being virtually solid, no amount of wrenching can disturb the joints of the discs. It is well known to mechanics that the change of direction given the steam in the ordinary globe valves and gates occasions a loss of its force and more or less condensation. This is impossible with the gate under consideration as no change of direction or retardation of force can occur, the passage being as direct and unobstructed as in the pipe.

This improvement was patented through the Scientific States, and in Great Britain. Further information may be ob-

are that there are four the United States where gas works are located, the consumers numbering nearly eight millions. The amount of gas produced every year, it is estimated, would fill a gas holder six hundred and eighty acres in extent, and three hundred and thirty feet high. The amount of capital invested in these companies is now over fifty-five millions of dollars. The stock is always above par, and is held by rich corporations who furnish consumers with gas at high and excessive prices The city of Boston is not the first in taking stand against these monopolies. Detroit and St. Louis are now agitating the subject of protecting public interests by furnishing their citizens from city works. Philadelphia and Chicago are making their own gas. Cincinnati has purchased her gas works at a cost of two and a half millions of dollars, and careful es timates show that if consumers are charged two and one half dollars per thousand feet, in eight years the city will realize over and above the first cost, half a million of dollars.

The enormous profits of the existing gas companies, was a fact made apparent to the committee as the investigation American Patent Agency January 1st, 1867, for the United proceeded, and led them to the conclusion expressed in the report, that water and artificial light, as the two great neces

tion is the subject of a patent procured through the Scientific American Patent Agency, Nov. 13, 1866. For state and county rights address the patentees, Richardson and Williamson, corner of Ohio ave. and Bidwell street, Alleghany City, Pa.

THE GOOD OLD TIMES .- A catalogue of great European frosts has been published, from which it would seem as if the glacial period in Europe need not have been indefinitely remote in the past, after all. Some of the experiences of the Middle Ages have not been matched since, in this line. The last time the Thames was frozen over at London, was in 1838. This has occurred four times in the present century, viz., in 1813, 1820, 1823, and 1838. From elder times, we have notice of only very remarkable frosts, which in the eighteenth century occurred six times. viz. in 1708. April of 1709. 1716. 1740, 1788, and 1794. At the second of these dates the Mediterranean froze at Genoa and Leghorn, in the third the Thames was used as a solid pavement from Nov. 24th to Feb. 9th, and during the same term, to a day, in 1413. In 1063, the Thames was frozen over for more than three months, and in 1334 a frost continuing 80 days froze the rivers in Italy. In 1622, the Hellespont was frezen.

Scientific American.

MUNN & COMPANY, Editors and Proprietors.

PUBLISHED WEEKLY AT

NO. 37 PARK ROW (PARK BUILDING), NEW YORK.

O. D. MUNN, S. H. WALES, A. E. BEACH.

🕼 "The American News Company," Agents, 121 Nassau street, New York The Messrs, Sampson Low, Son & Co., Booksellers, 47 Ludgate Hill, London England, are the Agents to receive European subscriptions or advertisements for the SCLENTIFIC AMERICAN. Orders sent on them will be promptly attend-ed to.

127 Messrs. Trubner & Co., 60 Paternoster Row, London, are also Agents or the SCIENTIFIC AMERICAN.

VOL. XVI., No. 12....[New Series.] .... Twenty-first Year

NEW YORK, SATURDAY, MARCH 23, 1867.

#### **Contents:**

(Illustrated articles are marked with an asterisk,)					
ietrisk,)       ietrisk,)         id       Winoski					
CAUTION					

CAUTION.

It has become necessary for us to state very distinctly that the Scientific American Patent Agency Offices are at No 37 PARK Row, and not at No 39. Our reason for making this announce ment will be made to appear by reference to a notice pub lished on page 172, last number, under head of "Police Intelligence."

#### SPECULATIONS ON THE FUTURE.

The able Editor of Engineering follows up a review of the more recent achievements in the arts with an outline of those which seem to be indicated as next in order. Farming must become a branch of engineering, with its recognised professors and professional authorities, and advanced means of improvement. Little or no waste land must be left in England. Be sides steam plowing, underdraining, sanding clay and claying sand, and sewage irrigation, the agricultural engineer is to saturate the soil with carbonaceous and nitrogenous elements by penetrating it with the products of the combustion of slack coal led through the land in flues. Land will yet be made to possess almost unlimited power of production.

We must dismiss the lumbering system of "trains" for high-speed traffic, and resort to a single vehicle combining engine, tender and carriage, in which fifty passengers may go at an average rate of sixty miles an hour at moderate cost, and with but forty or fifty tuns of total weight in motion. (The obstacle to rapid traveling on railroads at present, is the great weight and unsteadiness of the vehicles, involving an enormous waste of power and increase of risk at high speed). As for goods traffic, except express freighting, we must go back to and modernize water carriage, penetrating all parts of the country with a water system, of rivers and canals, for steamboats of 250 tuns burden. A new class of ocean steamers must be had, 500 to 600 feet long, twin-screwed, and driven at the rate of 16 miles an hour, making the Atlantic passage in an average of eight days. The only requisites want ing to success in such steamers, are a full line with regular and frequent departures, and a profitable reduction of fares. A single ship like the Great Eastern can never be filled up, because nobody wants to wait for her to the end of a month or six weeks, when inferior steamers are sailing every two or three days.

In regard to motive power, thousands of readers would be tonished if it were now published *who* has said that the day

rolls without any other working whatever!

In warfare, the day of piston shot and gigantic guns is coming. A 20-inch shot will be fired from a 40-inch gun; a shot of a tun weight, with an initial velocity of 1,600 feet per second from a charge of 450 lbs., with but little greater destructive strain upon the metal of the gun than in the old fashioned cast-iron ordnance, and with an effect of ninety-million foot pounds, sufficient to punch a 20-inch hole in a good wrought iron plate 28 inches thick, and to go through any now existing iron-clad like a wicker basket! There are (says the writer) clear and demonstrable principles on which such guns may be constructed. In the field also, great changes are before us, not only in rifles but in bullets, in which the explosive principle is yet to be applied with all its terrible efficien-

#### THE RIGHTS AND WRONGS OF THE PATENT OFFICE.

The Report of the Commissioner of Patents, which we re publish in this paper, is important enough and short enough to be read by everybody, and we could especially wish it read by every member of Congress. Eloquence could add nothing to the almost pathetic facts which make up this unadorned statement, or one would be tempted to wish the Commissioner had taken the opportunity to urge the just complaint of the Inventors more at large. In the first place, there is the tabulated history of the institution, in figures, for thirty years. And what does it show? Why, that the Inventors of the country, wealthy only in genius and enthusiasm-"poor, but making many rich"-have built up unaided this national monument, illustrious already in other lands, out of their own pockets have largely overpaid all its expenses and erected a magnificent building for its use, and at this day, with a surplus of \$264,125 of their money in the hands of the Government, their important business lies neglected month after month, with fees pre-paid and interests often perishing by delay-because other departments have taken possession of the Patent Office building and crowded its legitimate business almost out of it, in a stifling corner where it cannot be transacted.

And this injustice and cruelty are aggravated every day with the increasing activity and beneficence of the inventive genius which is thus encouraged (!) by the United States. The cash received from inventors last year amounted in round numbers to half a million dollars : the application fees exceeded those of 1865 by nearly fifty per cent, while the caveat fees exceeded by nearly two hundred per cent, and the total receipts by more than forty-two per cent! At the present rate it is calculated that the applications the present year will rise to TWENTY THOUSAND. How is the business to be done? Without prompt provision for more room and force it cannot be done.

The plain question is : Gentlemen of the Senate and House of Representatives, do you intend to TAX INVENTION, and that retrospectively, for the benefit of the general treasury, or do you intend to give that great element of public welfare simply free and fair play, on paying its own expenses? But taxed or untaxed, inventors claim at least the common rights of men-that when services are agreed on and paid for, they shall be performed and not neglected. Name your price, gentlemen, but in the name of common honesty let the work be done.

### MISTAKEN ECONOMY AND POOR MATERIALS.

Every successful manufacturer, particularly the builder of machinery, well understands that it does not pay to employ poor material any more than to turn out poor workmanship; yet it is too often apparent that men will jeopardize their reputations as workmen by using materials whose only advantage is a slightly reduced cost. In machinery this practice is reprehensible, for not unfrequently life as well as property is at stake, and not always is the end desired-diminished cost -reached, the poor material sometimes being really no cheaper than a better quality. The saving effected by the use of cast iron crank shafts and connecting rods on a small steam engine is very slight, while the danger of fracture and disaster is great. Strength, lightness, proportion, and durability are all sacrificed to the saving of a few cents or dollars. Even the reputation of the builder is risked and his character impaired for this paltry consideration.

A few days ago we saw a turbine wheel the upper boxes of which were held against the vertical shaft by wedges of cast iron. These wedges were perhaps ten inches long by two in proportions far below the "smelling" point, and this, and a half wide and one inch thick at the heavy end. Certhat it may be the true excitant of animal life. tainly they cost a trifle less than they would if forged from

tents of a crucible of melted steel between a small pair of pursue this plan even when a trifle of the first cost may be saved. Sooner or later the wares of such workmen become a drug in the market, while the conscientious manufacturer will in time build up a reputation which will prove of more value to him than his money capital.

The market is full of miserable counterfeits "made to sell." So-called plated ware, revealing the base material before the gloss of newness has disappeared; brass jewelry, corroding at the first touch of moisture; tin ware, thin as vanity and soon eaten through and through; wooden ware gaily painted with evanescent water colors to go at the first handling; indeed, so common has become the practice of employing poor materials. that it is absolutely difficult to obtain a good article, as tin ware, for instance. Surely a reform is needed, and he who will in any of these departments of industry manufacture and put into the market a really good article at a fair price and profit, will find a return in the support of an appreciative and humbug-ridden public.

" OZONE."

This is one of the comparatively recent articles in the repertory of science, having been introduced thereto only about twenty-five years ago. As its name is more and more frequently occurring in chemical notes and disquisitions, to the mystification of most persons not professionally read in such matters, it has seemed good to us that the lay readers of the SCIENTIFIC AMERICAN should not be any more mystified in the matter than are the savans; and that is undertaking to give them only a very little knowledge indeed, with perhaps a slight addition of plausible conjecture.

That which may be said of this important but obscure substance, is included under three divisions-its history, its nature, and its uses. It was discovered by Schönbein, who named it from the Greek participle ozón, smelling, by which property it first announced itself to us. The peculiar odor, like sulphur or phosphorus, attendant upon a copious evolution of electricity, natural or artificial, had been observed to be attended also by certain chemical effects, such as the decomposition of iodide of potassium. In 1840, Schönbein announced that precisely the same evidences of a mysterious chemical agent appeared at the positive pole of the battery (if of platinum) when water was decomposed by electricity, and moreover that he had intercepted the agent and confined it in a bottle. Ten years later, he had discovered that it was evolved in the slow combustion of phosphorus and of ether, and might be detected in the atmosphere as the result of electric changes. Faraday took it up, and subjected its supposed properties to a strict test by first passing it through a solution of potash to arrest any possible acid which might have been the chemical re-agent, and finding the chemical effect still the same, established its distinct character beyond suspicion.

We will describe the usual test, by which any one may measure the indications of ozone in the atmosphere at a particular locality or season, and thus obtain important evidence, perchance, on the question of salubrity. A strip of soft unsized paper, or muslin, after being starched in the common way, is dipped in a solution of iodide of potassium. No substance common in the atmosphere, except ozone, attaches itself to potassium energetically enough to break its union with iodine. But wherever the test paper is exposed to the influence of ozone, the potassium is attracted and united to the latter, so that the iodine is set free, and its native violet color appears in the starch, which first turns brown, and on being moistened shows different shades, from pinkish white and iron gray to blue, according to the amount of ozone in action. A standard chromatic scale, covering ten degrees of color, has been made, with which the tints of the wetted test paper may be compared, and the relative proportions of ozone in the atmosphere thus measured.

The wonderful delicacy of this chemical action is realized by considering that the characteristic odor is perceptible when the air inhaled contains but  $\frac{1}{50000}$  part of ozone, and yet the four lower shades of the test, at least, are obtained from the ordinary odorless atmosphere! This effect from such inappreciable quantities suggests also the marvellous power of the agent, which impresses us still more forcibly on finding that (if we may credit a statement we have seen) an intermixture of  $\frac{1}{5000}$  part of ozone in atmospheric air renders it quickly fatal to animals breathing it. To the human respiratory organs it is highly irritating, and produces catarrh, with its presence in all wholesome air, seems to intimate

of steam are already numbered, and that hot air is to become the great motor (pending the subjection of electricity to the yoke).

Probably few have formed any conception of the immense change in building which is to follow the recent perfecting of artificial stone. It has been exposed to every conceivable trial, by boiling, freezing, acids and foul gases, with some four years practical use, and appears to be unalterablean almost incomparable stone, in all the artistic forms and colors that may be desired, at a cost less than that of brick. Hydraulic elevators are referred to as destined to supersede the use of stairs, to a great extent and to a vast saving of weary, slow and unprofitable toil.

One of the grandest improvements that must now be imminent, is the perfection and general adaptation of the Bessemer process, for the conversion of all kinds of iron direct from the blast furnace into bars and castings of steel, with mechanical treatment of whatever character in the melted condition. Mr. Bessemer himself has made excellent tin plate sheets, which would fold like a newspaper, one fold across another. without cracking at the corner,-merely by pouring the con-

wrought iron, but in moving the machine one of them had To our second inquiry-what is it ?--chemistry as yet anbroken off and probably the other would follow on the next swers vaguely. At first it was supposed to be a new element, removal. The purchaser would be compelled to replace them afterward a superoxide of hydrogen, and it has been settled by forged wedges or wooden ones, which really would be but lately that oxygen is another of those substances, as carpreferable to those of cast iron. The shafts of grindstones for bon and boron, which exist in a trinity; ozone being one extreme, antozone the opposite, and the common form of shop and farm use may be well enough, if properly proportioned, made of cast iron, but who would not be willing to oxygen, the mean. In the peroxide of barium, for instance, pay more for one forged from tenacious wrought iron? Many it is found that the metal has been oxidized or rusted by who purchase such articles do not know the difference beozone; while in the peroxide of manganese there appears tween wrought and cast metal, and it is these who are imevidence of antozone, or an oxygen which acts differently posed upon. Their confidence in the dealer or the maker from both that combined with barium and that found in once shaken, they shun them thereafter, and then the maker air or water. The most remarkable indication of the naor seller suffers. ture of this element, is the fact that pure dry oxygen is

Undoubtedly there are many cases where cast iron is fully entirely converted into ozone by a silent current of electricity, and then, by a continued application of electric sparks, or by equal to wrought, where either may be used, but the practice so common of substituting the inferior material for that best a moderate heat of 450 to 500 degrees, it is entirely re-converted to oxygen; as indeed it may be, in whatever manner adapted to the work to be done is carried to a ridiculous extent, sometimes the extra work on the inferior article making it has been produced.

Finally, what are its uses? It is oxygen par excellence: its cost fully equal to that of the better material. There can be no true economy in this, and neither is it good economy to that king among elements which subdues them to the purposes of nature and life, exalted by electric force to a hight of causes it to be thrown back and shortened vertically and aggressive energy which consumes decay and corruption, and seems to attack the sensitive tissue in living organisms with a stimulating power that imparts through every organ the sense of refreshment and invigoration attendant upon the "clearing [ozonizing] of the atmosphere" by a thunder storm. Its gradual disappearance from the atmosphere marks the approach of malignant epidemics, such as Asiatic cholera, and its appearance is the signal for their abatement. Dr. Moffat's observations of the ozone in the atmosphere before and during the cholera epidemics of 1853 at Newcastle and 1854 at London, established these coincidences with the greatest precision. The south wind that springs up at length, after such a stagnant and sickly season, and brings what we call purifying thunder showers, is proved to be an ozonized wind, and directly the starched paper in the wind feels the action of the liberated iodine and begins to change color, the epidemic begins to abate.

The putrid matter that may be collected from the exhala tions of animal or vegetable decay, a very little of it, will kill a dog. The only conceivable way to neutralize this poison in its aëriform state (at least, without suffocating all creatures that breathe) is to oxidize it by the wonderful energy of an imperceptible ingredient of ozone. Its action, when it comes on the life-giving wind, is instantaneous, universal, and complete. The air of regions proverbially healthy, as highlands and seacoasts, and wherever the circulation of the atmosphere has freest course, is found to be the most abundantly charged with ozone. Its presence gives the night air its stimulating power, so much courted by writers and lovers of pleasure. The exhilarating breath of winter is laden with it above all seasons of the year except that of May; and autumn, when all nature begins to decline, parts with the ozone until its minimum is reached in cheerless November. What shall we do to woo back this Life-Angel, in the time and place of mortal need? We know how to warm a cold place, light up a dark one, moisten a dry one, fertilize a barren one, and provide ourselves in a thousand ways against defect or excess of the elements, and must advancing science still leave us dependent helplessly on the movements of nature for vital air?

#### -VOLUNTARY POLICE ASSOCIATION.

The Society for the Prevention of Cruelty to Animals has in directly extended its beneficence to a class of creatures whom railroad men at least appear to regard as strictly within the scope of its terms-the animal Man. The bill offered by the society to the legislature of New York, forbidding two-horse omnibuses to carry more than twelve, and two-horse cars more than twenty-four passengers, is a measure of mercy to man and beast.

We hope this kind of good work may go on, and branch into various development. Even in strongly governed European countries, it is found that many outrageous abuses, not directly taking life or property, can be brought to the bar of justice only by voluntary police association. In this country we are full of such abuses. We are strangers to the sensations associated with clean and orderly streets, unobstructed sidewalks, regulated and responsible public service, from government down to common carriers, and a hundred other things which older governments recognize among the ends of their existence, and "subjects" expect as their unquestioned right.

The London Street Reform Society has just issued its pros pectus, proposing to collect and publish facts, expose abuses, agitate reforms, enforce and improve existing regulations, and take a general oversight of street arrangements, vehicles traffic and sanitary matters. Such a society would find a magnificent field of public beneficence in the city of New York. We have our Citizens' Association, it is true, which has done and is doing incalculable good : but there is only too much room for others of less general character, besides the humane society to which we at first alluded. It seems evident that henceforth voluntary associations for public improvement and reform are to be the medium for the public spirit of our more thoughtful and influential citizens. They owe a participation in local public affairs, both to themselves and the public, and happily this way of getting at it is as effective as it is personally unobjectionable. Through such mediums they constitute themselves a "third house" to the legislature, and at the same time a third arm to the executive.

We should like to see an able, influential, deliberative and esolute street-reform society. Such a body might examine

widened horizontally, while its combustion is intensified, its brilliancy hightened, its smoke consumed, and its vibrations grow more violent-that is, become coincidently accelerated and shortened—as the velocity of the jet is increased by pressure, until they produce a roar. As the velocity further increases, the roar rises in pitch, and the vibrations are so intensified as to render the flame comparatively fixed and steady. If the jet be confined in a tube or lamp chimney, its velocity relative to the air is increased by the draft of the air through the tube, and the effect is in some respects similar to that of pressure, but its vibration may be so modified as to produce a tense, defined or musical sound. This naturally seems to be the result of embodying the vibration (so to speak) in a fixed and firm medium, the tube, from which it is given in definite and uniform waves to the external atmosphere. But the experiments of Prof. Tyndall suggest that the reflection of the vibration from the tube to the flame is the essential means, operating to re-inforce as well as to steady the primary vibrations to the sounding pitch: while the length of the inclosure gives them length, as well as a longitudinal current and impetus (as in the discharge of a shot through a tube) to sustain their passage or rather prolongation through the air. The evidence is this-and here is the fact of which Prof. Tyndall's curious experiments are phenomena-than the vibrations of a flame are re-inforced by coincident vib s ons from other sources, as musical instruments and other onorous objects, receiving an increase of energy which is manifested alike in the volume and sound of the flame. For instance, a jet in a tube, which is not up to the pitch of sonorous energy by itself, may be instantly re-inforced in its vibration either by the right note from any foreign substance or by changing its position in the tube, at once begins to sound the same or a harmonious note, and when thus started will continue to sound. At the same time, the extension of the flame is contracted by the re-inforced vibration, in a similar manner as by increased pressure, and sudden, i. e. short sounds, produce the short effect called a start or jump, in the flame. We quote the further effects exhibited in Prof. Tyndall's late lecture :--

lecture :--Pass a steadily-burning candle rapidly through the air, you obtain an in-dented band of light, while an almost musical sound heard at the same time announces the rythmic character of the motion. If, on the other hand, you blow against a candle flame, the fluttering noise produced indicates a ryth-mic action. When a fluttering of the air is produced at the embouchner of an organ pipe, the resonance of the pipe re-inforces that particular pulse of the flutter whose period of vibration coincides with its own, and raises it to a musical sound. When a gas flame is introduced into an open tube of suitable length and width, the current of air passing over the flame produces such a flutter, which the resonance of the tube exaits to a musical sound. Intro-ducing a gas flame into this thrid tube three feet long, we obtain a note an octave deeport the pitch the relevance of the ubmet show the other musical note; introducing it into a tube six feet long, we obtain a note an octave deeport the pitch of the outer depending on the length of the tube. Introduc-ing the flame into this thrid tube, which is fitteenteet long the sound assumes extraordinary intensity. The vibrations which produce it are sufficiently power ruit to shake the pillars, floor, seats, gailery, and the five or six hundred popile who occupy the scats and gallery. The flame is sometimes extinguished by its own violance, and ends its peak by an explosion as loud as a pistol shot. The vibrations consist of a series of partial extinctions and revivals of the flame. The sling flame appears continuous; but if the flame be re-garded in a mirror which is caused to rotate, the images due to the revivals of the flame are separated from each other, and form a chain of flames of great beauty. A time may be employed to detect sonorous vibrations in air. Thus, in

ity Ties own Violates, and end its pieled yan explosion as lond as indeed abot. The violations consisted a sense of partial exituations and revivals of the fame. The singing fame appears continuous; but if the fame be re-garded in a mirror which examed to colate, the humans due to revival of the tame. The singing fame appears continuous; but if the fame be re-garded in any be employed to detect sonorous violations in a family of the sense of the same of the sonorous violation in a family of the sense of the same of the sonorous violation in a family of the sense of the same of the sonorous violation in the sint. Thus, in due of slightly incented through the friction of the sint of the lock is now sounded, and instantly this banu breaks up into a series of distinct mages of the fame. In this giases tube outcome inclusions (e.g. a fame is sounding : 1 in the bang as right angles to the axis of the tube. The sish-tail fame instan-ity emits a miscal note of the same of the single right angles of the exist and the same of the same of the single right angles of the note appends on the distance of the slift from the fame. Before you low burns a birght fame from a sink-tail lumper. I may shout, the note appends on the distance of the slift from the fame instandly stars. A knock on the table causes the two half fame in the outper of an i. I that the rwo side-flames disappear when the whistle is sounded, and a central to gap of use burns a birght fame from a sink-fame the outper of an i. I that the rwo side-flames disappear when the whistle is sounded, and a central to gap of the single right fame in the single from a fame in the outper signific ture of the same provide stard, frame in the sill not a strend the provide disard strend y fame. If a guite mean shift to a bars wing burner, I obtain the broad strend y fame. If is guite meansible to the enhances but it is still head strend y fame. If is guite meansible to the enhances but it is still head strend y fame, is the sinter of the enhances but it is still head



**ISSUED FROM THE U.S. PATENT OFFICE** FOR THE WEEK ENDING MARCH 5. 1867. Reported Officially for the Scientific American.

PATENTS ARE GRANTED FOR SEVENTEEN YEARS, the following eing a schedule of fees:-

Dn filing each Caveat
Un filing each application for a Patent, except for a design,
On issuing each original Patent
Dn appeal to Commissioner of Patents
On application for Reissue
On application for Extension of Patent
Un granting the Extension
On filing a Disclaimer
On filing a Disclaimer
On filing application for Design (seven years)
On filing application for Design (seven years)
In addition to which there are some small revenue-stamp taxes. Residents
of Canada and Nova Scotia naw \$500 on application

Pamphlets containing the Patent Laws and full particulars of the mode of applying for Letters Patent, specifying size of model required, and much other information useful to inventors, may be had gratis by addressing MUNN & Co., Publishers of the SOLENTIFIC AMERICAN, New York.

62,517. -Apparatus for Washing Fibrous Substances.

62,017.—APPARATUS FOR WASHING FIBROUS SUBSTANCES. —William Adamson, Philadelphia, Pa. First, I claim the use for washing fibrous material of two troughs and ore supply of water, which first passes into and through the trough where the last washing is conducted, and thence into the trough where the first wash-ing takes place, all substantially as set forth for the purpose specified. Second, The adjustable pipe, I, arranged for the withdrawal of the dirty water from the trough beneath the perforated shield, F, substantially as de-scribed.

cribed. Third, The trough, B, with its rollers, P. Fourtn, The combination of the said rollers, P, with the endless band, T, of slats Fifth, The endless band, T, in combination with the rollers, y y.

62,518.-SAND EMERY AND OTHER LIKE PAPER.-William

Adamson, Philadelphia, Pa. I claim sand or emery paper saturated with a solution of grim elastic or gutta per cha and naphtha, or other equivalent solvent, and for the purpose described.

62,519.-PEAT MACHINE. - Edward Atkinson, Brookline,

Mass. First, I claim the combination of plowshares, a, cutting blades c, and coni-cal screw, constructed and arranged to operate substantially as and for the purpose set forth Second, The yielding or expanding outlet or delivery tube, arranged to operate substantially as and for the purpose set forth.

62,520.-BUTTON-HOLE SEWING MACHINE.-W. B. Bartram,

62,520.—BUTTON-HOLE SEWING MACHINE.—W. B. Bartram, Norwalk, Conn. First, I claim reciprocating the plate, E, on a straight line, at right angles to the line of movement of the forward feed by means of the switch cam, A, switch, B, and jog bar, D, constructed, arranged, and operating as and for the purpose set forth. Second, In combination with the sewing mechanism of a "Wilcox and Gibbs" sewing machine, the switch cam, A, switch, B, arm, C, jog bar, D, or their equivalents, and the plate, E, for the purpose set forth. Third, The combination of the switch cam, A, switch, B, switch bar, C, and jog bar, D, substantially as and for the purpose set forth. Fourth, The combination of the switch, B, and jog bar, D, shoulder, I, and set stop screw, H, or its equivalent, for the purpose set forth. Histud, L, or their equivalents, for the purpose set forth. Sitch, The feeding dog, O, pivoted to the feed bar, as des 'thed, in combin-ation with the reciprocating plate, E, substantially as and for the purpose set forth. Seventh, The guide plate, U, in combination with the strategies of the seventh.

Seventh, The guide plate, U, in combination with the straining slide, W, and the serrated plates, V V', substantially as and for the purpose set forth. 62,521.—Composition for Building Material.—Sylvester

Bissell, Hartford, Conn. Iclaim a composition for building materially as and in the proportions described.

62,522.—FEED RACK.—John W. Blanchard, Rutland, Wis. I claim the arrangement of the board, n, for conveying the feed, and the roof boards, o and p, opening in the manner described, in connection with the rocks, e and f, and trough, g, for the purposes described.

62.523.—BARBER'S CHAIR.—N. W. Bonney (assignor to him-

self and O. Davis), Lewiston, Me. Ielaim the frame, b.c, having the arm, h, projections, e, and pivots nipon which the same is made to swing, as described, in combination with the spring, g, constructed asset forth, all arranged and applied in the manner and for the purpose precified. purpose specified.

purpose specificd. 62,524.—HORSE RAKE.—William L. Bostwick, Ithaca, N. Y. First, I claim the combination of the three-forked lever, I, connecting rod, H, and hand lever, G, substantially as and for the purposes set forth. Second, I claim the pressure bar, F, provided with the hanging staples, P, three-forked lever, I, connecting rod, H, and hand lever, G, all arranged and operating materially as and for the purpose set forth.

62,525. - HAND-PEGGING MACHINE. - J. Hamilton Brown,

62,525. — HAND-PEGGING MACHINE.—J. Hamilton Brown, Watertown, Mass.
I claim, First, Operating all the moving parts of the machine, as well as the matine itself, when periodically fed along or over the shoe, irom a single can shart, by which said movements are timed and regulated, substantially in the manner and for the purpose set forth.
Second, So combining and arranging an awl and peg driver as that both shall operate in a vertical line without lateral motion, and through separate holes in a nose piece at the base of the machine, and at separate times, by means of eams and springs, so arranged that the greatest resistance or force of the separate springs shall not be exerted at the same time, substantially as and for the purpose herein set forth.
Thind, Feeding the machine over the shoe, and cutting off the peg from the strip or bolt of the peg wood by one and the same vibrating instrument, so that these two operationsmay be perfectly timed and regulated as and for the purpose set fortil.
Pourth, The feeding mechanism for moving the machine over, on, or around with separate holes for the *swl* and peg driver, passes, in combination with a ployted lever and point working through the awl hole to draw the machine at lever and point working through the awl shall ald in bringing the feeding foot close to the sole, and thill risin, so that the force exerted in withdrawing or raising the awl shall ald in bringing the feeding foot close to the sole, and the sing of the peg driver descends substantially as described.
Sixth, The arrangement by which the feeding of the machine along the sole substantially as described.
Sixth, The arrangement by which the driving of the peg driver descends substantially as and for the purpose set fortit.
Seventh, The arrangement by which the driving of the peg driver descends substantially as and for the purpose set fortit.
Seventh, The arrangement by which the driving of the peg tabox the surface of the sol

the subject of street franchises from top to bottom-from the highrailwaymen who claim to own the roadways in fee simple, down to the packing-box gentry, auctioneers, hucksters, builders, ash-boxes, etc., that maintain their "nine parts of the law" by immemorial custom on the sidewalks. Who knows but that the popular and legislative mind might in time be educated up to the principle that highways and all their appurtenances are naturally public property and must ultimately be free to all, for their proper purposes and there fore for no other?

#### Influence of Sound upon Flame.

Prof. Tyndall's recent experiments upon "sounding and sensitive flames," to which we referred last week, open a very interesting line of inquiry. Every one may have observed that a slack current of incandescent gas goes up from its outlet in slow combustion and smoke, with a diminishing diameter and a sluggish, wavy vibration, to a considerable relative hight, not apparently obstructed by the resistance of the atmosphere. On the other hand, a jet of the same gas under pressure impinges upon the atmosphere with a velocity which parts iron, 55'33 parts copper, and 41'S parts zinc

AN ALLOY which exhibits a golden yellow color, is readily forged like iron, and easily worked by the file, consists of 406

62,526.-TOILET GLASS.-Robert H. Brown, Detroit, Mich Antedated Feb. 20, 1867.

I claim the combination and arrangement of glass, 3, the folding frame, 2, and the folding glass, 1, operating as and for the purpose specified.

62,527.-METALLIC STUFFING BOX PACKING.-Joseph F.

52,521.— METALLIC STUFFING BOX FACKING.—JOSEPH F. Chuse, Litchfield, Ill. First, I claim the packing, b, and its enclosing casing, b2, when constructed substantially as and for the purpose set for h. Second, The combination and arrangement of the packing rings, b and b2, and the spring, c', substantially as set forth. Third, The packing rings, b b2, in combination with enclosed perforated casing, B, substantially as set forth. Fourth, The packing rings, D D', when constructed and arranged substan-tially as set forth.

62,528.-TWINE CUTTER.-James Madison Clark, Chester,

Conn. I claim the knife, K, in combination with the tongue, I, and spring, S, for the purpose herein set forth.

62,529.-WASHING MACHINE.-H. C. Covert, Fayette, N. Y.

Antedated Feb. 23, 1867. Iclaim, in combination with the rubbers, B C, having opposite reciprocat-ing motions, and having plane rubbing surfaces, the arrangement of the jointed arms, a h, and levers, k, made to be inserted or removed from the box at pleasure, by means of the bearings, n, and buttons, o, the whole ar ranged and operating as herein set forth

## Scientific American.

62,530.—PAPER CUTTER.—Cyrus Cropper, Cincinnati, Ohio. First, I claim the knife operated laterally to and fro at the same time it is descending, by means of a cam or eccentric working in a slot in one end of the knife bar, substantially as and for the purpose herein set forth. Second, The rack and pinion for the purpose of drawing down and raising the knife, substantially as herein set forth. Third, The adjustable joint, a, in the rod, O, for the purpose of regulating the position of the knife, C, substantially as herein set forth.

62,531.-CLOCK ALARM.-John Decker, Sparta, N. J., assign-

or to himself and Charles W. Wardwell, Brooklyn, N. Y.

Antedated March 1, 1867. I claim the spring with cylinderattached, in connection with the cord and weight, all arranged so as to be capable of being applied to a clock to operate substantially in the manner and for the purpose specified. 62,532.-DOOR FASTENING.-John Decker, Sparta, N. J., as-

signor to himself and Charles W. Wardwell, Brooklyn,

N. Y. Antedated Feb. 20, 1867. I claim the door fastener herein described, the same consisting of the rod, A. spurs, a a', semi-circular continuation, B. continuations, C and D, con-structed and operating substantially as described for the purpose specified. 62,533.-BUCKLE.-Thomas B. De Forest, Birmingham, N. Y. I claim the combination of the clasp, B, constructed with the slot, d, and bar, f, with the frame, A, when the clasp, B is above and the bar, f, below, or vice versa, so that the strap or band drawing against the bar, f, draws the clasp, B, upon and so as to hold the strap, substantially in the manner herein set forth.

62,534.—FRAME FOR SUPPORTING STOVES ON VESSELS.—A

M. Duburn and J. Keith, Chicago, Ill. We claim the combination of the standards, B, suspenders, C, platform, E, and arms, H, substantially as and for the purpose set forth. 62,535.-SNOW SCRAPER FOR LOCOMOTIVES, ETC.-C. C. El-

liott, Esconawba, Mich. J claim the springs, C, arm, D, and notched bar, E, and spring, F, in combin ation with the scraper-carrying shaft, B, when applied and operating substan-tially as described for the purpose specified.

62,536.-ATTACHING STOPPERS TO BOTTLES-John J. Echle-

man (assignor to himself and James Riley), Philadelphia, Pa. Antedated Feb. 16, 1867.

I claim an expanding or elastic ring, D, and a chain, a, in combination with the stopper, B, substantially as and for the purpose described. 62,537.-MACHINE FOR CLEANING AND PURIFYING BONE

BLACK.-R. Ticken and F. L. Williams, Philadelphia, Pa.

I a. First, We claim the box, B, with its diaphragm screen, K, openings, g and d, in combination with the blower, E, and trunk, I, when constructed and ar-ranged substantially as described. Second, We claim the dust-collected boxes, M and N, constructed and ar-ranged substantially as described. Third, We claim the combination of the blower, E, diaphragm box, B, trunk, I, and collecting boxes, M and N, constructed and arranged substantially as

62,558.—FILTER.—Henry Flad, St. Louis, Mo. I claim my improved filtering apparatus, constructed of a removable feed tube, c, and included or convided supporting plate, b, a removable feed reser-voir, B, and outer inclosing vessel, A, combined and operating substantially in the manner herein set forth. I claim also the combination of a check valve, c1, chain and supporting bar, c2, with the upright feed tube, c, of a self-feeding filtering apparatus con-structed and arranged substantially as herein described. I claim, also, syphon, d, and hoat, z, in combination with feed tube, c, of an improved filtering apparatus, constructed and operating substantially in the manner herein set forth.

62,539. - ICE CRUSHER. - F. F. Fowler, Upper Sandusky

Ohio.

I claim an ice crusher composed of a box, with holes or openings in its bottom, formed by transverse ribs, a follower, guided to work tuerein, and a lever to operate said follower, the whole being combined to operate substan-tially in the manner and for the purpose herein described and represented. 62,540.-CRESSET OR BARREL HEATER.-William B. Geddis,

62,540.—CRESSET OR BARREL HEATER.—William B. Geddis, Rochester, N. Y.
First, I claim the cresset stove, A, having an air chamber, B, flues, c c, and supply pipe or pipes, b b, for giving the sides of the stove a uniform heating power, in connection with a single smoke pipe, I F'S'2'E'F, f, or e, E'F, f, or both, substantially as and for the purpose herein set forth. Second, in connection with the stove, A, the barrel cover, H, and adjustable pipe, F3, constructed in one piece, and making suitable connection with the section, I, and pipe, F2, substantially as and for the purpose herein specified. Third, the stove, A B, b c c, pipes, E'F'' F2 E5, f, cover, H, and counter balances, K K, all constructed and arranged substantially in the manner and for the purpose set forth. Fourth, The construction and arrangement of the pipe, F F', F2, and F3, in such a manner as to perform the double office of a smoke pipe and crane as herein set forth.
62 541 — CHULD'S SLEUT Adolph, H. Glose, Philadelphia

62,541.-CHILD'S SLEIGH.-Adolph H. Gloss, Philadelphia,

Pa. I claim a board or platform, A, having two parallel runners, in combination with the arms, D D, and their blades, e e, when the latter are inclined as de

62,542.-NUTMEG GRATER.-John A. Hooper, South Berwick Maine.

I claim the combination of the reciprocating cylindrical grater, B C, pro ided with flanges, a a, the holder, A A', the follower, F, and spring, m, when onstructed and operating substantially as and for the purpose specified. 62,543.—Spring for CARIAGE.—John M. and Eugene Ingold

62,940.—SPRING FOR CARLAGE.—John M. and Edgene Ingold, Alleghany, Pa. First, We claim making elliptic or ellipsoidal springs of one or more leaf or leaves, each leaf extending all around the springs, until its extremities nearly or quite touch each other, so as to form an unbroken curve around the ex-tremities of the major axis of the ellipse, and thus dispense with the welding of the leaf or leaves, substantially as hereinbefore described. Second, The arrangement of the eaves of an elliptical or ellipsoidal spring, consisting of two or more leaves, and constructed as hereinbefore described, without welding, so that the joint at the extremities of each leaf of the spring shall be lapped or curved by the next contiguous leaf of the spring, the joints ot the leaves being alternately placed at a near one or other of the extremi-tes of the inner axis of the ellipse, substantially as and for the purposes hereinbefore described.

62,544.—Switch.—Judson F. Jones, Washington, D. C.

I claim the combination of the switch lever, F, cog wheel, E, cogged bar D, with incline, d, gravitating locking bar, K, removable key, J, and trigger L, operating as described and represented. 62,545.—DOOR LOCK—Frank F. Landas, Lancaster, Pa.

62,545.—DOOR LOCK—Frank F. Landas, Lancaster, Pa. First, I claim the two-legged twin bolts, one upon the other, held by a pivot, F, each having a raised flange, C and D, and projecting feet, x and y, and c and a, in combination with the double acting spring, e, all arranged in the manner and for the purpose specified. Second, I also claim the gnard chamber, j j, surrounding the keyhole, with its perforsitions, for the hexded pins, z, in combination with the flanges, c and D, on the lower leg, of the twin bolts, arranged and operating in the man-ner and for the purpose specified. Third, I also claim the twin bolt fastener or lever, U, in combination with the prolonged flange, D, on the lower twin bolt, when applied in the manner and for the purpose set forth. Fourth, I also claim the tastener of the key, N, with its projecting pins, n, n, in combination with the headed pins, z, and guard chamber, J j, all ar-ranged and operating in the manner specified.

62,546 .- Method of Tempering Circular Saws .-- John

Lippincott, Pittsburg, Pa. First, Iclain a platform forsustaining circular saws above the floor of the empering furnace, constructed to support by contact the central portion of the saw, only thus leaving the marginal portion of the saw free from con-

Second, I claim the cap, E, in combination with the box, C, and screw thread, as substantially described. Third, I claim securing the hub to the box, C, by means of caps, A and E, when one of said caps is rigidly attached to the box and the other adjustable substantially as described. Fourth, I claim constructing the cap, "A," with one or more of its ribs hol-low, for the purpose of introducing oil to the spindle, substantially as de-scribed.

62,552.-UNITING SCYTHE AND SNATH.-David W. Marston,

Lebanon, N. H. I claim a straight scythe shank when the said shank is connected to the

I chain a straight seyine shahs when the shah stank is connected to the heel of a snak by means of the transversely recessed and slotted plate, A, the shanked ferule, B S, the pivot bolk, C, and the holding bolt, D, substan-tially in the manner herein represented and described. I also claim the combination of the transversely recessed and slotted plate, A, and the shanked ferule, B S, with each other, and with the heel of a snath, by means of the pivot bolt, C, and the holding bolt, D, substantially in the manner herein represented and described.

62,553.—SPIKE MACHINE.—William W. Martin, Alleghany City, Pa. First, I claim the slide clamps, i and i', when used in combination with the

First, I claim the slide clamps, 1 and r, when used in combination with the dies, 2, on the roll, B, as herein cescribed, and for the purpose set forth. Second, The friction roller, e, when used in combination with the slde clamps, i and 1, as herein described, and for the purpose set forth. Third, The flanges, J and X, on the roll, C, when used in combination with the roll, B, and slide clamps, i and i', as herein described, and for the purpose set forth.

62,554.-HOOK AND EYE .- James B. Martindale, New Castle, Ind.

Likin the hook, A, when constructed and arranged to operate in combi-nation with the eye, B, substantially as set forth. 62,555.—PENCIL POINT PROTECTOR.—George Merritt, New

62,555.—PENCIL FOINT PROTECTOR.—OCONGO BRAINS, From York City. First, I claim the metal piece, A A1A2, and the spring, B, adapted to oper-ate together upon the end of an ordinary wood peacil, substantially as and for the purpose herein specified. Second, I claim the combination of a rubber eraser, D, with the metallic portion, a 1 al 2, so as to give the proper crasive property to the exterior, and also to contribute by its contractile force to the clasping of the metallic por-tion upon the wood of the contained pencil, substantially as herein specified. Third, I claim the scalloped and flaring mouth, a b, on the wings, A1 A2, of the metallic pencil point protector, substantially as herein specified.

62.556.—STEAM ENGINE.—John H. Mills, Boston, Mass.

62,556.—STEAM ENGINE.—John H. Mills, Boston, Mass. First, I claim the combination with a series of sectional boilers, of the team cylinders, under the arrangement herein described, so that either cylinder slone, or both together, may be used with the full power of steam generated by the said boilers, or so that the smaller cylinders shall exhaust into the larger, substantially as set for it. Second, The pipe lefe connecting the two cylinders, arranged so as to pass through the combustion chamber or fire pot of the boilers, substantially as shown and specified. Third, The arrangement of the boiler, B, consisting of the bent pipe, H, and connecting pipes, c, operating together as shown and described. Fourth, The arrangement of the purposes set forth.

62,557. - DAMPER FOR FLAT IRON HEATER. - George R

Moore, Lyons, Iowa. I claim the application of the damper, D, or its mechanical equivalent to the fire clambers of heaters having an anular chamber for a fine from the fire clamber to the smoke pipe, and substantially in the manner and for the proceeding theorem is the state of purposes herein set forth.

62,558.—Apparatus for Defecating Songhum Juice and other Liquits.—Daniel B. Neal, Mount Gilead, Ohio, assignor to himself and Kingsland, Allen, & Clark. Antedated Feb. 17, 1867.

tectated reb. 17, 1867. Firstly, I claim a series of trays or shallow troughs, B, arranged with one end of each tray or trough deeper than the other, and otherwise con-structed so that the fluid fed into the deeper of the topmost trough, will find an exit at the shallow end, and so on through the whole series. Secondly, I claim the construction and combination of the trays, B, and the windlasses, C c, and C c, substantially as described. Thirdly, I claim the reservoir, D, when constructed as herein described, and combined with the trays, B.

62.559.-STOVE PIPE DAMPER.-William V. Perry, Burnett.

Wis. W 15. I claim the damper herein described, consisting of plate, A, intermediate between the flange plates, B B, provided with the revolving valve, E, the whole arranged and operating in connection with handle, F, and rod, C, sub stantially as set forth.

62,560.-COTTON BALE TIE.-Joseph W. Petty, New Orleans,

La.

I claim the combination of the two ends of an iron band, when used for banding cotton, when provided with the openings, a b, substantially as de-scribed, for the purpose set forth.

62,661.—DIRECTION LABEL.—George E. Pevey, Lowell, Mass. I claim inserting a fibrous material substantially as described, and for the purposes fully set forth.

62,562.-OILER.-F. P. Pfleghar and William M. Shollhorn New Haven, Conn. We claim the method substantially as described, of constructing oilers.

62,563.—INSECT TRAP-LANTERN.—Richard W. Pitman, West

Point, Iowa. I claim an insect trap, composed of a frame work of slats encircling a light, nd constructed substantially in the manner and for the purpose herein set

I claim, also, the combination of a water receptacle with the slotted frame work encircling a light substantially in the marner and for the purpose herein set forth.

equivalents as and for the purpose set forth. 62,585.—CDER MILL.—Levi Wilson, Springfield, Ohio. First, I claim the combination with a mill for grinding fruit and a press placed below the same, the intermediate sliding board, K, arranged to oper-ate independently of the motion of the press and sub-tantially as set forth. Second, The mill for grinding fruit and a press for the same, when the two are built with separate frames, and the mill placed over the press in such manner that the mill frame and mechanism may be moved on the press frame, connecting or disconnecting the mechanism of the mill and that of the press, substantially in the manner set forth. Third, The arrangement of the adjustable shaft, A, bevel pinion, O, wheel, N sleeves, N, screw, M, and press heads, L, substantially as set forth. Fourth, The heads, L, and beds, L, of the press when respectively con-structed with corresponding inclined faces and with open slats in each through which the juice may freely now with the action of the press, substantially as set. forth. 62,564.—FIRE ESCAPE LADDER.—M. P. Prewitt, Elkton, Ky First, I claim a fire escape ladder composed of H, shaped section, jointer or connected together by jinks, substantially as and for the purposes shown ord set forth

or connected together by HERS, SUBSCRIPTING, SUBSCRIPTING, The combination with the top section of the ladder of the com Second, The combination with the top section of the ladder of the com bined cross brace, and round or handle projecting from the face of said sec tion, as shown and described. In the complete section of the section of the ladder of the complete section of the 62.565.—BOLT AND BIVET MACHINE.—John C. Reed (assignor

62,565.—BOLT AND RIVET MACHINE.—John C. Reed (assignor to himself and Samuel E. Hutchinson), Cincinnati, Ohio. First, I claim the block, R, in combination with the sliding head, Q, cam, C, and screw shanked wedge, S, arranged substantially as described. Second, The described arrangement of stationary and movable clamp jaws, G and H, cross head, I, toggle, K K k, screw shanked wedge, M, and tighten-ing nut, N, for the purpose set forta. Third, In the described combination the screw threaped heading agge, 2 the screw shanked wedges, X and II, and set set screws, v and 12, for adjust-ment of the length of stroke of the heading punch, substantially as set forth. Fourth, The arrangement of sliding head, W, knuckie, W, shiding step, 4, and vibrating shoe, 7, substantially as described.

62,566.-MACHINE FOR GRINDING METAL PLATES.-ASA R

Reynolds, Auburn, N. Y. I claim, First, woving a bed that carries an aritcle to be faced to a grind-ing stone, upon concave ways, for the purpose of preventing the rounding off of the edge first brougnt into contact with the stone, as set forth. Second, 1 also claim adjusting a bed, at both of its ends, to the wear of a grinding stone by means of the journals and bearings, a b, at one end, and set screw, c, at the other end, substantially as described.

62,567.-MOP WRINGER.-L. F. Rollins (assignor to himself 62,590.-PISTON PACKING.-John Askwith, Chicago, Ill.

and James Nealey, Jr., Bangor, Me. Iclaim the wringer, as constructed, with cranked rod, d, the adjustable lamp, e, and connection, b, all constructed and arranged to operate substan-ially as and for the purposes specified.

62.573.—WASHING MACHINE.—Jas. Thompson, Vevay, Ind. **DESCRIPTION** AGAINST MACHINE.—J38. INOMPSON, VeVay, Ind. I claim the combination of the yielding rollers, B O, fly arms, D, treadle, F, and controlable pressure boards, H, all constructed and arranged to operate as and for the purposes set forth.

191

62.574.-Hoe.-Theodore R. Timby, Saratoga Springs, N. Y. edge, as herein described and represe ted. Second, The hook-shaped abutment, C, in combination with handle, B, and hoe, A, as set forth.

62,575.—SASH LOCK.—John B. Tinker (assignor to himself and J. L. Beazan), Buffalo, N. Y. First, I claim a sash lock having two stops, A A', with cogs or teeth, b, on one end, which mesh with corresponding cogs or teeth, c', mace in the case, C, and standing upon an incline, constructed, arranged, and operating in the manner and for the purpose substantially as herein described. Second, The combination and arrangement of the spring, D, with the stop, A A', in the manner and for the purpose substantially us set forth. Third, The combination of the projecting pin, h, made on the stops, A A', with a groove, h', made in the case, for the purpose substantially as deformed.

62,576.-HAND-HOLE PLATE FOR STEAM GENERATORS.-H.

A. Towne, Chicago, Ill. 1 claim the arrangement and combination of the T-bolt, E, hollow nut, G, and hand-hole cap, C, substantially as described and set forth.

62,577.-HOT-AIR FURNACE.-Charles W. Trotter, Roches-

ter, N. Y. I claim the peculiar construction of the radiator, e, with center partition, s, the sliding plate, p, and also the damper, w. Development of the radiator, e, with center partition, s, the sliding plate, p, and also the damper, w.

62,578.—REVOLVING CHIMNEY TOP.—Frederick Villard, Mt. Eaton, Ohio.

Eaton, Onio. First, I claim the arrangement and combination of the plate, A, construct-d substantially as described, with the rods, B, and anchors, C, when used on he masonry of a flue or chinney for the purpose of giving stability to the he masonry of a flue or chimney for the purpose of giving stability to the ame, as set forth.

62,579.—RIB KNITTING LOOM.—Benjamin Wainwright, East Boston, Mass.

Boston, Mass. I claim the combination, substantially as described, for effecting the end-wise movement of the needle frame, B, such combination consisting mainly of the ratchet, D, its, series of cans, g g, or cammed wheel, F, the lever, K, and its pawi, m, the lever, E, the connection rod, d, the spring, N, the weight P, and the arm, I, and its T-piece, M, the whole being applied to the frame, B, its carrier, C, and the loom frame, A, substantially in manner and so as to operal e as and for the purpose specified.

62,580.-MACHINE FOR SHRINKING TIRES.-Christopher H.

Wakefield, Montpelier, Vt. Iclaim the combination as well as the arrangement of the movable carri-ers, B. S. connected as described, and their operative mechanism or rods, o o, with the well-adjusting jaws, d e, cammed lever, C, and the slider, D, the whole being made to operate together substantially in manner and for the purpose as hereinbefore specified.

62,581.-APPARATUS FOR FERMENTING MALT AND OTHER

LIQUORS.—Geo. Wallace, Cincinnati, Ohio. First, I claim the water chamber, D, by which the temperature of the liquor in vats or tanks, A and B, can be regulated during fermentation. Second, The application of the two-way cock, H, by which the fermenta-tion of each vat or tank may be regulated, or it a surplus amount of gases is generated, allows it to escape through pipes, G. Third, The open tubs or vat, C, containing water, which allows the non con-densing gases to escape, yet prevents the atmosphere from getting in the vats or tanks, A and B.

62,582.-FILTER AND COOLER.-James C. Whitehill, St Louis, Mo. First, I claim the arrangement of the removable reservoir, A, having a non-conducting bottom, a, the clear water and ice chamber, K, the adjustable tube, B, the joints or coupling, C, and tube, D, the whole constructed and operating substantially as shown and described. Second, The arrangement of the chamber, K, surrounded by non-conduct-ing material, the removable filter bed, H I, the chamber, E, the tube, D, the coupling, C, the adjustable tube, B, and removable reservoir, A, a, the whole constructed and operating substantially as shown and described.

62,583.—Obtaining Oil from Paraffine, etc.— S. Lloyd

Wiegand, Philadelphia, Pa. Iclaim the process of treating bituminous substances by means of the gases as hereinbefore described or in any equivalent manner and subse-quontly extracting the oil and parafine by pressure or displacement in the manner hereinbefore set forth, and described. Irrespective of the particular form of the apparatus in which the operation may be conducted.

62,584.—Swage.—James Williams and Isaac Short, Amelia,

62,354.—DWAGE.—JUNITES IN ITTAINS and Isaac Onor i, Finitein, Ohio.
First, We claim a swage consisting of the bed plate, Λ, fixed anvil, B, movable jaws, C D, and grooves, E e F1, all arranged, and operating in the manner here in set forth.
Second, In combination with the anvil, B, and movable jaws, C D, we also claim the bars, C H, cam, I, and springs, K K K'K' or their mechanical equivalents as and for the purpose set forth.
Second Forther A and Second Forther Constraints of the purpose set forth.

Fifth, The combination of the screw, M, intermediate sliding frame' springs, and press head, L, arranged to operate substantially in the mannor and r the purpose set forth.

62,586.-ATTACHING CARRIAGE THILLS.-Thomas H. Wood, Monroeville, Ohio. I claim the key, C, springs, D, in combination with the arms, F, writs, E, and link, A, constructed and arranged substantially as and for the purpose

62,587.-BOOTS AND SHOES.-Joseph C. Adams, New London, N. H. I claim the parts, A B, supporting post, D, and shank, H, made or cast in one piece, in combination with the independent bottom plate, C, as and for the purpose specified.

62,588.-REVOLVING WAIST BLOCK .- Wm. T. Adams, Bal-

I claim the waist block sheave, E, journaled within the rotating disk, B, and projecting from its opposite faces for the purpose and substantially in the manner described.

62,589.—Adjustable Runner to be Attached to Chairs, ETC.—Alexander Adamson, Washington, D. C. I claim the construction of the adjustable metallic runners in combination with the sockets and brace rod, to be attached to a chair or small carriage for the purpose herein set forth.

I claim the ratchet piece, E, the spring, f, and the set screws, h, in combi-nation with the ring, C, as and for the purpose set forth. 62,591.-MACHINE FOR TEMPERING SAWS.-Elias C. Atkins,

set torth.

timore, Md.

tact with the platform, or with the floor of the furnace, substantially as de-		Indianapolis, Ind.
scribed.	62,568.—STEAM GAGE.—Peter Schofield, Philadelphia, Penn.	I claim the sections, H H H H H H, in combination with the sliding bar, G,
second, The iron carriage, constructed substantially as hereinbefore de- scribed, for introducing the saw plate into the furnace, supporting and ad-	I claim the detachable disk, D', its elastic diaphragm, F, and cross piece, E,	and bed, I, constructed and operated substantially as set forth.
Justing the same during the process of drawing the temper and for withdraw.	in combination with the outer casing, A, the whole being constructed and ar- ranged as described.	60 500 Westerry Mesterry The Among Thinkhampool
ing it from the turnace when the tempering process is completed.		62,592. WASHING MACHINE Ira Avery, Tunkhannock,
62,547.—Tweer.—Daniel S. Loy, Graceham, Md.	62,569.—CARRIAGE GUARD.—F. B. Shaw, Boston, Mass., as-	Pa.
First, I claim the valve, E. in combination with the weighted lower F and	signor to Silas S. Shaw, Bath, Me.	First, I claim the hollow chambered beater, B, with its adjustable rubbers,
First, I claim the valve, E, in combination with the weighted lever, F, and wing, H, substantially as and for the purpose described.	I claim a carriage guard made of india rubber, or its equivalent substance,	m, so applied that portions of the fabric may be contained within the beater while the remaining portions thereof are being subjected to the rubbing and
Second, I claim the vibrating wing, H, arranged and supported in the man- ner described, in combination with the valve, E, and blast pipe, B, as and for	as and for the purpose specified.	beating action, thereof, substantially as set forth.
the purpose explained.	62,570.—Sewing Horse.—Isaac A. Smith, of Connellsville,	Second, The rod i, arranged in a semicircular groove formed in the under
Third, In a tweer constructed as herein described. I claim the cap plate or	Penn.	side of the bottom har, h, of the beater in combination with the hollow chambered beater, substantially as herein set forth for the purpose specified.
shield, K, formed and applied in the manner and for the purpose specified.	I claim the adjustable lever, D, provided with the screw, m, and used in	chambered beater, substantiany as nerem set for the put pose specified.
62,548CLAMP FOR MAKING BROOMSH. B. Lyon and G.	connection with the extension. B' and C, of clamping jaws, said lever and	62,593METHOD OF SECURING TIRES ON WHEELSAn-
M. Hopkins, Albion, N. Y.	jaws being constructed, arranged, and operating substantially as herein de-	drew C. Barnes, Albia, Iowa.
We claim the screw, B, the follower, D, and the recess, J, in combination	scribed and for the purpose set forth.	I claim the combination of the lug, C, and fellies, B, as described, operating
with the jointed frame, O, having the slot, F, the screw, K, and the clamp, G,	62,571.—WASHING MACHINE.—Jost Stengel, Croton, Mich.	correspondingly with the groove, a, on the tire, A, in the manner substan-
as and for the purpose specified.	First. I claim the pendent wash boards. B', provided with alternate rub-	tially as and for the purpose specified.
62,549.—HOISTING MACHINE.—Henry Malley, Chicago, Ill.	bers, D, and spaces, and hinged or pivoted to the shafts, E, in combination with the adjustable rubbers, G, and case, A, arranged and operating conjoint	62,594.—AGRICULTURAL FORK.—Thomas Beale, New Mil-
I claim the general arrangement and combination of the reverse pulley, 15,	ly as and for the purpose set forth.	ford, Ill.
standards, i, shalt, o, with the wheels, P.O. tie, n, and shaft, r, when used to	Second. The shafts, B E, and arms, F, in combination with the side pieces	
operate the ratchet, S, and rack, t, and slide, X, as and for the purpose set forth.	C, rubbers, D G, and case, A, arranged and operating as and for the purpose set forth.	I claim a fork for agricultural purposes provided with a supplementa handle, G, applied or attached to the handle, B, by means of a swivel connec
Second, The sectional guides, I, in combination with the cross-tie, H, and	Bet IOLUI.	tion, substantially as shown and described.
elbows, m, substantially as described and set forth.	62,572.—MACHINE FOR SHARPENING SAWS.—Charles Taylor,	62,595.—SEED PLANTER.—A. Bennett, Rockford, Ill.
62,550PAPER WEARING APPARELThomas W. Mann,	St. Johns, New Brunswick, assignor to himself, James	
	Harris, Bartlett Lingley, and Henry C. Lovell.	the covering rollers, c c, combined and operating as and for the purpose de-
Holyoke, Mass.	I claim a vibrating carriage with a movable fulcrum, in combination with a	scribed. Second, The seed boxes, E E, combined with the adjustable feeding slides,
I claim articles of paper wearing apparel, when folded or plaited, and backed or strengthened throughout its entire surface, substantially as herein	clamping plate, hinged horizontally to hold the saw and permit it to be turn-	11, the plows, e.e., and the levers, 1 n p, for operating the feeding slides, sub-
described and set iorth.	ed on edge, with facility, for examination and pointing of the teeth without	stantially as herein described.
62,551METHOD OF ATTACHING HUBS TO AXLE BOXES	removing it from the clamping plate.	Third, The shifting concentric rim, w, with the cams, q q, in combination
Thomas C Maria Athana Ohia	I also claim the arrangement of the forked lever, x, traversing carriage, z and lever, b, for moving the saw and adjusting it to the grinding stone, sub-	with the rim, w' and the shifting devices connected with them, arranged sub- stantially as and for the purpose herein set forth.
Thomas C. Maris, Athens, Ohio.		Fourth. The lever bar, H. in combination with the draft pole. G. for raising
First, I claim the cap, A, with its ribs, "h b," substantially as above de- scribed and set forth in my specification.	I claim making the fork of the lever, x, adjustable to a lapt it to the size of	and lowering the hind end of the frame, A, arranged substantially as and for
and a set a set of the	the operator or attendant,	the purpose herein described.

62,596.—INSTRUMENT FOR MARKING ANIMALS.—James S. Bodle, Mecklenburg, N. Y. First, I claim a stamp or brand formed with an adjustable frame, and movable letters combined and arranged to operate substantially in the man-ner set forth.

192

ner set forth. Second, The combination of the frame, AA' with lugs, A2 and A3, threaded stem, B2, and notched movable letters, C, substantially as set torth.

62,597.-Wool Press. - Spencer C. Bond, Farmersville,

N. X. First, I claim a wool press composed of two hinged wings, C, and two sliding heads, G G', in combination with the lever, D, and windlass, H, all constructed and operating substantially as and for the purpose set forth. Second, The slotted slide, E, with its head, G, in combination with the single slide, F, with its head, G' constructed and operating substantially as and for the purpose described.

62,598.—PAINT.—Henry W. Bradley, New Berlin, N. Y., assignor to himself and B. Van Horn, Bennetsville, N. Ŷ.

I claim, First, As an improved article of manufacture a paint compound which is composed of the ingredients, or their respective equivalents, and in the proportions herein set forth. Second, The substitution for a certain quantity of oil in paints of boiled rice, substantially as and for the purpose herein set forth.

62,599.—Attaching Door Knobs to their Spindles.

Charles B. Bristol, New Haven, Conn. I claim the use of the inclined plane, g, in combination with the screw, h, and the neck of the knob, A, when they are constructed, connected and made to secure the knob, A, in the desired position on the spindle, substantially as herein described and set forth.

62,600.—CLOTHES DRYER.—Benjamin Britten, Galena, Ill. I claim the combination of the tubes, A U, with the flanged rings, F T, and arms, G S, as herein setforth for the purpose specified.

62,601.-LUBRICATING DEVICE.-Thomas S. Brown (assignor

to himself and John P. Adriance), Poughkeepsie, N. Y. I claim the chamber, D, in the part, b, of the bearing, C, through which extends the tube, F, communicating with the passage, c, in combination with the plug, F, and journal, A, arranged and operating substantially as herein described and for the purpose specified. I further claim the plug or stopper, E, of the oil chamber, D, grooved at its under side in combination with the tube, F, and passage, c, in the bearing, substantially as and for the purpose specified.

62,602.—Shaking Table for Concentrating Ores.—S. S.

Society and the interval of the concentrating of the concentrating of the interval of the i

62,603.-FRUIT JAR.-G. W. Buffington, Mechanicsburg, Ohio.

I claim the combination and arrangement of the plate, A, elastic band, E outh of jar, D, curved inward so as to form a seat for the cover, A, substanally as herein set forth for the purpose specified. tially as 62,604.-BURGLAR ALARM.-Russell Bunher, Hudson, Wis.

I claim combining an alarm mechanism, substantially as described with door latch in such manner that by moving said latch the cord, c, will releas the trigger, d, from the 'scape wheel and cause the alarm to st rike, substan tially as herein set forth.

62,605.-WATER WHEEL.-Michael Carpenter, Moscow, Iowa

Antedated Feb. 25, 1867. In combination with the guides, D, and gates, E, I claim the wheel with the vertical radially-disposed buckets. I, and hub, G, and ornices, K, the parts being severally constructed and the whole arranged for use, substantially in the manner set forth.

62,606.—COMB.—F. A. L. Cassidey, Newnansville, Fa. First, I claim the side or wing combs pivoted to the ends of the body of the main comb, substantially as herein shown and described and for the purpose set for the

set forth. Second, The combination of springs. C, with the main comb, A, and side combs. B, substantially as herein shown and described and for the purpose set forth. 62,607.—CARRIAGE-AXLE ADJUSTER.—Jonathan Childs, West

Troy, N. Y. I claim a carriage-axle adjusting instrument formed of the bar, G, in com bination with the block, F, the adjusting acrew, S, with its nut levers, J and K, and the clamps, M and N, substantially in the manner set forth in this specification.

specincation. 62,608.—METALLIC BLIND-SLAT CLASP AND PIVOT.—George R. Clark, New York City. I claim the metallic clasp, a, and pivot, h, combined for blind slats, as a new article of manufacture.

62.609.-LIFE-PRESERVING BERTH.-John J. Clyde, Williams

burgh, N. Y.

I claim the combination of the removable berth, D, having keel, d6, and provided with ring bolts, G, line, H, seat, I, and paddle, S, secured to the berth and adjusted to be used for the purposed described when the berth is launched and iorms a raft, substantially as specified.

62,610.—COTTON-BALE TIE.—Barry Coleman, Louisville, Ky. I claim the rectangular the plate, A, having the square and diagonal-sided slot, a, when applied to bale hoops for securing the ends, arranged substan-tially as herein described.

62,611.-METHOD OF TREATING HIDES AND SKINS FOR TAN

2,011.—METHOD OF TREATING HIDES AND SKINS FOR TAN-NING.—Isaac C. Colton, Buffalo, N. Y., and Albert M. Hastings, Rochester, N. Y. First, We claim the treating and preparation of hides and skins for tanning y the combined action of hydraulie or hydrodynamic and pneumatic press-re, or by either mode of pressure separately, in combination with rotary ofton or internal agitation or movement of the contents or materials to be perated upon while under pressure, by the means and substantially as above isoribed.

operated upon while under prostary of an enternation of the combined or sep-Second. The tanning of hides, skins, and leather by the combined or sep-arate use of hydraulic or hydrodynamic and pneumatic pressure in a closed cy.inder in combination with rotary motion or internal agitation or move-ment of the tanning liquors and hides or skins while under pressure, by the means and substantially as above described.

62,612.-Method of Bleaching and Dyeing Yarns, Cloths

02,012.— JIETHOD OF DLEACHING AND DYEING I ARNS, CLOTHS AND OTHER TEXTILE FABRICS.—Isaac C. Colton, Buffalo, N. Y., and Albert M. Hastings, Rochester, N. Y. We claim the bleaching and dyeing of cloths, yarns, and other textile fabrics, by the combined or separate use of hydraulic or hydrodynamic and pneumatic pressure in a closed vessel or cylinder in combination with rotary motion or internalagitation or movement of the liquors cloths and fabrics while under pressure, by the means and substantially as above described.

62,613.—CAR COUPLING.—R. A. Cowell, Cleveland, Ohio. I claim in the draw head, A, formed with an enlarged chamber in the upper part, the hook, c, in connection with the ordinary link and the cam, h operated by a crank and rods, all constructed and arranged to operate a shown and described.

62.614.—CENTER BOARD FOR SAILING VESSELS.—Washing

ton F. Davis, Boston, Mass. I claim a center board composed of two or more sections,  $A \to C D$ , so arranged as to slide within or upon each other in a manner and for a purpose substantially as set forth.

62,615.-SULKY PLOW.-O. P. Dils, Falmouth, Ky. I claim th and furror bear  roofing, etc., the ingredients of which are prepared and combined in the pro-portions and manner substantially as herein described. 62,620.-BLOWER.-Franz Engel, Camden, N. J.

I claim the screw, C, provided with a jacket, C, at its end and operating in a case, A, from which extends a blast pipe, B, substantially as and for the purpose described.

62,621.-BOOT-CRIMPING MACHINE.-Henry Faus, Hayes

ville, Ohio. I claim the iron rods composing the hinge-like arrangement providing for the mobility of the jaws, and the wedge-shaped key and gain cut in each jaw, for the purpose set forth.

62,622.-MEDICAL COMPOUND.-William B. Foster, Ridge

ville, Ohio. I claim the medical compound made of the several ingredients mixed ogether in or about the proportions, substantially as described.

62,623.—FRUIT GATHERER.—John Frantz of Joseph, Selbys

port, Md. I claim the drum or cylinder, A, provided with grooves, a, and teeth o pins, b, in combination with the finger bars, H, and receptacle, J, all arranged and operating in the manner and for the purpose specified.

62,624.—INSTRUMENT FOR PARING THE HOOFS OF HORSES. S. D. Freet, McCutchenville, Ohio. I claim an instrument for paring horses' hoofs, constructed, arranged, ad justed, and made to operate as herein set forth and explained.

Justed, and made to operate as herein set form and explained.
62,625.—CAR COUPLING.—Merritt Gally, Marion, N. Y.
First, I claim the tumbler, T T T", with cams, slots, and lever projections, combined and constructed as herein described.
Second, I claim the catch hook, R, with lever projection, R', in combination with the angular projection, z, of tumbler forming the compound drop latch, Z R, substantially as described.
Third, I claim the catch tooth, C, in combination with its counterpart mortice, C', substantially as described.
Fourth, I claim, in combination with the tumbler, T T' T", the fulcrum, F, for the purpose herein set forth.

62,626.-Mode of Attaching Handles to Table Cutlery

-Joseph W. Gardner, Shelburne Falls, Mass. I claim securing handles to forks, knives, or other instruments, by condens ing the metal portion of such articles in a groove formed in the handle, sub stantially in the manner herein described and represented.

62,627.-STOVE-PIPE DRUM.-Geo. H. Hammond, Oneonta N. Y.

I claim the construction, combination and arrangement of the disks,  $A \in H K \perp M \mid F \mid B$ , with each other, with the interior, interm ediate and exterior cylinders,  $G \mid D$ , and with the short pip es, C, substantially as described and for the purpose set forth.

62,628.—CORN CAKE MACHINE.—C. C. Harriman (assignor to

M. ORANG CARE MACHINE.—U. U. Harriman (assignor to himself and John Davis, 3d), Warner, N. H.
 I claim the adjustable roller, C, provided with gear wheels, G, slotted supports, D, set screws, E, sliding board, B, cutter, I, beam, J, sliding between the uprights, H H, beam, K, and hand screw, L, when all are constructed and arranged as herein set forth for the purpose specified.
 62 620.

62,629.-MACHINE FOR PEELING WILLOW.-George Healey

East Wohurn, Mass. I claim the combination of a single wheel, a set of stripping jaws, and an endless beit, its supporting rollers, and a deflector, the whole being substan-tially as described and for the purpose set forth. I also claim the combination of the two elastic or flexible lips with the sin-gle wheel, a set of stripping jaws, and an endless belt, its supporting rollers and deflector, as described. Mass., assignor to himself and R. Wendell, Salem, Mass. First, I claim the combination in a damper of the concave caps B B, cen-tral annular plate A, and circular plate C, substantially as and for the pur-pose set forth. Second, The combination of the damper spindle and key when said parts are respectively constructed and the whole arranged as and for the purpose set forth. gle

62.630.-WRENCH.-Sylvester B. Hill (assignor to himself and

5.555. When the structure of the state of the structure of the state of the structure of th

62,631.-TOBACCO PIPE.-Jean and George Hochapfel, Stras

burg, France. We claim the arrangement of the three passages, A a c, in relation to the bowl, D, none of said passages or openings going through, and all accessible from the outside, and forming passage, trap and nicotine chamber, as set forth and described.

62,632.-BLOCK FORMER FOR MUFFS.-Charles Hollwede and Julius Brzezinsky, New York City. We claim a muff block composed of several pieces arranged and operate substantially in the manner and for the purpose as hereinbefore set forth.

62,633.—CHURN DASHER.—A. B. Hutchins, Patchogue, N. Y. I claim the dash, C, consisting of the rim, a, connected by the oblique arms e, to hub, b, and vertical plate, D, with rounded corners, rim, e, and opening, f, and fitted loosely on the rod, B, operating as described, substan-tially as specified.

62,634.—WATER METER.—H. J. Hyams, New York City. First, I claim the combination with a fixed crank, S, of the revolving phragm measuring chambers, J, constructed and arranged for operation connection with a foot valve, G, substantially as and for the purpose specif Second, The combination and arrangement, substantially as shown and scribed, of the revolving cylinder with its flexible diaphragms, foot valve cistern, provided with a valve controlling the head or pressure to the m uring chamber, as herein set forth.

62,635.-CURTAIN FIXTURE.-E. M. Judd, Wolcottville, Conn. I claim the stock, e, of the pulley, f, having a tooth, i, taking the teeth on the inside of the slide, a, in combination with the sliding cla p, g, for holding said tooth in its place, as set forth.

622,659.—MODE FOR PRESSING LEATHER SEAMS.—W. May, Binghamton, N. Y. I claim the application of a treadle to a machine for pressing leather seams substantially as herein shown and described. Second, The arm ci, on the treadle E, in connection with the spring c and roller C, substantially as and for the purpose herein shown and described. Third, The spring I, and the manner of regulating its pressure by means of the screw g, substantially as herein shown and described. Fourth, The rest h, and clamp h', in connection with the pin l, and spring i, made and operating substantially as and for the purpose herein shown and described. Fifth, The removable "clamp and holder" H, in combination with the fixed supports G, substantially as and for the purpose herein shown and described. 62,636.—SEALING PADLOCKS.—Zeno Kelley, New Bedford Mass.

It laim, First, Applying a seal or seals to the end of the shackle suitably constructed therefor, so that to unlock it said seal or seals must be canceled or destroyed by the key, substantially as and for the purpose described. Second, Constructing the shackle in such manner, in combination with any suitable arrangement of lock ing devices upon the inside of the lock, that the key for unlocking the lock when inserted therein will pass through the said shackle to break the seals, substantially as and for the purpose described.

62,637.-GATE LATCH.-Wm. H. Kellogg, Du Quoin, Ill.

First, I claim the gate latch, c, in connection with the double bent lever, h h, the friction rollers, k k, and g g, and the spring, f and b, combined, ar-ranged and operated substantially as and for the purposes herein described. Second, I claim also the latch, c, in combination with the flat spring, b, for swinging and closing a gate, substantially as herein described.

62,638.-WAGON BRAKE.-D. J. Kirkman and E. H. Gray

We claim the bar, C, in combination with the serrated plate, F, stirrup, e, the rods, k k, the cleat, m, furnished with strap, i, and the bar, S, the whole constructed and arranged and operating as and for the purpose herein set forth.

62.639. -Apparatus for Amalgamating Gold and Silver

-APPARATUS FOR AMALGAMATING GOLD AND SILVER. -Matthew Laflin, Chicago, Ill. I claim, First, A kettle with partitions dividing it into compartments in the upper part but leaving it open at the bottom, substantially as described. Second, The method of excluding the air from the lead by means of the covers, one or all of them, substantially as described. Third, The improved seroll wheel, with one, two or more spiral plates, substantially as described. Fourth, The combination of a scroll wheel and screw, substantially as de-scribed.

scribed. Sixth, The combination of a scroll wheel, screw and casing, substantially as describe

described. seventh, The combination of a kettle, partitions and scroll wheel, substan-tially as described. Eighth, The combination of a kettle, partitions, scroll wheel and screw, substantially as described. Ninth, The combination of a kettle, partitions, scroll wheel, screw and casing, substantially as described.

62,645.—Door Lock.—Adam Leich, Brooklyn, N. Y I claim. First. The catches or checks, C F G, applied to opposit

I claim, First, The catches or checks, C F G, applied to opposite sides of the bolt, B, in combination with the partition plate, E, arranged in relation with the bolt and the bar, D, of the catch or check, C, substantially as and for the purpose set forth. Second, The wards, g, placed In line with or applied to the outer key hole, f, in combination with the partition plate, e, and the catches or checks, C F G, all arranged substantially as herein shown and described.

MARCH 23, 1867.

62,646.—Apparatus for Printing on Uneven Surfaces.

—Alfred Leighton, London, Eng. I claim the combined arrangement of a flexible elastic printing surface, a, with a chamber or vessel containing fluid which on being subjected to pres-sure is caused to act on the printing surface, substantially as described.

62,647. -HOISTING APPARATUS.-A. R. Lemen, Kalamazoo, Mich.

I claim the combination and arrangement of the gear wheels as shown and described, in combination with the frame, when constructed substantially as described and for the purposes set forth. I cla

62,648.—CUFF.—Isaac Levine, New York City. I claim a cuff. A. provided with spring, B, and elastic retaining cords, a substantially as described.

62,649.—BOOT TREE.—R. L. Lewis, Worcester, Mass.

Control TREE. IN LEWIS, WORCESter, Mass. I claim, First, A boot tree distended by means of a pin b, attached to an arm G, of the stretching rod D, which fraverses upon two inclined planes, or slotted inclines, attached respectively to the front and back of the boot-tree substantially as and for the purposes herein shown and described. Second, A mounted swivelling boot-tree, which is provided with an ad-justable heel piece I, substantially as and for the purpose herein shown and described.

described. Third, The manner of operating the adjustable heel piece, by means of a differential screw i, and plates h h, substantially as herein shown and described.

62,650.-MEDICINE.-Ann Loosley, Philadelphia, Pa.

I claim the combination of the said ingredients, in the said proportions, thereby producing the said medicine, and which I propose to manufacture and sell as "Loosley's Infallible Cure for Whooping Cough."

62,651.-WAGON TONGUE SUPPORTER.-O. Higley, and S.

Toothaker, Fredonia, Ohio. We claim the springs a and c. constructed as described in combination with the tongue or thills C, hounds E E and axle B, for the purposes set forth and specified.

62,652.—MOLASSES GATE.—Theodore Mace, New York, N. Y. 1 claim the screw r. passing through the lever e, in combination with the spring d, that surrounds thescrew e, and is within a cup on the outside of the gate c, the parts being constructed and applied in the manner and for the purposes specified.

62,653.—BED SPRING FASTENING.—David Manuel, (assignor to Willard Manuel), Boston, Mass. I claim the cross bar holder c, consisting of the hooks d d, eye or bridge e, hooks g g, and h, constructed as described for the purpose of securing the base of the spiral wire bed spring B, to the slab A, as herein set forth. 62,654 .- Mode of ORNAMENTING MIRRORS .- Thomas C. 62,694.—MODE OF CARAGED ALL AND LARGE MARKED WATCH, LONDON, Eng. I claim the ornamentation of mirrors, etc., by affixing to the surfaces of the same by cement, glass knobs, beads, or monldings prepared by griuding the face to be attached substantially as set forth.

62,655.—STOVE PIPE DAMPER.—Moses S. Marshall, Melrose,

62,656.—BLIND FASTENING.—W. C. Marshall, New York,

N. Y. Iclaim the latch e, and releasing lever g, in combination with the self-closing shutter A, constructed and operating substantially as and for the purpose described.

62.657.—LAMP WICKS.—Charles F. Martine, Boston, Mass., assignor to Soletta Oil Company. I claim the combination of a straight stiffish, hand non-conducting core or thread with the loosely woven wicking used for lamps substantially as and for the purpose described.

62,658.-Boxes for Holding and Transporting Bottles.

-John Matthews, Jr., New York, N. Y. -John Matthews, Jr., New York, N. Y. I claim the lower extensions or strips E or E', arranged below the upper compartments a, and constructed so as to form shelves or projections, c or c', on opposite sides and to constitute lower compartments; d, in combination with the cross strips forming the upper compartments of the box or case, substantially as specified.

62,659.-Mode for Pressing Leather Seams .- W. May,

cribed. The sliding bar F, to which the spring L is secured when made and operating substantially as here in shown and described. The rest h, which is so constructed that its lower edge will be parallel with its upper surface substantially as and for the purpose herein shown and described.

62,660.—Cotton Cultivator.—W. McCracken, Bainbridge,

• Ind. First, I claim the scraper I, in combination with the plow, the former being placed at the rear of the latter and prranged relatively therewith substan-tially as and for the purpose set forth. Second, The connecting of the share F, to the moundboards E, by means of the dovetail arms c, cleats d, and keys c, substantially as described. Third, The manner of attaching the wheel C, to the beam so that it may be adjusted higher or lower to regulate the depth of the penetration of the plow as set forth. Fourth, The combination of the hoe O, pivoted rod P, pendant arm i, se-curred to the coulter bar and cam L, operating in the manner and for the pur-pose specified.

62,661.—CUTLERY.—Thomas McGrah, Sheffield, Eng. I claim the securing of handles to the tangs of cutlery by means of sulphur substantially as set forth.

62,662.-Combined Bridle and Halter.-J. McKibben,

Lima, Ohio. I claim the combination and arrangement of the cheek piece G, of the hal-ter, cheek pieces F, of the bridle attached to the rings D, by means of the snap hooks H, nose strap I, chin strap J, brow hand A, crown piece B, and throat strap C, as herein set forth for the purpose specified.

62,663.-INVALID CHAIRS.-John N. McMullen, West Liberty, Ohio. I claim the combination of the shaft F, belt G, toothed wheel A, with its crank b, and pawl e, with seat A, back B, feet rest C, and frame E. substan-tially as and for the purpose described.

62.664.-COTTON-SEED PLANTER.-J. M. Merrymon, Indian-

Ind.

beam, A, for the purpose of forming a new and improved sulky plow, as set	tially as described.	02,004.—COTTON-SEED PLANTER.—J. M. Merrymon, Indian-
forth	Eighth, the combination of a Kettle, partitions, scroll wheel and screw,	apolis, Ind., and W. M. Dunn, Gurleysville, Ala,
62,616.—LIFTING JACK.—Daniel Diver, Boone, Iowa.	substantially as described. Ninth, The combination of a kettle, partitions, scroll wheel, screw and	First, We claim suspending the hopper, E, upon a pivot, or its equivalent
	casing, substantially as described.	SO that it may be vibrated for the purpose of agitating the inclosed seed.
ratchet hook, E, clevis or loop, F, and pivot block, C, with each other and with the lever, B, and fulcrum post, A, substantially as herein shown and de-	Tenth, The combination of a kettle, partitions, and cover or covers, sub-	Second, Placing the seed hopper of the seeding mac ine so that the feeding device, passing in at the bottom and out at the top, shall pass vertically be-
	stantially as described.	neath the contained seed.
Grand Who combination of the enring (1 with the nivoled Diock, C and	62,640.—TABLE COVER.—Ebenezer G. Lamson, Shelburne	Third, Agitating the seedhopper of the seeding machines by the passage of the feeding device through the same, for the purpose set forth.
fulcrum post. A, substantially as herein snown and described and for the	Falls. Mass.	Fourth, The cup, M, constructed and attached as described so that in pass-
purpose set forth.	I claim a table fork made of wire substantially as herein described.	ing over the upper roller, J, the seed will be thrown out as set forth.
62,617.—SHUTTER BOLT.—Benj. K. Dorwart, Lancaster, Pa.	62,641PLOWRansom K. Laraway and Jarome Laraway,	62,665.—RETAINER FOR NECK-TIES.—James C. Merritt, New
I claim as a new article of manufacture a shutter bolt when composed of two twin plates, A A', each provided with a raised conic flange, B, notched		
at base for the reception of the horizontal bolts, D D', in the manner and for	Battle Creek, Mich. We claim the manner herein described of attaching the frame B', with gang	York City.
the purpose specified.	plows attached, to the frame, B, attached to driving wheel, and of attaching	I claim a retainer for neck ties provided with opening, a a, for the reception of the necktie, and having an elastic connection secured to the retainer by
62,618WOOD-TURNING LATHELucius H. Dwelley, Dor-	to the same, plow, H, as described and set forth.	means of lip. F, and provided with the button attachment, e.g. substantially
02,010 WOOD-TURNING DATINE. Duorus II. D Wondy, 201	Second, The manner herein described of raising and lowering the frames,	as described.
chester, Mass.	B', with plows attached, or single plow, by means of lever, U', pawl and ratchet, D and E, and flap, n, and chain, g, in the manner set forth and de-	62,666.—Apparatus for Printing on Glass.—I. L. Miles,
thereon and revolving therewith, lever, 19, and sliding spindle, K, with its	scribed.	Charlestown, Mass.
tool on tools substantially as described	62,642.—SEED DROPPING ATTACHMENT FOR HOES.—A. T.	First, I claim a roller or segment D, to which are secured curved wave a
Second, I also claim the combination of the shaft, F, with the cam, J, traversing thereon and revolving therewith, and the vibrating cutter holder,	Large, Chicago. Ill.	First, I claim a roller or segment, D, to which are secured curved ways, a a', and a form of elastic type, X, in combination with inking rollers, e e, and a
	I claim the seed box. B, with the box, C, attached, and provided respect-	pressure roller. F. or their coulygients the whole being arranged and oper.
	ively with the openings, b d, in combination with the slide, D, placed with in	ating substantially as and for the purpose described. Second, The roller or segment, D, with its ways and type, in combination
	the box, C, provided with the opening, c, and operated by the spring, I, and	with two or more rollers, h h, substantially as and for the purpose specified.
Fourth, I also claim the automatic feed mechanism consisting of the cara, E, rocker arm, D, spring, i, or its equivalent, toothed bar, C, pawl, k, and	lever, G, all arranged and applied to the handle of a hoe, substantially as shown and described.	Third, The adjustable stops or guides, b b, in combination with the roller
		or segment, D, substantially as and for the purpose set forth. Fourth, The corrugated bands, F', in combination with, F, for the purpose
carries all the tools required to turn, bore, and sever the spoor roll the sheek,	62,643.—REFRIGERATOR.—W. Law, New York City. Ante-	specified.
substantially as described, Fifth, I also claim the combination of the auger, 17, slotted cylinder, 21,	dated Dec. 31, 1866.	Fifth, The roller, J, with its adjustable guides, c c, arranged in respect to
with its cutter, 22, on its end, and set screw, 24, substantially as and for the	I claim the construction and arrangement within the walls, A. of the corru-	the roller, D, substantially as described.
	gated inclined plates, C, and bottom, H, in such a manner as to prevent the air that rises from the provision chamber, I, from having its moisture con-	62,667.—BAG TIE.—Levi Morehouse, Barton, Wis.
Sixth I also claim the mechanism consisting of the groved wheel, s, with its notch, $j'$ , and connections, substantially as described, for the purpose of	densed by contact with the bottom of the plates C and dropping back into	I claim a clamp with curved arms, one of them slotted or cratched, and
arresting the motion of the cutting and boring tools at a stated position and	the said provision chamber, as herein set forth.	supplied with ratchet bar and spring, substantially as and for the purpose herein set for thand described.
arresting the motion of the cutting and boring tools at a stated position and also to arrest the feed at the same time, substantially as described.	62,644.—LINIMENT FOR CURE OF FOOT ROT IN SHEEP.—Wm.	
62,619Composition for RoofingG. L. and C. H. Eagan,		62,668.—MOLDING PULLEY.—Wm. Neemes, Pittsburgh, Pa.
San Francisco, Cal.	I claim a liniment made of the chemical ingredients herein specified and in	First, I claim the box, A, slides, C, and pattern, B, in combination with each other, when constructed and arranged substantially as described and for
We claim the composition for the manufacture of drain pipes, moldings,	about the proportions specified.	the purpose set forth.
in contain and composition for the manaradare of aroun piper, mini-gap	4	• •

Максн 23, 1867.

Second, The cast-iron case, D, for forming the outer side or face of the pulley, constructed as described, and used in conjunction with the sand molds made in box, A, substantially as herein described and for the purpose set forth. 62,669.—STRIGHTENING RAILROAD RAILS.—Franklin Nelson,

Wyandotte, Mich. I claim the sliding press drop, C, connected by a toggle joint with the crank, d, in combination with the viorating roller frames, K K, constructed and operating substantially as herein described.

62,670. — APPARATUS FOR DISTILLING AND RECTIFYING SPIRITUOUS LIQUORS.—Marcus Newmann, New York

SPIRITUOUS LIQUORS.—Marcus Newmann, New York City. First, I claim the arrangement of the stills, A A', with heaters, B, and pipes, d'c c', provided with suitable stop cocks, substantially as and for the pur-pose described. The condenser, E, and still, A, constructed and operating substantially as and for the purpose set forth. The extra injection pipe, t, in combination with the pipe, q, chamber, 1, and deficeting plate, o, in said chamber, substantially as and for the purpose de-scribed.

scribed. 62,671.—CORN SHELLER.—L. T. Newell, Springville, N. Y. I claim, First, The combination of two or bnore concave wheels similar to G and G' when one or more of said wheels are made with the toothed con-cave surfaces deeper than the others, substantially as described. Second, The weighted lever, H, provided with the movable piece, L, pin, K, and apertures, J and L, or the equivalent thereof, substantially as and for the purposes described and in combination therewith, I claim the spring board, P, when constructed and described. Third, I also claim the shape and general arrangement of the wheels, G and G<sup>0</sup> 070 W. Survey, M. Curryre, Mark Newland Davton

62,672. - WASHING MACHINE. - Mark Newland, Dayton, Ohio.

I claim the double spring connecting rod, D, rubber, G, provided with rollers, K, grooved posis, E, cord, L, pulley, M, and treadle, O, when con-structed, arranged and operating as herein set forth for the purpose specified. 62,673.-SASH SUPPORTER.-George Nimmo, Jersey City N. J.

I claim, the sash or blind supporter formed of the convex retaining cap d, and so rews, e, combined with the india-rubber block, c, in the manner and for the purposes set forth.

62,674.-STRAW CUTTER. - Harrison Ogborn (assignor to

02,014.—STRAW CUTTER. — Harrison Ogborn (assignor to himself and John W. Free), Richmond, Ind. I claim, First, The adjustable knife, H, attached to the fly wheel in combina-tion with the adjustable guide plate, G, attached to the frame, substantially as and for the purpose set forth-second, The combination of the adjustable knife, H, and adjustable guide plate, G, with the inclined plate, A' substantially as and for the purpose set of the party of the purpose set forth-

Third. The eccentric notched cam, N, in combination with the springs, M, having projection, M' substantially as and for the purpose set forth. Fourth, i claim the cam, G' in combination with the fly wheel, G, and bell crank, K, when respectively constructed and arranged substantially as set forth

bell crank, K, when respectively constructed and arranged substantially as set forth. Fifth, The mode of securing the feed hands in their relation to the ratchets by projection and grooves, substantially as and for the purpose set forth. Sixth, The devices for actuating and adjusting the feed hands by means of the adjustable cam, G, h-21 crank, K, adjustable feed hands, P and P' and ad-justable plate, 2, substantially as described.

62,675.-Hose Coupling.-William John Osbourne and G

62,073.—HOSE COUPLING.— William John Osbourne and G. B. Massey, New York City. We claim the tube, A, provided with the projecting lip, F, having the groove, n, formed therein, in combination with the tube, B, having the colar, E, provided with the flange, e, thereon when said parts are arranged to operate as and for the purpose set forth. Securing the hose to the tubes by means of the inclined surfaces and the rings, b, constructed and arranged to operate as set forth.

62,676.—CONSTRUCTION OF HOUSES.—John Park, Joilet, Ill

I claim, First, The ventilators, F, in connection with the box or tube for the purposes and substantially as described. Second, The bevelled lath when applied in the manner and for the pur poses herein shown and described.

62,677.—ADDING MACHINE.—Volney Parks, Fort Wayne, Ind. I claim, First, The two intermittently rotating disks, C and D, furnished on their peripheries with different series of numbers in combination with each other and with the stationary indices, a, substantially as herein set forth for the purpose specified. Second, The sildes, F G, pawls, H, and ratchet wheels, E, arranged in re-ation with each other and with the disks, C D, furnished with the differing series of numbers, substantially as herein set forth for the purpose specified

62,678.-DIES FOR MAKING BELLS.-Andrew Patterson,

Birmingham, Pa. I claim the manner herein described of forming bells out of circular sheets of steel by means of the action of a series of dies of different shapes con-structed and operating on the material, substantially as described so as to condense or thicken the outer portion of said sheets thus forming the bells with a gradual increased thickness from their apex or center to the base or mouth as described and set forth.

62,679.-MANUFACTURE OF PAINTS AND OTHER COMPOUNDS FROM BITUMINOUS SLATES, ETC.-William F. Patterson,

Vanceburg, Ky. I claim the use of powdered or ground retorted slate with any of the olls, hydrocarbons, or gums, for the purpose of forming a paint, paste, or plastic compound, and this I claim whether other material or colors be mixed with the retorted slate powder or paint, or whether calcined after it is retorted or not, substantially as described.

62,680.—DRAFT PIPES FOR LOCOMOTIVES.—A. Pearsall, Atlanta. Ga.

Islam, or a. Islam, in combination with the exhaust pipe, F, and the draft pipe, B, hav ing downwardly projecting lips, D, on its outer face, and opening, C, the upwardly projecting linage, E, on the inner face of the pipe, for the purpose described, substantially as specified.

62,681.—HARVESTER.—James Pine, Troy, N. Y. I claim the use of an open sleeve upon which is uspended the gearing to drive the knife, and the attachment to hold the cutting apparatus when said sleeve is furnished with journal boxes, substantially as and for the purposes

sleeve is furnished with journal boxes, substantially as and for the purposes set forth. I also claim the use of the swinging arm, P, when hinged at its rear end to the projecting portion, l, of the sleeve, and when said arm supports the gear-ing and cutting apparatus, substantially as described. I also claim the use of the downward projecting arms or guides, Q Q', and the rearward projecting arm. L, in combination with the open sleeve, sub-stantially as described and for the purposes set forth. I also claim the use of a graduated sector-shaped draught bar, when both lever, X, substantially as and for the purposes set forth. I also claim the use of a graduated sector-shaped draught bar, when both the cord or chain and double tree or team are united to it above its pivoted point, substantially as and for the purposes set forth.

62,682.-MACHINE FOR MAKING NAILS.-A. M. Polsey, Boston, Mass.

ton, Mass. I claim, in combination with the drawing and shaping die rolls and with the rolls, bc, between which the nall is passed, the movable blocks or pieces, ef, arranged to operate against and straighten the opposite edges of the nail, substantially as set forth. I also claim, in combination with the rolls, bc, and the edge-straightening blocks, ef, the throat, i, operating in connection with the rolls to straighten the broad faces of the nail, substantially as set forth. Also, in combination with the rolls, bc, and the edges of the groove, d, toshear or clip of the rough edges of the nail near the point, and also so formed as to claimfer the end of the nail, substantially as set forth.

Also, in combination with the rollers, b c, and the straightening mechanism, e spring, i, for throwing the head of the nail from the groove, substantially described. the

arrangement of the straightening, chamfering, and cutting m

Fourth, We also claim the mechanism, substantially as described, for cut-ting off the nail, in combination with the hammers, K L M N, and a device for holding them apart and out of the way of the cutters while the nail is being cut off. Fifth, We also claim the combination with the hammers, K L M N, me-chanism for cutting off the nail, feed rolls, R, and furnace, O, operating substantially as described for the purpose set forth. Sixth, We also claim the hammer or former, N, brought up positively to the nail roe, in combination with the spring hammers, K L M, substan-tially as and for the purpose set forth. Seventh, We also claim the cam wheels, F G H I, in combination with the hammers, K L M N, and a device for cutting off the nail, substantially as described.

62,686.—BROOM AND BRUSH HEAD.—George T. Reed, Phila

delphia. Pa. I claim a broom head composed of frame, A B C D, strips, wooden or netallic, a a' and C, and top piece, T, all combined together in the manner and or the purpose above described and set forth. for th

62,687.-DUMPING WAGON.-Warren Robinson (assignor to himself, J. H. Fairchild, and H. Farrington), Highgate

Vt. Iclaim the construction of boxes, A, as herein described, and used with the frame, BB, in the manner and for the purposes herein set forth.

62,688.—CASTING PIPES.—George Rogers, Philadelphia, Pa. Iclaim the use of the rings or chills, A A, in the manner and for the puposes described. 62,689.—POCKET-BOOK CLASP. — Henry Ropes, Brooklyn,

N. Y.

I. I. a clasp for purses, pocketbooks, etc., the construction and arrangement of the slot, C, which takes the catch, and catch. A, substantially as described, to allow of automatic expansion and extraction of the purse, in combination with the bar, D, and spring, a, or their equivalent, for locking or fastening the catch, and holding the two parts of the clasp together, the several parts operating substantially as and for the purposes set forth.

62,690.—CHEESE VAT.—O. Sage, Wellington, Ohio. I claim the arrangement of the valve, U, and rod, 3, in combinat box, B, in the manner and for the purposes herein specified. ination with th 62,691.-RAILROAD RAIL.-Elnathan Sampson (assignor to

DALKOAD KAIL—Einathan Sampson (assignor to himself and E. Chamberlain), Lansingburg, N. Y. I claim, First, The chair rail, A. constructed with its sides, P C, top, a, groove, g. and rib., together with the usual base and flanges, substan-tially as set for th aed described. Second, The bearing rail, B, constructed with its track face, e, beveled inner edge, I, sides, h h, bearing edge, k, substantially as set forth and described.

62,692.—ANTI-RHEUMATIC COMPOUND.—Jacob Schmoll, New

York City. I claim an anti-rheumatic compound made as described.

62,693.-MACHINE FOR CUTTING THREADS ON BOLTS.-Fran-

zis Schweizer, New York City. I claim, First, The sliding stocks, N and O, in combination with the lever, P, arranged relatively with the cutters, a and b, operating as described for the purpose specified. Second, I claim the adjustable lever, P, which is provided with arms, d and e, substantially as and for the purpose herein shown and described. Third, I claim the elastic sliding rest, g, made and operating substantially as and for the purpose herein shown and described.

62,694.—GRAIN SEPARATOR.—H. H. Seely, Hudson, Mich., assignor to F. Swift, Lenawee County, Mich. I claim, First, The adjustable shoe bottom, C, rod, b, and perforated plate, a, upon the shoe, arranged and used as and for the purpose herein encethed.

plate, a, upon the shoe, arranged and used as and for the purpose herein specified. Second, The arrangement of the rod, G, lever, H, and rods, J and L, with the shoe for the purpose of giving said shoe three motions or one as may be lesired, substantially as set forth.

62,695.—Ash and Sifting Pan for Cooking Stoves.—Ja-

This is claim attaching the socket or knuckle, c, to the leaf centrally so as to project equally on each side of the leaf at the point of attachment, sub-stantially as herein shown and described. Second, I claim the leaves, A and B, constructed with the parts, a and b, of . different thickness and arranged to shut together, as shown and described. Third, I claim a loose joint butt hinge, constructed and arranged to operate as herein set forth.

62,695.—ASH AND SIFTING PAN FOR COOKING STOVES.—Ja-cob H. Shear, Albany, N. Y. I claim, First, The sloping plate under the fire chamber, in combination with a closely fitted lifting receiver, having an independently vibrating or oscillating grated bottom for sitting the sakes, substantially in the manner and for the purposes above described. Second, I claim the detachable lifting receiver with a vibrating or oscillat-ing grated bottom fitted dosey to the hearth and to the sloping plate under the fire chamber, for the purposes within described, in combination with the lifting ash pan underneath, to receive the ashes during the sitting of the same. Third, I claim the detachable receiver with the vibrating or oscillating grated bottom, in combination with the lifting ash nunderneath, and the vacant space or chamber, F, betw een the receiver and the front of the over, to give the grate room to vibrate outside of the receiver having a vibrating or oscil-lating grated bottom, constructed in the manner substantially as and for the purpose above described. 62,696.—FILTER.—Frederick Shickle and Evermont Bap.

62,696.-FILTER.-Frederick Shickle and Evermont Ran-

dals, St. Louis, Mo. We claim the water filter consisting of the annular receiving chamber, E. filtering chamber, D, supply chamber, C, surrounded at its upper part by the partition wall, d d, tube, if air tube, g, and mud chamber, B, when con-structed and arranged as herein set for the purpose specified.

First, I claim the arrangement of the valved diaphragms, G %, in the tabe, A, constructed as described and operated simultaneously by means of a con-necting device of rack and wheel, or equivalent, for the purpose specified. Second, The arrangement of the valves, G G ' H H ' the racks and pinions and the reversing apparatus, I J K, or equivalent device, as set forth. Third, I claim the combination with the longitudinal tube, A, of the direct action engine and pump acting between valved diaphragms connected for simultaneous adjustment and reversal, substantially as described. 62,697.—STRAINER FOR COFFEE AND TEA POTS.—Michael

Simons, Middletown, Conn. I claim the arrangement and combination of movable strainer. C, with its handle, D, and guides, B, when made of Brittania ware, and attached to and operating on the inside at the base of the spout of a tea or coffee pot, as herein described and for the purposes set forth.

62.698.-CUTTER FOR TRIMMING WALL PAPER.-Henry C. Snow, (assignor to himselfand C. C. Laltimer), Princeton, I11.

I claim an implement or cutter for the trimming of wall or other paper or neet material, constructed, arranged and operated substantially as herein scribed. I clai

-STOVE-PIPE DRUMS .- John G. Sorgen, Kenton 62,699.-

2,500.—WAGON.—Edgar HUSON, ILHAGA, N. 1.—I archiver Feb. 17, 1857. First, I claim as my invention the use of two or more side splinter bars, when they extend from any convenient point at or near the forward ends of the side springs to the head block; and the use of the said splinter bars whether attached directly to the forward ends of the said splinter bars, or by any convenient means intervening between them, as described. Second, I claim fastening the pole or thills to the side splinter bars, or other convenient part of the platform or frame at or near or in rear of the ends of the side springs, as described. Third, I claim so making the frame or platform as to leave the extremities of it open so as to receive the pole or thills between and back of the forward ends of the side springs, thus bringing the team or horse nearer the wagon thereby lessening the draft and requiring less room in which to turn. Ohio. Antedated Jan. 10th, 1857. I claim the deflecting cones F and L, and the frustum of a cone J, arranged n relation to each other and the evylinder A, as set forth. I also claim making the points of the deflecting cones movable so that they an be swring from the opening in the cone to let the blaze and smoke pass ap in the centre of the cylinder. can up i

62,700.—CAR COUPLING.—Ezra Staples and William W. Gould, Skowhegan, Maine.

I claim the drop sile D, carrying the pin C, forked piece F, book C, coun-er balance G', draw head A, having its bottom plate slotted lug n, bent lever f, horizontal rod k, and handles m m, when all are constructed and arranged sherein set forth for the purpose specified. 62,701.—Method of Attaching Cords to Window Sashes.

-Carlos Swift, Mount Carroll, Ill. I claim the bed plate a, in combination with the catch plate b, for attaching the cord d, to the sash A, arranged and operating as and for the purposes herein described.

62,702.—KNIFE AND SCISSORS COMBINED.—Chester W. Sykes, Suffield, Conn., assignor to James Moore, H. H. W. Wright, Albert Pickernell, Marshall W. Parker, Richard

thereby lessening the draft and regiring less room in which to turn.
2,501.—FORMING EMERY WHEELS AND GRINDING AND POL-ISHING SURFACES.—The New York Quartz Company, New York City, assignees by mesne assignments of George E. Van Derburgh. Patenied Jan. 7, 1862.
I claim, First, The combination of the particles of emery or other gritty or cutting materials into an artificial stone or substance for grinding, polishing or other purposes by the vitrifaction or partial vitrifaction of any suitable vitriscent flux previously intermingled with said particles, all substantially in the manner herein set forth.
Second, The combination of sand or particles with an alkaline silicate or other vitrescent flux for the purpose of producing an artificial grinding and pollshing stone, by the vitrifaction or said flux under the influence of heat, substantially in the manner herein set forth.
Third, I claim also curing and hardenna plastic combination of gritty particles with a vitrescible flux by first subjecting the same to a moderate heat until dry and afterwards to the action of a light emperature until a partial or entire vitrifaction of the guards to the action of a negative forth. S. Genness, Daniel Dorr, James A. Kelley, George Ochs and Clarence E. Wilkins, South Boston, Mass., and Eras-

tus Wilkins, Warner, N. H. I claim the knife blade B, shield A, in combination with the scissors, when onstructed and operating substantially as herein described. 62,703.-MACHINE FOR POLISHING SHEET METALS.-Henry

(assignor to Bridgeport Brass

62,709.—Envelope for Spittoons.—S. W. H. Ward, New York City.

193

I claim the spittoon envelope with the perforation, E, in the bottom for the purpose of raising the spittoon out of the cavity which contains it, when it is desired to remove it, substantially as set forth.

62,710.—STEAM ENGINE.—George I. Washburn, Worcester, Mass.

Leasn. First, The arrangement of the cylinders, A C, with their double acting pistons, B D, and valve with three diks red procating in the chamber between the cylinder and controlling the ports, substantially as described. Second, I claim the steam valve when arranged to be operated by pressure from below and an eccentric above, substantially as described.

62,711.—STEAM ENGINE.—G. I. Washburn, Worcester, Mass. I claim an arrangement of cylinders and steam parts by which the steam, after being used on one piston is permitted to flow to the other side of the same piston and to the other cylinder to be used expansively, substantially as described. I claim the arrangement of the double-disk hollow valve, H, operating sub-stantially as described.

62,712.—STEAM ENGINE.—G. I. Washburn, Worcester, Mass.

Total in the arrangement of the two cylinders with single acting pistor the larger cylinder with a double acting piston upon whose sides the i from the other cylinders is used expansively, substantially as described ons and steam

from the other cylinders is used expansively, substantially as described. 62,613.—STEAM ENGINE.—G. I. Washburn, Worcester, Mass. First, I claim the arrangement upon one piston rod of the double-acting operating piston in its own cylinder and a valve or valves attached to said piston rod and operating within a valve chamber in line with said cylinder, substantially as described. Second, I claim the combination with each other of two such arrangements as expressed in the above claim, the valves attached to a given piston rod in each case governing the induction and eduction parts of the opposite steam cylinder, in which reciprocates the other piston rod, substantially as de-scribed.

scribed. Third, I claim a valve operating in connection with an exhaust port or pipe, to permit the egress of steam and prevent reflux thereof, for the purpose de-scribed.

62,714.—FILTER.—George Waite, New Orleans, La., adminis-

v~, II. — FILTER. — GEOFGE WAILE, NEW Orleans, La., administrator of the estate of John Watts, deceased. I claim a water filter and cooler having the chamber, B, the cylinder, H, perforated at a, iltering material, C, cylinder, H', perforated at a', chamber, D, and clear water chamber, E, all arranged as herein set forth, for the purpose specified.

62,715.—Apparatus for Making Vinegar. — Wendelin

Weis, St. Paul, Minn. I claim an apparatus for making vinegar which consists of the boxes, C C, troughs, D D, or blocks, F or G, all made and operating substantially as and for the purpose herein shown and desdribed.

62.716.-PLATE LIFTER.-Dan Welch, Lowell, Mass., assignor to H. A. Hildreth, Lowell, and W. J. Johnson,

Newton, Mass. I'claim the combination of the fixed and swinging jaws, B and C, arranged substantially as described and for the purpose fully set forth. 62,717.—Ointment for Treating Diseases in Horses and

OTHER ANIMALS.—John S. Williams, Warsaw, Ohio. I claim the improved Spanish ointment for treating the diseases of horses, prepared substantially as herein set forth and described.

I claim the combination of the post, A, mudsills, B, braces, C, planks, D, connecting bars, E, and cross bars, G, substantially as described for the purpose specified.

62,719. — Shifting Rail for Carriage Seats. — Joseph Zahm, Fredonia, N. Y. I claim the joint and lever above described and the use and application of the same for the uses and purposes above described. 62,720.—HINGE.—John Hartzell Zinn, Idaville, Pa., assignor

62,721.-STEAM VALVE.-John Zundorff, New York City. I claim the expansive movable ring, b. with longitudinal slot, n, and ports, m m', when constructed substantially as described and for the purposes set forth.

62,722.—SAFETY VALVE.—John Zundorff, New York City. I claim the spherical-formed pipe, p, in combination with the ports, G G' G''G'', when constructed and operated substantially as described. Second, The combination of the valve, F, and ports, G G'G'', G'', for the purpose specified.

purpose specified. Third, The spring, b, in combination with the piston, d, shippers, g and f, when operated as above described.

REISSUES.

2,500.-WAGON.-Edgar Huson, Ithaca, N. Y.-Patented

NOTE.-FIFTY-FIVE patents in the above list were obtained through the

EXTENSION NOTICES.

agency of the Scientific American.

62,723.—PROPELLER.—R. D. Chatterton, Bath, England.

62,718.—PORTABLE FENCE.—Eli York, Windsor, Ill.

to himself and Peter D. Johns.

G"G"""

chanism described, so as to automatically co-operate with the shaping and	Todd, (assignor to Drugeport Drass Co.), Drugeport,	
drawing die rolls, h, substantially as set forth.	Conn.	Lucy A. Pope, administratrix of the estate of Augustus R. Pope, deceased
	I claim the combination of the trough and presser B, and C, with the rota-	of Somerville, Mass., having petitioned for the extension of a patent granted
62,683.—ALARM LOCK.—James S. and Russel Porter, Wa-	ting shaft E, arranged to draw the sheet through the scouring surfaces of the	
terford, N. Y.	ting shaft E, arranged to draw the sheet through the scouring surfaces of the trough and presser substantially as specified, also in combination with the	to the said Augustus R. Pope on the 21st day of June, 1853, for an improve-
	same, the removable sleeve G, and reversely rotating shafts E and F, essentially as and for the purposes herein set forth.	ment in electro-magnetic alarms, for seven years from the expiration of said
We claim, First, The pistol, C, hammer, G, latch, H, and trigger, L, when all arranged and combined within the interior of a lock casing, provided with	essentially as and for the purposes herein set forth.	patent, which takes place on the 21st day of June, 1867, it is ordered that the
a cover, G, and plug, F, substantially in the manner and for the purpose de-		
scribed.	62,704. — KINDLING FIRE. — William H. Towers, Boston,	said petition be heard at the Patent Office on Monday the 3d day of June next.
Second, The cam, P, substantially as and for the purpose described.	Mass.	Alexander J. Walker, of New York City, having petitioned for the exten-
	I claim the use of gas for kindling fires, substantially as herein set forth	sion of a patent granted to him on the 24th day of May, 1853, for an improve-
62,684.—MACHINE FOR MAKING HORSE-SHOE NAILS.—Silas	and described.	
S. Putnam and Lucius H. Dwelley, Dorchester, Mass.,		ment in spirit lamps, for seven years from the expiration of said patent,
5. I utham and Euclus II. Dwelley, Dolchester, Mass.,	62,705.— Rests for Sharpening Saws.— Jas. F. Tuder,	which takes place on the 24th day of May, 1867, it is ordered that the said pe-
assignor to S. S. Putnam & Co., New York, City.	Philadelphia, Pa.	tition be heard at the Patent Office on Monday, the 6th day of May next.
First, We claim the combination of the several pairs of revolving dies con-		then be nearly the ration of the rational states and the rates of the rates
nected by gearing, and otherwise arranged to operate successively and alter-	I claim, First, Combining the rest plate, A, with the standard, B, by means at the joint, a, at or near the plate, substantially as above described, and for	
nately on opposite sides of a nail blank, substantially as described. Second, In combination with the foregoing, we claim a device for cutting	the purpose specified.	
off the blank, substantially as described.	Second, The combination of the rack, f, on the standard, B, with the rest	Our Bandaterna Fin Santoata Kintin San
Third In point me blank having a choire of point of power a disc		Bur Beachtung für deutsche Erfinder.
Third, In nail-making machines, having a series of pairs of revolving dies operating substantially as described we claim construction the several pairs		
Third, In nail-making machines, having a series of pairs of revolving dies operating substantially as described, we claim constructing the several pairs of dies, in the form herein described, for drawing down the blank in a rounded	plate, A, substantially as and for the purpose set forth. 62,706. — MANUFACTURE OF IRON AND STEEL. — Charles	
Third, In nail-making machines, having a series of pairs of revolving dies operating substantially as described, we claim constructing the several pairs of dies, in the form herein described, for drawing down the blank in a rounded	plate, A, substantially as and for the purpose set forth. 62,706. — MANUFACTURE OF IRON AND STEEL. — Charles	Nach bem neuen Batent-Gesetze der Vereinigten Staaten, tönnen
Third, In nail-making machines, having a series of pairs of revolving dies operating substantially as described, we claim constructing the several pairs of dies, in the form herein described, for drawing down the blank in a rounded form during the first part of the operation and afterwards to the form proper for the nail, as specified.	plate, A, substantially as and for the purpose set forth. 62,706. — MANUFACTURE OF IRON AND STEEL. — Charles Usher, Iowa Falls, Iowa. I claim the within described process for plating iron and steel, substantially	Nach bem neuen Patent-Gesetze der Vereinigten Staaten, können Deutsche, sowie Bürger aller Länder mit einer einzigen Ausnahme,
Third, In nail-making machines, having a series of pairs of revolving dies operating substantially as described, we claim constructing the several pairs of dies, in the form herein described, for drawing down the blank in a rounded form during the first part of the operation and afterwards to the form proper for the nail, as specified.	plate, A, substantially as and for the purpose set forth. 62,706. — MANUFACTURE OF IRON AND STEEL. — Charles	Nach bem neuen Patent-Gesetze der Vereinigten Staaten, können Deutsche, sowie Bürger aller Länder mit einer einzigen Ausnahme,
Third, In nail-making machines, having a series of pairs of revolving dies operating substantially as described, we claim constructing the several pairs of dies, in the form herein described, for drawing down the blank in a rounded form during the first part of the operation and afterwards to the form proper for the nail, as specified. 62,685.—MACHINE FOR MAKING HORSE-SHOE NAILS.—Silas	plate, A, substantially as and for the purpose set forth. 62,706. — MANUFACTURE OF IRON AND STEEL. — Charles Usher, Iowa Falls, Iowa. I claim the within described process for plating iron and steel, substantially as herein described.	Nach bem neuen Batent-Gesethe der Bereinigten Staaten, können Deutsche, sowie Bürger aller Länder mit einer einzigen Ausnahme, Batente ju benselben Bedingungen erlungen, wie Bitrger der Ber.
Third, In nail-making machines, having a series of pairs of revolving dies operating substantially as described, we claim constructing the several pairs of dies, in the form herein described, for drawing down the blank in a rounded form during the first part of the operation and afterwards to the form proper for the nail, as specified. 62,685.—MACHINE FOR MAKING HORSE-SHOE NAILS.—Silas	<ul> <li>plate, A, substantially as and for the purpose set forth.</li> <li>62,706. — MANUFACTURE OF IRON AND STEEL. — Charles Usher, Iowa Falls, Iowa.</li> <li>I claim the within described process for plating iron and steel, substantially as herein described.</li> <li>62,707.—ATTACHMENT FOR HEATING KETTLES AND BOILERS</li> </ul>	Nach bem neuen Patent-Gesetze der Bereinigten Staaten, können Deutsche, sowie Bürger aller Länder mit einer einzigen Ausnahme, Batente zu benfelben Bedingungen erlungen, wie Bilrger ber Ber. Staaten. —
<ul> <li>Third, In nail-making machines, having a series of pairs of revolving dies operating substantially as described, we claim constructing the several pairs of dies, in the form herein described, for drawing down the blank in a rounded form during the first part of the operation and afterwards to the form proper for the nail, as specified.</li> <li>62,685.—MACHINE FOR MAKING HORSE-SHOE NAILS.—Silas S. Putnam and Lucius H. Dwelley, Dorchester, Mass.,</li> </ul>	plate, A, substantially as and for the purpose set forth. 62,706. — MANUFACTURE OF IRON AND STEEL. — Charles Usher, Iowa Falls, Iowa. I claim the within described process for plating iron and steel, substantially as herein described.	Nach bem neuen Patent=Gesche der Bereinigten Staaten, können Deutsche, sowie Bürger aller Länder mit einer einzigen Ausnahme, Fatente zu benfelben Bedingungen erlungen, wie Bürger der Ber. Staaten. — Erlundigungen über die, am Erlangung von Batenten nötbiger
<ul> <li>Third, In nail-making machines, having a series of pairs of revolving dies operating substantially as described, we claim constructing the several pairs of dies, in the form herein described, for drawing down the blank in a rounded form during the first part of the operation and afterwards to the form proper for the nail, as specified.</li> <li>62,685.—MACHINE FOR MAKING HORSE-SHOE NAILS.—Silas S. Putnam and Lucius H. Dwelley, Dorchester, Mass., assignors to S. S. Putnam &amp; Co., New York City.</li> </ul>	<ul> <li>plate, A, substantially as and for the purpose set forth.</li> <li>62,706. — MANUFACTURE OF IRON AND STEEL. — Charles Usher, Iowa Falls, Iowa.</li> <li>I claim the within described process for plating iron and steel, substantially as herein described.</li> <li>62,707.—ATTACHMENT FOR HEATING KETTLES AND BOILERS BY GAS.—Mary Van Vranken, Washington, D. C. I claim a perforated stand attached to the bottom of a kettle or boller, and</li> </ul>	Nach bem neuen Patent=Gesche der Bereinigten Staaten, können Deutsche, sowie Bürger aller Länder mit einer einzigen Ausnahme, Fatente zu benfelben Bedingungen erlungen, wie Bürger der Ber. Staaten. — Erlundigungen über die, am Erlangung von Batenten nötbiger
<ul> <li>Third, In nail-making machines, having a series of pairs of revolving dies operating substantially as described, we claim constructing the several pairs of dies, in the form herein described, for drawing down the blank in a rounded form during the first part of the operation and afterwards to the form proper for the nail, as specified.</li> <li>62,685.—MACHINE FOR MAKING HORSE-SHOE NAILS.—Silas S. Putnam and Lucius H. Dwelley, Dorchester, Mass., assignors to S. S. Putnam &amp; Co., New York City.</li> </ul>	<ul> <li>plate, A, substantially as and for the purpose set forth.</li> <li>62,706. — MANUFACTURE OF IRON AND STEEL. — Charles Usher, Iowa Falls, Iowa.</li> <li>I claim the within described process for plating iron and steel, substantially as herein described.</li> <li>62,707.—ATTACHMENT FOR HEATING KETTLES AND BOILERS BY GAS.—Mary Van Vranken, Washington, D. C. I claim a perforated stand attached to the bottom of a kettle or boller, and</li> </ul>	Nach bem neuen Patent-Gesche der Bereinigten Staaten, können Deutsche, sowie Bürger aller Läuder mit einer einzigen Ausnahme, Patente zu benfelben Bedingungen erlungen, wie Bürger der Ber. Staaten. — Erkundigungen über die, zur Erlangung von Patenten nöthiger Schritte, können in beutscher Sprache schriftlich an uns gerichtet wer-
<ul> <li>Third, In nail-making machines, having a series of pairs of revolving dies operating substantially as described, we claim constructing the several pairs of dies, in the form herein described, for drawing down the blank in a rounded form during the first part of the operation and afterwards to the form proper for the nail, as specified.</li> <li>62,685.—MACHINE FOR MAKING HORSE-SHOE NAILS.—Silas S. Putnam and Lucius H. Dwelley, Dorchester, Mass., assignors to S. S. Putnam &amp; Co., New York City. First, We claim the combination of the cans, with the spring he processed of the processed of the purpose set.</li> </ul>	<ul> <li>plate, A, substantially as and for the purpose set forth.</li> <li>62,706. — MANUFACTURE OF IRON AND STEEL. — Charles Usher, Iowa Falls, Iowa.</li> <li>I claim the within described process for plating iron and steel, substantially as herein described.</li> <li>62,707. — ATTACHMENT FOR HEATING KETTLES AND BOILERS BY GAS.— Mary Van Vranken, Washington, D. C.</li> </ul>	Nach bem neuen Patent-Gesethe der Bereinigten Staaten, können Deutsche, sowie Bürger aller Länder mit einer einzigen Ausnahme, Batente zu benselben Bedingungen erlungen, wie Bürger der Ber. Staaten. — Erfundigungen über bie, zur Erlangung von Patenten nöthigen Schritte, können in beutischer Sprache schriftlich an uns gerichtet wer- ben und Erfinder welche persönlich nach unferer Office kommen, wer-
<ul> <li>Third, In nail-making machines, having a series of pairs of revolving dies operating substantially as described, we claim constructing the several pairs of dies, in the form herein described, for drawing down the blank in a rounded form during the first part of the operation and afterwards to the form proper for the nail, as specified.</li> <li>62,685.—MACHINE FOR MAKING HORSE-SHOE NAILS.—Silas S. Putnam and Lucius H. Dwelley, Dorchester, Mass., assignors to S. S. Putnam &amp; Co., New York City.</li> <li>First, We claim the combination of the cams, with the spring hammers, constructed and operating substantially as described and for the purpose set forth.</li> </ul>	<ul> <li>plate, A, substantially as and for the purpose set forth.</li> <li>62,706. — MANUFACTURE OF IRON AND STEEL. — Charles Usher, Iowa Falls, Iowa.</li> <li>I claim the within described process for plating iron and steel, substantially as herein described.</li> <li>62,707. — ATTACHMENT FOR HEATING KETTLES AND BOILERS BY GAS. — Mary Van Vranken, Washington, D. C.</li> <li>I claim a perforated stand attached to the bottom of a kettle or boiler, and adapted to be used upon an ordinary gas burner, substantially as and for the purpose specified.</li> </ul>	Nach bem neuen Patent-Gesche der Bereinigten Staaten, können Deutsche, sowie Bürger aller Läuder mit einer einzigen Ausnahme, Patente zu benfelben Bedingungen erlungen, wie Bürger der Ber. Staaten. — Erkundigungen über die, zur Erlangung von Patenten nöthiger Schritte, können in beutscher Sprache schriftlich an uns gerichtet wer-
<ul> <li>Third, In nail-making machines, having a series of pairs of revolving dies operating substantially as described, we claim constructing the several pairs of dies, in the form herein described, for drawing down the blank in a rounded form during the first part of the operation and afterwards to the form proper for the nail, as specified.</li> <li>62,685.—MACHINE FOR MAKING HORSE-SHOE NAILS.—Silas S. Putnam and Lucius H. Dwelley, Dorchester, Mass., assignors to S. S. Putnam &amp; Co., New York City.</li> <li>First, We claim the combination of the cams, with the spring hammers, constructed and operating substantially as described and for the purpose set forth.</li> <li>Second, We also claim the rolls, R. and the feed mechanism, constructed substantially as described in with the spring the H over the purpose set forth.</li> </ul>	<ul> <li>plate, A, substantially as and for the purpose set forth.</li> <li>62,706. — MANUFACTURE OF IRON AND STEEL. — Charles Usher, Iowa Falls, Iowa.</li> <li>I claim the within described process for plating iron and steel, substantially as herein described.</li> <li>62,707. — ATTACHMENT FOR HEATING KETTLES AND BOILERS BY GAS.—Mary Van Vranken, Washington, D. C.</li> <li>I claim a perforated stand attached to the bottom of a kettle or boiler, and adapted to be used upon an ordinary gas burner, substantially as and for the purpose specified.</li> <li>62,708.—WASHING MACHINE.—C. F. Walker, Benfords Store,</li> </ul>	Nach bem neuen Patent-Gesethe der Bereinigten Staaten, können Deutsche, sowie Bürger aller Länder mit einer einzigen Ausnahme, Patente zu benselben Bedingungen erlungen, wie Bürger der Ber. Staaten. — Erfundigungen über die, zur Erlangung von Patenten nöthiger Echrite, können in deutscher Sprache schriftlich an uns gerichtet wer- den und Erfinder welche persönlich nach unferer Office kommen, wer- ben von Deutschen prompt bedient werben. Man adressive
<ul> <li>Third, In nail-making machines, having a series of pairs of revolving dies operating substantially as described, we claim constructing the several pairs of dies, in the form herein described, for drawing down the blank in a rounded form during the first part of the operation and afterwards to the form proper for the nail, as specified.</li> <li>62,685.—MACHINE FOR MAKING HORSE-SHOE NAILS.—Silas S. Putnam and Lucius H. Dwelley, Dorchester, Mass., assignors to S. S. Putnam &amp; Co., New York City.</li> <li>First, We claim the combination of the cams, with the spring hammers, constructed and operating substantially as described and for the purpose set forth.</li> <li>Second, We also claim the rolls, R. and the feed mechanism, constructed substantially as described in with the spring the H over the purpose set forth.</li> </ul>	<ul> <li>plate, A, substantially as and for the purpose set forth.</li> <li>62,706. — MANUFACTURE OF IRON AND STEEL. — Charles Usher, Iowa Falls, Iowa.</li> <li>I claim the within described process for plating iron and steel, substantially as herein described.</li> <li>62,707. — ATTACHMENT FOR HEATING KETTLES AND BOILERS BY GAS.—Mary Van Vranken, Washington, D. C.</li> <li>I claim a perforated stand attached to the bottom of a kettle or boiler, and adapted to be used upon an ordinary gas burner, substantially as and for the purpose specified.</li> <li>62,708.—WASHING MACHINE.—C. F. Walker, Benfords Store,</li> </ul>	Nach bem neuen Patent-Gesethe der Bereinigten Staaten, können Deutsche, sowie Bürger aller Länder mit einer einzigen Ausnahme, Batente zu benselben Bedingungen erlungen, wie Birger der Ber. Staaten. — Ertundigungen über bie, aur Erlangung von Patenten nöthigen Schritte, können in deutscher Sprache schriftlich an uns gerichtet wer- ben und Erfinder welche persönlich nach unserer Office kommen, wer- den von Deutschen prompt bedient werden. Man abreffire MUNN & CO.,
<ul> <li>Third, In nail-making machines, having a series of pairs of revolving dies operating substantially as described, we claim constructing the several pairs of dies, in the form herein described, for drawing down the blank in a rounded form during the first part of the operation and afterwards to the form proper for the nail, as specified.</li> <li>62,685.—MACHINE FOR MAKING HORSE-SHOE NAILS.—Silas S. Putnam and Lucius H. Dwelley, Dorchester, Mass., assignors to S. S. Putnam &amp; Co., New York City.</li> <li>First, we claim the combination of the cams, with the spring hammers, constructed and operating substantially as described and for the purpose set forth.</li> <li>Second, We also claim the rolls, R, and the feed mechanism, constructed substantially as described and for the purpose specified.</li> <li>Third, We also claim the rolls R and the feed mechanism constructed and substantially as described.</li> </ul>	<ul> <li>plate, A, substantially as and for the purpose set forth.</li> <li>62,706. — MANUFACTURE OF IRON AND STEEL. — Charles Usher, Iowa Falls, Iowa.</li> <li>I claim the within described process for plating iron and steel, substantially as herein described.</li> <li>62,707. — ATTACHMENT FOR HEATING KETTLES AND BOILERS BY GAS.—Mary Van Vranken, Washington. D. C.</li> <li>I claim a perforated stand attached to the bottom of a ketle or boiler, and adapted to be used upon an ordinary gas burner, substantially as and for the purpose specified.</li> <li>62,708.—WASHING MACHINE.—C. F. Walker, Benfords Store, Pa.</li> <li>I claim the combination of the dashers, B B, valves, 6, lever, C, weight, D.</li> </ul>	Nach bem neuen Patent-Gesetze der Bereinigten Staaten, können Deutsche, sowie Bürger aller Länder mit einer einzigen Ausnahme, Patente zu denselben Bedingungen erlungen, wie Bürger der Ber. Etaaten. — Erfundigungen über die, aur Erlangung von Patenten nöthiger Echrite, können in deutscher Sprache schriftlich an uns gerichtet wer- den und Erfinder welche persönlich nach unferer Office kommen, wer- ben von Deutschen prompt bedient werben. Man abreffire MUNN & CO.,
<ul> <li>Third, In nail-making machines, having a series of pairs of revolving dies operating substantially as described, we claim constructing the several pairs of dies, in the form herein described, for drawing down the blank in a rounded form during the first part of the operation and afterwards to the form proper for the nail, as specified.</li> <li>62,685.—MACHINE FOR MAKING HORSE-SHOE NAILS.—Silas S. Putnam and Lucius H. Dwelley, Dorchester, Mass., assignors to S. S. Putnam &amp; Co., New York City.</li> <li>First, We claim the combination of the cams, with the spring hammers, constructed and operating substantially as described and for the purpose set forth.</li> </ul>	<ul> <li>plate, A, substantially as and for the purpose set forth.</li> <li>62,706. — MANUFACTURE OF IRON AND STEEL. — Charles Usher, Iowa Falls, Iowa.</li> <li>I claim the within described process for plating iron and steel, substantially as herein described.</li> <li>62,707. — ATTACHMENT FOR HEATING KETTLES AND BOILERS BY GAS.—Mary Van Vranken, Washington, D. C.</li> <li>I claim a perforated stand attached to the bottom of a kettle or boiler, and adapted to be used upon an ordinary gas burner, substantially as and for the purpose specified.</li> <li>62,708.—WASHING MACHINE.—C. F. Walker, Benfords Store,</li> </ul>	Nach bem neuen Patent-Gesethe der Bereinigten Staaten, können Deutsche, sowie Bürger aller Länder mit einer einzigen Ausnahme, Batente zu benselben Bedingungen erlungen, wie Birger der Ber. Staaten. — Ertundigungen über bie, aur Erlangung von Patenten nöthigen Schritte, können in deutscher Sprache schriftlich an uns gerichtet wer- ben und Erfinder welche persönlich nach unserer Office kommen, wer- den von Deutschen prompt bedient werden. Man abreffire MUNN & CO.,

Many valuable patents are annually expiring which might readily be extended, and, if extended, might prove the source of wealth to their fortunate possessors.

All the documents connected with extensions require to be carefully drawn up and attended to, as any failure discrepancy, or untruth in the proceedings or papers is

liable to defeat the application. In case of the decease of the inventor, his administra tor may apply for and receive the extension: but no extension can be applied for or granted to an assignee of an inventor. Parties desiring extensions will address MUNN& CO., 37 Park Row, N. Y.

Reissues .-- A reissue is granted to the original pat entee, his heirs, or the assignees of the entire interest, when by reason of an insufficient or defective specifica tion the original patent is invalid, provided the error has arisen from inadvertence, accident, or mistake, without any fraudulent or deceptive intention.

The general rule is, that whatever is really embraced in the original invention, and so described or shown that it might have been embraced in the original patent, may be the subject of a reissue.

Reissued patents expire at the same time that the original patent would have done. For this reason, applica tions for reissue will be acted upon immediately after they are completed.

A patentee may, at his option, have in his reissue a sep-arate patent for each distinct part of the invention comprehended in his original application, by paying the re quiredfee in each case, and complying with the other re

quirements of the law, as in original applications. Each division of a reissue constitutes the subject of a separate specification descriptive of the part or parts of the invention claimed in such division; and the drawing

may represent only such part or parts. One or more divisions of a reissue may be granted, though other divisions shall have been postponed or re-jected.

The or hore arises of a reissue may be granted, though other divisions shall have been postponed or re-jected. In all cases of applications for reissues, the original claum is subject to re-examination, and may be revised and re-stricted in the same manner as in original applications. But in all such cases, after the action of the Patent Offlee has been made known to the applicant, if he prefers the patent originally granted to that which will be allowed by the decision of the Offlee, he has the privilege of aban-doning the latter and retaining the old patent. The documents required for a Reissue are a Statement, Petition, Oath, Specification, Drawings. The official fee is §30. Our charge, in simple cases, is §30 for preparing and attending to the case. Total ordinary expense, \$60. Be-issues may be applied for by the owners of the patent. By means of Reissue, a patent may sometimes be divid-ed into several separate patents. Many of the most val-uable patents have been several times reissued and sub-itivided. Where a patent is infringed and the claims are doubtful or defective, it is common to apply for a Reissue with new claims which shall specially meet the infringers. On making application for Reissue, the old or original patent must be surrendered to the Patent Offlee, in order that a new patent may be issued in its place. If the origi-nal patent has been lost, a certified copy of the patent must be furnished, with affiavit as to the loss. To enable us to prepare a Reissue, the applicant should send to us the original patent, remit as stated, and give a clear state-ment of the points which he wishes to have corrected. We can then inmediately proceed with the case. Address MUNN & CO., 37 Park Row, New York. We have had great experience in obtaining Reissues.

Disclaimers .-- Where, by inadvertence, accident, or mistake, the original patent is too broad, a Disclaimer may be filed either by the original patentee, or by any of his assignees

### foreign gatents.

American Inventors should bear in mind that, as a gen eral rule, an invention which is valuable to the patentee n this country is worth equally as much in England and some other foreign countries. In England the law does not protect the right of a foreign inventor as against the first introducer of an invention from abroad. For twenty years past the great majority of patents taken out by Americans in foreign countries have been obtained through Munn & Co's agency. Patents are secured with the utmost dispatch in Great Britain, France, Prussia Belgium, Russia, Austria, Italy, The Netherlands, Spain Sweden, Australia, and otherforeign countries. Models are not required, but the utmost care and experience are ne cessary in the preparation of applications. Patentees who intend to take out Foreign Patents should send to us for a Pamphlet of full advice. Address MUNN & Co., No. 37 Park Row. N. Y.

### Advertisements.

The value of the Scientific American as an advertising medium cannot be over-estimated. Its circulation is ten times greater than that of any similar journal now published. It goes into all the States and Territories, and is read in all the principal libraries and reading rooms of the world. We invite the attention of those who wish to make their business known to the annexed rates. A business man wants something more than to see his advertisement in a printed news-

REAT POPULAR NOVELTY .- Work-The Art Nor O Henry New York, New Yo



### CONGSHORE'S PATENT

COMBINED STOVE HANDLE and HOUSEHOLD TOOL

will fit and lift with convenience and safety any stove lid, skillet, frying pan, bread pan, pot, kettle, pie plate, pudding pan, stew pan, roasting pan, pie pan, or any other hot vessel or dish used about a stove, open the stove, and turn the dampers. It is also a c.m-plete carpet tool. Structhes carpets, drives tacks, draws tacks, cracks nuts, etc., etc., and is a perfect hammer and pincers for a hundred other uses. The whole is complete, convenient, and durable, made of good material, and neatly inished. It is an article needed in the kitchen, it is wanted in the parlor, it is convenient in the store room, it is useful in the shorp, it is handy in the office. It is ap-preciated by everybody, and in reach of all. Sample sent on receipt of 50 cents. For terms, address LONGSHORE & BRO..

LONGSHORE & BRO., Sole Manufacturers and Proprietors, Mansfield, Ohio

BAIRD'S PRACTICAL AND SCIEN-LIST NO. 6.

KENTISH.—A Treatise on a Box of Instru-ments, and the Slide Rule: with the Theory of Trigono-netry and Logarithms, including Practical Geometry, ing Highis and Distances. By Thomas Kentish. In one volume, lamo — The Practical Brass and Iron Econder's Guide: A Concise Treatise on Brass Found

CONTENTS: Introductory chapter—the boiler; the en-gine; getting up the steam; duties to machinery when under steam; duties to machinery during an action or after an accident; duties to engine, etc., on arriving in harbor; miscellaneous; append[x.

metallurg

Marble Worker's Manual: Containing Prac-

The above, or any of my Books sent by mail, free of postage, at the publication price. If My new Catalogue of Practical and Scientific Books, will be sent free of postage to any one who will favor me with his address.

10 W10	HE address	NRY CAREY BAIRD.		
12 1]		Industrial Publisher, 406 Walnut street. Philadelphia.		
FO	STOVE	FOUNDERIES - Valuable		

Patent for sale. Wilson's combined funnel ellow damper. See Scientific American of March 9, 1867. dress WILSON & WOOD, tf] Wilmington, Del. Address 12 tf ]

NATIONAL INVENTORS' EXCHANGE

## Scientific American.

BLYMYER, DAY & CO., Mansfield, Ohio, Manufacture Blacksmith's Drills and Screw Cutters, for hand use. Drag and Circular Sawing Machines, 1, 2, and A horse.

 Trag third Circular Sawing inductions, it is a fast of the Eureka.

 Cutting
 Star Pattern.

 Cider Mills.
 Star Pattern.

 Sulkey Revolving Rake. New thing and best extant.

 Gara Mills.
 Crawford's Patent.

 Gare Mills.
 Cooks—for Sorgo or Maple.

 Amalgam Bells.
 For Church, School, and Farm.

 Refrigerators.
 New Principle.

 Fure Sorgo and Implee Seed.
 Selected varieties.


 Send for Circular.
 12 cow3\*]

RENNIE'S LATHE For Turning Nulled Work, Mouldings, and other Or-namental Turning; chair stuff, broom handles, fork handles, and all such work usually clone by a Gage Lathe. This Lathe is the "Ne Pins Ultra" of sim plicity, and for neatness and accuracy of "orking, and elso for the rapid-ity with which it accomplishes its work, it has no rival. The device can be easily attached to any common Laklie for turning wood, and can be operated by any person not acquainted with the art of Turning, by a very little practice.

 acquainteet with the area of lange, and acquainteet with the area of lange, and the practice.
 The price has been reduced fifty per cent since they were first introduced, and is cheaper than any similar Machine in the market. Rights to manufacture for sale. Agents wanted. For further particulars address F. Y. PAYNE, 1\*]

 Binghamton, Broome County, N. Y.

FOR SALE.— Foundery, Machine Shop and Planing Mill, at Wau-kegsan, Ill., thirty-flve miles north of Chicago. on the Lake Shore, with a good supply of patterns suited to the times, including patterns for foursizes Stationary Engines, Shop-right Patterns and Flasks for Leonard's Seamless Thimble Skeins, suitable Machinery for finishing and for Sash, Bilinds, and Doors, Planing and Resawing Lumber, with sufficient Power. Will be sold low to a cash customer. Apply to the subscribers, TIFFANY & LUCAS, 12 [f]



This Machine has been thoroughly tested by the most extensive Brickmakers in the country, who consider it the best. Its principal advantage is that it is a horizontal machine, which makes it superior over any other for making the best Front or Common Brick. Its construc-tion is very simple, and is not liable to get out of order. All machines are warranted. For circular, with full de-scription, address FREEMAN JACOBIE, No. 254 Broad-way, New York, or JOHN BRIDGFORD, Albany, N. Y.

HEADS AND CHARACTERS.—Hons. B. F. Wade, John B. Alley, B. F. Boyer, J. W. Pat-terson, J. H. Farquhar, R. B. Hayes, R. P. Buckland, Wm. Lawrence, Martin Welker, S.E. Ancona. Also, Mr. Thom as C. Durant, N. P. Willis, with Portraits, Biographies, and Characters. Indian Legends; Mental Telegraph; Woman's Rights and Woman's Wrongs; Plain Words to Big Boys: The Tcacher; Hints to Travelers; Visiting the Sick; Health at Home; A Trip to Omaha; Flogging; Parental Influence; Going to Paris; Pope's Essay on Man, etc., in March number Phrenological Journal. Only 20 cents, or \$2 a year. News men have it. Address

FOWLER & WELLS, 389 Broadway, N. Y. 12 2]

THE "McGOWAN" AND "BUCKEYE" Double-acting Hand and Power Pumps, for rail-roads, factories, mills, etc. Manufactured by MoGOWAN BROTHERS, 94 and 96 Elm street, Cincinnati, Ohio. 22 4

OOK HERE !-Something for everybody. For sale, the right for an article of daily use. Agent wanted in every town and county Send stamps for cir-cular. Address Joseph L. Routzahn, Frederick City, Md.

©25 WILL PURCHASE THE COUNTY a Silver watch. Send stamp for circular. M. L. BYRN, 20 Cedar street, New York; BOX 4,699, Post-office. 1\*



## FIRE AND POWER PUMPS.-

For simplicity, efficiency, and durability there is not to be found the equal of B. Holley's Patent Rotary ower Pump, manufactured by the Holly Manufacturing Ompany, Lockport, N.Y. The Pumps have all of Mr. Holly's recent improvements and are made under his im-nediately for new and enlarged illustrated catalogue and orice list. T. FLAGLER, President. J. K. MODONALD, Treasurer.

**FOREMAN WANTED**—For a medium


## MARCH 23, 1867.

#### TAKE YOUR CHOICE.

We will send a \$55 SEWING MACHINE, either Wheeler & Wilson or Grover & Baker, to any person sending us the names of EIGHTEEN new subscribersto the NEW YORK OBSERVER, NEW YORK OBSERVER, with the money (\$63) for one year in advance. We have sent away, as premiums, more than FIVE HUNDRED of these machines, and they give universal satisfaction. Sample copies and Circulars sent free. TEIAMS, \$3 50 A YEAR IN ADVANCE. SIDNEY E. MORSE, Jr., & CO., 12 1-B.] 37 Park Row, New York.

## P<sup>UMPING ENGINES.</sup>

#### ERICSSON'S CALORIC PUMPS,



FOR ECONOMY, DURABILITY, and EF-FICEENCY UNEQUALED. Have been in use on the Erie, Central, Hudson River, and Harlem, and other roads for eight years.

FICIENCY UNEQUALED. Have been in use on the Eric, Central, Hudson River, and Harlem, and other roads for eight years. Hubson River RAILROAD, SUPERINTERDENT'S OFFICE. New York, January 30, 1867. JAMES A. ROBINSON, Esq., "DEAR SIR:-In reply to your request of the 28th inst., I am pleased to state the result of our experience in the employment of the Ericeson Caloric Engines for "pump-ing." We have five of them in use of B and 24 inch sizes, raising water different lights from 22 to 80 feet, and in one case drawing and forcing it more than 1,500 feet horizon-tally, in addition to the elevation. Our first engines have been in service about seven years. All have performed their works atisfactorily, more particularly those built at your Works, being more thoroughly constructed than our earlier ones (built by other parties), their cost of repairs is required for supplying water. At different points we have substituted them for Steam Engines, with activate divented diventage in all respects.

164 Duane street, corner Hudson, New York. REGNAULT'S MAGNIFICENT TREATISE ON CHEMISTRY, Already introduced as a Text Book in many of the Schools, Academics, and Colleges in the United States, including the University of Pennsylvania, Jefferson Medical College, Harvard University, etc. ELEMENTS OF CHEMISTRY, by M. V. RENAULT. Translated from the French by T. Forrest Betton, M. D., and edited, with notes, by James C. Booth, Melter and Refiner, United States Minit; and William L. Faber, Met-allurgist and Mining Engineer. Illustrated with nearly Seven Hundred Wood Engravings. In two volumes, sve., Cloth, comprising nearly 1,500 pages. Price, \$10. C ON TENTS: VOLUME L.-French and English Weights, etc., Intro-

sve., Cioth, comprising nearly 1,500 pages. Price, \$10. C O N T E N T S:
 VOLUME I.-French and English Weights, etc., Introduction, Crystallography, Chemical Nomenclature, Metalloids, Oxygen, Hydrogen, Compounds of Hydrogen, Campound of Nitrogen and Oxygen, Compound of Nitrogen and Oxygen, Compound of Sulphur and Nytrogen, Compound of Sulphur and Nitrogen, Compound of Sulphur and Nitrogen, Selenium, Tellurium, Chlorine and Hydrogen, Compound of Chlorine and Hydrogen, Compound of Chlorine and Hydrogen, Compound of Chlorine and Supper, Compounds of Chlorine and Supper, Compounds of Chlorine, Selenium, Tellurium, Chlorine, Fluorine, Phosphoru Compounds of Chlorine and Supper, Compounds of Chlorine, Selenium, Tellurium, Chlorine, Fluorine, Phosphoru, Compounds of Arsenic and Oxygen, Compounds of Carbon and Hydrogen, Compound of Carbon and Sulphur, Compounds of Carbon and Oxygen, Compoties of Metallic Oxides, Properties of Metallic Oxides, Properties of Metallic Chlorides, Properties of Metallic Chlorides, Properties of Metallic Chlorides, Properties of Metallic Oxides, Prop

Dry Way, Mutual Action of Suits in the Wet Way, Deter-mination of the Electro negative Body of a Salt or Binary Compound. I. ALKALINE METALS.—Potassium: Compounds of Po-tassium and Oxygen, Compounds of Potassium and Sul-phur, Distinctive characters of the Salts of Protassa. Soldium: Compounds of Sodium and Oxygen, Compound of Sodium and Chlorine, Distinctive Characters of the Salts of Soda. Lithium, Ammonia: Distinctive Clarac-ters of Ammoniacal Salts. II. ALKALINO-FARTHY METATS.—Barium : Salts of Protoxide of Barium or Baryta, Compounds of Barium and Sulphur and Chlorine. Strontium: Salts of Protoxide of Strontium or Stronts, Salts of Strontium, Wits Sulphur and Chlorine. Calcium: Salts of Protoxide of Calcium or Salts of Magnesia, Distinctive Characters of the Salts of Alumina, Distinctive Character of the Salts of Alumina, Glucinum, Teronium, Thorinum, Yttrium, Erbium, Teroinu, Ceri-um, Lanthanum, Didymium. Chenneal Arts dependent on the preceding bodies-Gunpowder, Line and Mortar, Glass: Kinds of Glass, Imperfections and Alterations of Glass. Pottery is the Paste of which hecomes compact by burning; Pottery, the paste of which hecomes compact by burning; Ornaments and Painting: Chemi-cal Analysis of earthenvare.



MARCH 23, 1867.]

/			
TWO OF THE MOST SOLIDLY the world. AMERICAN AGRICULTURALIST, \$1,50 a year. HALL'S JOURNAL OF HEALTH, Same-are eent during 1967 for \$2,15 H sent to Hall's Journal of Health, No. 2 West	EASTHAMPTON PUMP AND ENGINE COMPANY Manufacturers of RODIER'S PATENT STEAM PUMP. DIRECTORS:	CASTINGS. — THE UNDERSIGNED are now prepared to do every variety of Brass and composition Castings. HAYDEN, GERE & CO., 3 12* 84 Beekman street.	VAN DE WATER CEL TER WHEELFor Sale at ti Buffalo, N. Y. [5 11*] DUY
ATENTEES TAKE NOTICE	Hon. Samuel Williston	HAYDEN, GERE & CO., 84 BEEKMAN street. New York, manufacture every variety of Brass Work for steam, water and gas. Globy Valves, Steam, Gage and Air Cocks, Whistles, Oil	LATHE CHUCKS – HO E. HORTON & SON, Windsor Lock
Having made large additions to our works, we can add one or two machines to our list of manufactures. The machines must be strictly first class, and well protected. BLYMYER, DAY & CO., Manufacturers of Agricultural Machines and Toole Mansfield, Ohio. 9 tf	E. H. Sawyer (Nashawahudek Mig. Co.) Easthampton J. W. Winslow, M. D	Globe Valves, Steam, Gage and Air Cocks, Whistles, Oil Cups, Water Gages, Plain Bibbs, Stops, Hose Pipes, Coup- lings, etc. Address as above for price lists. Illustrated catalogue furnished to customers. 3 12*	<b>E</b> RICSSON CALORIC years of practical working by the ti gines in use, have demonstrated be riority where less than ten hors
CHARLES A. SEELY, CONSULTING and Analytical Chemist, No. 26 Pine street, New York. Assays and Analyses of all kinds. Advice, Instruc- tion, Reports, etc., on the useful arts. 1tf	They will be from 20 to 50 per cent stronger built than pumps now in use, and the reputation of the huilders warrants us in stating that no superior workmanship can be found in their line. They are extremely simple in con- struction, having no eccentric, tappet arm, or other com- plicated valve motion, and present numerous other ad- vantages which will readily be seen on examination.	PORTABLE AND STATIONARY Steam Engines and Boilers, Circular Saw Mills, Mill Work, Cotton Gin sand Cotton Gin Materials, manufactured by the ALBERTSON & DOUGLASS MACHINE CO., New London, Conn. 68" tf	riority where less than ten hors Portable and Stationary Steam E Mills, Cotton Gins' Air Pumps, Sha Pumps, and General Jobbing. Ord any kind of Mschinery. JAMES 1tf-D] 164 Duane street, cor.
THE CELEBRATED "SCHENCK" WOODWORTH PLANERS, Manufactured by the SCHENCK MACHINE CO., MATTEAWAN, N. Y. JOHN B. SCHENCK, President. T. J. B. SCHENCK, Treas.	The Ames Company have facinities for building the largest sizes, and orders are especially solicited for pump- ing engines for towns, cities, and mines, as well as for fire and boiler purposes. Address communications to J. B. GARDINER, General Agent,	GOULD MACHINE COMPANY, Of Newark, N. J., and 102 Liberty street, New York. IRON AND WOOD-WORKING MACHINERY.	\$200 A MONTH IS by Ladies and Gentlemen. Send in containing Samples and Prices. Ad 1 13*tf-R.] S. M. SPENCER & C
JOHN B. SCHENCK, President. T. J. B. SCHENCK, Treas. 11 tf MACHINE AGENCY IN RUSSIA.—A young man, with first-class references, who leaves	10 tr] Springheid, Mass.	STEAM ENGINES, BOILERS, SAW MILLS, ETC. 1 tt FOR ENGINE BUILDERS' AND STEAM Fitters' Brass Work, address F. LUNKENHEIMER, 10 26*1 Cincinnati Brass Works.	GROVER & BAKER'S MIUM ELASTIC Stitch & Broadway, N. Y.
111 young man, with inst-thas references, who heaves in a short time for St. Petersburg, and who has connec- tions throughout the whole Russian empire, will accept agencies for agricultural and other machines, tools, etc. Address letters to S. S., Post-office Box 3750, N. Y. 11 2*	TO SPECULATORS AND MANUFAC- turers of Agricultural Implements.—For Sale—The right of an improved Potato Digger. Territory to suit purchasers. N.B.—There are two very great improve- ments in this machine. For particulars address M. T. DRAKE, care McCullough & Kennedy, Cincinnati, O. 104*	10 26*1 Cincinnati Brass Works. SPOKE - LATHES, TENONING AND Spoke-Polishing Machinery of approved Patterns manufactured by J. GLEABON,	WOOD & MANN ST CO.'S CELEBRATED POI TIONARY STEAM ENGINES AN to 35 horse-power. Also, PORTAB We have the oldest, largest, and
<b>\$25</b> A DAY! Fifteen new articles for Agents. [11 13 N.] O. T. GAREY, Biddeford, Me.	A NTI - Incrustat on Powder. – Prevents scale, saves cleaning, fuel, and repairs, never foams, stops leaks. H. N. WINANS, 11 Wall st., N. Y. 10 4*	10 10*] 1030 Germantown Avenue, Philadelphia, Pa.	in the United States, devoted exc. facture of Portable Engines and simplicity, compactness, power, and conceded by experts to be superior
500 AGENTS Wanted in a new business. 11 13 N.] H. B. SHAW, Alfred, Me. S125 Per Month and expenses. Shaw & 11 4 N.	1866 TOPLIFF'S PATENT PER- mium at N. Y. State Fair, and special premium Book of Transactions. Needs no trimming. Rare inducements to Agents. Sample sent for 20 cents 1 two for 30 cents. MUR- PHY & COLE, 81 Newark ave., Jersey City. 8 tf	LUBRICATING OILS. THE LESTER OIL MANUFACTURING COMPANY Is now offering for sale an oil for hubricating purposes	the public. The great amount of boiler roo cylinder area, which we give to t make our Engines the most powe use: and they are adapted to every is required.
WANTED-3 Steel Letter and Stencil die entters. E. H. PAYN, Manufacturer Stencil Tools and Stock, Payn's Block, Burlington, Vt. 11 2*	HARRISON STEAM BOILER. NO MORE DESTRUCTION OF LIFE AND PROPERTY	or heavy machinery. This oil is fluid at a temperature far below that at which sperm or lard oils chill.	make our leginds the most powe use; and they are adapted to every r is required. All sizes constantly on hand, or tice. Descriptive circulars, with pr cation. WOOD & MANN STE2 Utica, N. Y. Branch office 96 Maid 1 32*
STEAM ENGINES-OF ANY POWER desired for manufactories, of superior construction, with patent frictionless slide value and variable expan- sion. Address M. & T. SAULT, New Haven, Conn. 11 tt	STEAM BOILER EXPLOSIONS. GREAT REDUCTION IN PRICE.	posited from other oils. It is manufactured for this company at Peter Coopers factory, Williamsburgh, L. I., and is for sale by BENJ. COLLINS,	STATIONARY ENGINI Built under th BABCOCK & WII PATENTS.
ROLLING MILL ENGINES-WITH Sault's patent Frictionless Slide Valve, link motion reverse gear, shaiting, hangers, mill gear, etc. Address 11 tf]	From the rapid manner in which the HARRISON STEAM BOILER is coming into use, but little need be said of its conceded merits. They may be summed up briefly as follows: Absolute safety from explosion, as it cannot be burst inder any practicable steam pressure.	Samples furnished upon application as above. 104*	An entirely novel arrangement teed to give a more regular speed.
Match, with frames, slats, and tools complete, for sale at a low price. 11 4*] 321 Olive street, St. Louis, Mo.		NITRO-GLYCERIN.— UNITED STATES BLASTING OIL CO.—We are now prepared to fill all orders for Nitro-Glycerin, and re- spectfully invite the attention of Contractors, Miners and Quarrymen to the immense economy in the use of the same. Address orders to JAMES DEVEAU, Sec., 2 52*] 32 Plue street, New York	MICROSCOPES, MICR Glasses, Stereoscopes, and Views; a and foci. Made and for sale by
11 4*]       321 Olive street, St. Louis, Mo.         AMES       Celebrated Portable and Stationary         STEAMENGINES,	facture, this Boiler can be furnished to the public AT LESS COST than heretofore, and is now much the cheapest article in	with loss nower and rensing than any other Hermon	JAMES W. 924 Chestnut street, Priced and Illustrated Catalogues
All Sizes, and Superior to all others. Also, PAYES' PATENT TRIP HAMMER. Writefor Circular. [11 4*] H. M. AMES, Oswego, N. Y.	the market. For Price and Circular apply to JOSEPH HARRISON. Jr., Harrison Bolier Works, 5 12*1 Gray's Ferry Ro d, Philadelphia. Branch Office, 119 Booadway, New York, Rooms 9 and 10 V. B. HYDE Agent	Send for a circular. 4 tf A NDREWS'S PATENT PUMPS, EN- GINES, etc CENTRIFUGAL PUMPS, from 90 Gals. to 40,000 Gals.	German Silver, Brass, and Coppe attention to particular sizes and wid Type Founders. Manufactured by the THOMAS COMPANY, Thomaston, Conn.
CALICO PRINTERS. Prof. H. Dussauce, Chemist, is ready to furnish pro- cesses for dissolving coal tar eolors in water, without	R. BALL & CO., school STREET, WORCESTER, MASS., Manufacturers of Woodworth's, Daniell's, and Gray & wood's Planers, Sash Molding, Tenoning, Mortising, Up- right and Vertical Shaping, Boring Machines, Scroll Saws, and sveriety of other Machines and articles for working		WOODWORTH PLA LETT'S Patent Power Mort
the use of alcohel, wood naphtha, or other costly ma- terials. For further information Address Prof. H. DUSSAUCE, 1*] New Lebanon, N. Y.	wood. Send for our Illustrated Catalogue. 1 25*	STEAM HOISTERS to raise from ½ to 6 tuns. FORTABLE ENGINES, 2 to 20 horse-power. These machines are all first-class, and are unsurpassed for compactness, simplicity, durability, and economy of working. For descriptive pamphets and price list ad- dress the manufacturers, W. D. ANDREWS & BRO., 1 tf No. 414 Water street N. Y	proved styles and work manship, corner Union street, Worcester, M 4 99] WITHERBY, RUG TAYLOR, BROTHERS YORKSHIRE IRONThis
<b>FABRICATION OF VINEGAR.</b> Prof. H. DUSSAUCE, Chemist, is ready to furnish methods of manufacturing vinegar by the slow and quick processes, with and without alcohol, directly from corn.	WOOD, LIGHT & COMANUFAC- turers of Machinists' Tools and Naysmyth Ham- mers, Lathes from 4 to 30 feet long, and from 15 to 100 Inches swing. Planers from 24 to 60 inches wide and from 4 to 46 feet long. Upright Drills. Milling and index Milling Ma- chines. Profile or Edging Machines, Gun Barrel Machines	Itf         No. 414 Water street N. Y           WHEELER & WILSON, 625 BROAD- way, N. YLock-stitch Sewing Machine and But tonhole do.	L YORKSHIRE IRON.—This i Quality or locomotive and gun part chinery, and is capable of receiving good assortment of bars in stock a B. TAFT, sole agent for the Unite No. 18 Batterymarch.st., Boston.
Also, process to manufacture vinegar and acetic acid by the distillation of wood. Methods of assaying com- mercial vinegars. Address 1*] New Lebanon, N. Y.	<ul> <li>Chines, Profile or Edging Machines. Gun Barrel Machines Shatting, Mill Gearing, Pulleys and Hangers, with Patent Scif-oiling Boxes.</li> <li>Works, Junction Shop, Worcester, Mass.</li> <li>Warehouse at 107 Liberty street, New York. 10 tf</li> </ul>	FIRST-CLASS MACHINISTS' TOOLS. PRATT, WHITNEY & CO., Flower street, Hartford, Conn., Manufacturers of Engine Lathes, (15) afteen inches to (8) eightft, swing: Power Planers, (16) sixteen inches to (5) nve	THE BEST POWER H is the Dead Stroke Hammer Sizes suited for manufacturing a shafts; consume but little space, a
BARNES' Patent SHINGLE MACHINE. chine for sale. It will cut shingles, hox stuff, veneering, staves, laths, etc., more rapidly than any other machine, with less power, and can be changed from one to the other instantly. Address H. D. BARNES,	economy with the minimum of weight and price. They are widely and favorably known, more than 600 being in use. All warranted satisfactory or no sale. Descrip-	eight ft. swing; Power Planers,(16)sixteen inches to(5)five feet wide, and of any length desired, and special machine- ry. Also only makers of Engine Lathes with Slate's Pat- ent Taper Attachment, conceded by all who have used it to be most perfect and simple in its construction and al- most indispensable for good workmanship. For a circular and price list address as above. \$ 26	power. Manufactured by PHII 14 North 5th street, Phila., and 4 Shops 17th and Coates-sts., Philad TRON PLANERS, ENG
A N AMERICAN MAN OF 15 years' ex-	J. C. HOADLEY & Co., Lawrence, Mass. 1 tf POKE AND HANDLE MACHINE,— For turning Spokes Vankee Ax Plow Pick Adze		Drills, and other Machinists' Tu ity, on hand and finishing. For Sa tion and Price, address NEW HAV ING CO., New Haven, Ct.
Marine, Stationary, and Locomotive Engines, wiehes to get a situation as Master Mechanic on some Railroad in the United States. Address 11 2*] Box 481, Providence, R. I. N ASBY'S "ANDROO JOHNSON'S	and Hammer Hannes, witherees, and Frequira forms generality. Capacity 185 Spokes and 200 Hammer Handles per hour. For cut and description, address the Sub- scriber, Manufacturer and Patentee, at Warren, Trumbull county, Ohio. [7 10*] E. R. WI-ELL.	T. F. RANDOLPH & BRO., MODEL MAKERS,	CAN I OBTAIN A PA' Vice and instructions address Row, New York for TWENTY J American and Foreign Patents. quickly prepared. The SCIENTIFIC 30,000 Patent cases have been prepa
Comic Life and Western Trip," It's "ich, contains 40 "Kurus Kuts." 100,000 soild. Mailed free 10 for \$1; 100 for \$\$; single copy 20 cents. Address 11 2-R.] HUNTER & CO., Hinsdale, N. H.	RICHARDSON, MERIAM & CO., Manutacturer and Dealers in DANELS'S AND WOODWORTH PLANERS, Boring, Matching, Molding, Mortising and Tenoning Ma- chines, Scroll, Cit-Cit, and Suffuture Saws, Saw Mills, Saw		30,000 Patent cases have been prepa TO MACHINISTS.—The ter in the market so well ada "SCHLENKER'S IMPROVED B
SPICE CAN and BLACKING-BOX Mak- ent Method of Fastening without Solder, a neat and se- cure joint being expeditionsly made from the tin at a f action of the cast of soldering. Thirty machines in use	DANIELS'S AND WOOD WORTH PLANERS, Boring, Matching, Molding, Mortising and Tenoning Ma- chines, Scroll, Cut-Off, and Sitting Saws, Saw Mills, Saw Arbors, Spoke and Wood-turning Lathes, and other wood- working Machinery. Warchouse, 107 Liberty street, New York. Manufactory, Worcester, Mass. 10 tf	bundredth pårt of what is usually spent in repairs. Its power is får in excess of any Hammer known. Manufac- tured by PHILIP S. JUSTICE, 14 North 5th street, Phila. and 42 Cilif st., New York. Shops 17th and Coates-sts., Philadelphia. 88* tf	running back off the thread. Bolt ciple. Die simple and durable. S ders filled, promptly. Address W Or, R. L. 9 4*]
by leading manufacturers. Full particulars, references, and samples furnished by the proprietors, WM. PAINTER & CO., 10 4 ] 45 Holliday street, Baltimore, Md.	THE EUROPEAN INVENTOR'S AGEN- CY CO., 96, Newgate street, London, E. C. Mu. T. BROWN, C. E., Manager. This Company undertake the purchase, sale, or licensing of Patents in any part of the World, on Commission only. No junciness as Agents for procuring Letters Patent un-	JUS'T PUBLISHED—THE INVENTOR'S and MECHANIC'S GUIDE.—A new book upon Me- chanics, Patents, and New Inventions. Containing the U. S. Patent Laws, Rules and Directions for doing busi-	TO STEAMBOAT OW Up Safety Valves."-The under tention to "Paiges" Patent "Lock- extensively applied to the hoilers.
- MACHINERY FOR SALE-Six Double Engines, Boilers etc., 30-H. P., made in England, first-class work, com plete and new. Will be sold al much less than cost. 10 4*13 OBER NANSON & CO., 43 Broad street.	ertaken. Information for Inventors or Owners of Patents, or for those desirous of purchasing Patents, will be freely given. The Offices of the Company are at the disposal of In- ventors and these interested in Inventions; also, for the convenience of th 'se having no London address their	chanical movements, with descriptions; the Condensing Steam Engine, with engraving and description; How to Invent; How to Obtain Patents; Hints upon the Value of Patents; How to sell Patents; Forms for assignments. In-	
<b>PATENTED</b> JAN. 1, 1867 GRAY'S Wear Plates for the Soles and Heels of Boots and hoes. State and County Rights for sale. A model heel.	1 sters can be addressed to the offices.         Further particulars on application.         1 18*         MILL-STONE DRESSING DIAMONDS	formation upon the Rights of Inventors, Assignces and Joint Owners; Instructions as to Interforences, Rossnes, Extensions, Caveats, together with a great variety of use- ful informationin regard to patents, new inventions and scientific subjects, with scientific tables, and many illustra- tions. 108 pages. This is a most valuable work. Price only 25 cents. Address MUNN & CO. 37 Park Row, N.Y.	R Rolls, six feet long, suitable for in thickness, and under. 9 4*1 MANUFACTURERS of p cments, and machinery ger
with wear plate inserted, sent to any address on receipt of 75c. Address John Gray, Box 58, East Aurora, N.Y. 104*	W Set in Patent Protector and Guide. Sold by JOHN DICKINSON, Patentee and Sole Manufacturer, and Im- porter of Diamonds for all mechanical purposes; also, Manufacturer of GLAZIERS' DIAMONDS, No. 64 Nas-	25 cents. Address MUNN & CO. 37 Park Row, N. Y. PATENT POWER AND FOOT-PUNCH- INC. PRESSES to best in market manufactured by	<b>IVL</b> p ements, and machinery ger dress, descriptive, and price lists to tural Implement Warehouse and M Galveston, Texas, for circulars. R

LEBRATED WA t the Eagle Iron Works, UNBAR & HOWELL. HORTON'S PAT-

Manufacturer's address, ocks, Conn. 5 25\*.

C ENGINES OF j EINGLINED OF CONSTRUCTION.—Ten a thousands of these en-beyond cavil their supe-orase-power is required. Encines, Grist and Saw hatting, Pulleys, Gearing riters promptly filled for SS A. ROBINSON. or. Hudson, New York.

IS BEING MADE OVED STENCIL DIES, for our free Catalogue Address CO., Brattleboro, Vt.

S HIGHEST PRE-Sewing Machines, 495 1 tf

STEAM ENGINE PORTABLE AND STA-AND BOILERS, from 4 ABLF SAW MILLS. ABLF SAW MILLS. nd most complete works vxclusively to the manu-nd Saw Mills, which, for and economy of fuel, are lor to any ever offered to

room, fire surface, and the rated horse-power, werful and cheapest in ry purpose where power

or furnished on short no-price list, sent on appli-EAM ENGINE CO. aiden Lane N. Y. City.

NES

### the VILCOX

S. nt of valve gear, guaran-ed, and to consume less gine in use Call or send

RD ROGERS, esey street. New York.

ROSCOPIC OBlasses, Marine and Field-; and Lenses of allsizes

W. QUEEN & CO., et, Philadelphia, Penn. uesent free. 1 12\*

BRASS.

oper Wire, etc. Especia vidths for Machinists and AS MANUFACTURING 1 24\*

LANERS, BAR-ortise Machine, the best nery, all of the most ap-p. No. 24 and 26 Central, Mass. JGG & RICHARDSON.

RS & CO.'S BEST is Iron is of a Superior arts.cotton and other ma-ing the highest fluish. A k and for sale by JOHN ited States and Canadas. 40<sup>o</sup>-R.

HAMMER MADE ner of Shaw & Justice. g awl blades or engine c.and require but little HLLIP S. JUSTICE. d 42 Cliff-st., New York. ladelphia. 8 8\* tf

NGINE LATHES, ' Tools, of Superior Qual-Sale Low. For Descrip-LAVEN MANUFACTUR-1 tf

ATENT ?—For Ad-ss MUNN & CO., 37 Park YEARS Attorneys for s. Caveats and Patents FIC AMERICAN \$3 a year] epared by M. & Co.

here is no Bolt Cutadapted to vonr wauts as BOLT CUTTER." No olt is cut on Lathe prin. Send for circular. Or-W 8. STAW, Gen. Agt., L. HOWARD. Buffalo, N. Y.

WNERS .- "LOCK ndersigned would call at-ck-up"Safety Valve, now its of steamers, as a com-pplied. "IGLAND, Sole Agent, I Broadway, New York.

Boiler-plate Bending for bending iron No. 4 POOLE & HUNT, Baltimore, Md.

of Agricultural Im-



## Scientific American.

THE HYDRAULIC PRESS.

It is doubtful if Mr. Bramah, the inventor of the hydraulic

control. Patent ordered to issue through the Scientific Amer- strength of material in various forms it is extensively em-

### MARCH 23, 1867.

ployed, and in forging and compressing steel in its fused state

2,000 tuns is not uncommon, and as this immense pressure

must come upon the main cylinder, it is evident that the cyl-

This cylinder is usually made of cast iron, of great thick-


inder must be correspondingly strong.

### Improved Cultivator.

This implement is so constructed that while the draft ican Patent Agency to Ford & Howe, assignees of Henry of the horses shall be direct upon the plows, the control of the Howe. Address the former at Oneonta, N. Y., for further in- it is becoming more and more important. A pressure of over formation. driver over the direction and elevation of them shall be perfect. The plowshares are attached to the main frame by a pivot bolt through the heads as at A, and their inclination can be regulated and adjusted by the bars or braces, B, which have a series of holes in them to receive a pin or bolt. The press in 1796, ever imagined the many and important uses to ness of wall compared to the bore, yet the water has been

horses are attached directly to the plow beams by the whiffletrees, while the pole which passes between them is secured to the upper frame by bolts. and the two frames are connected by swivel frames, C, in front, and hinged diagonal bars. The end of the pole. which is double or divided to allow the driver to guide his team over the drills, sustains the driver's seat. In front of him are two bent levers, D, connected at one end with the plow beams and used to raise the shares out of and clear from the ground. There are also on the uprights to which the wheels are attached foot pieces by which he can easily swing the upper frame and thus aid in determining the direction of the furrows. The forward swivels, to which the whiffletrees are at tached by means of a rod passing through a vertical slot in their sides, are connected to the upper frame by pivots, and the rod attached to the whiffletree bar also passes through a horizontal slot in the forward end

shares.



FORD & HOWE'S CULTIVATOR.

of the plow beam, thereby permitting lateral motion to the | which his apparatus would be applied. It has become one of | tion of the art of metal working. the most important machines for the manipulation of the met-

The simple construction of this cultivator, with its ease of als-especially the working of steel-as well as being of the handling, seems to be sufficient to recommend it as an effective greatest value in many other departments of manufacturing loaders on two methods: the old arms, to the number of farm implement. The horses as well as the implement industry. For pressing fabrics and material like cotton into | 580,000, are being converted to the Linder rifle, and 420,000 papear to be so attached and arranged as to be under entire convenient bales it has long been used. For testing the new Remington rifles are to be made.

AUSTRIA is said to be adapting and manufacturing breech-

PATENT CLAIMS .- Persons desiring the claim of any invention, patented within thirty years, can obtain a copy by addressing a note to this office, giving name of patentee and date of patent, when known, and inclosing \$1 as a fee for copying. We can also furnish a sketch of any patented machine to accompany the claim at a reasonable additional cost. Address MUNN & CO. Patent Solicitors, No. 37 Park Row, New York.

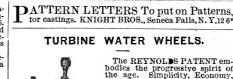
#### Advertisements.

A limited number of advertisements will be admitted in this page on the following terms :-Seventy-five cents a line, each insertion, for solid matter; one dollar a line for space occupied by engravings.

## HOW TO OBTAIN PATENTS



WONDERFUL DISCOVERY !-- In making Cider Without Apple



The REYNOLDS PATENTem-bodies the progressive spirit of the age. Simplicity, Ecconomy, Durability, Accessibility all com-bined. The only Turbine that ex-cels Overshots. Awarded the Gold Medal by American Insti-tute Shafting, Gearing and Pulleys furnished for all kinds of Mills, made on Mechanical Principles, under my personal supervision,

having had long experience. Circulars sent free.

4 os 13\* tt-H] No. 96 LIBERTY STREET, NEW YORK

[Certificate.] JOHN MCDUFFIE. ESQ., Long Eddy, Sullivan County, N. Y., having one of the largest Circular Saw Mills in the country, driven by one of our Turbines, in letter Feb. 21, 1867, says: "Your wheel comes fully up to our most san-guine expectations. It now works most beautifully, smoothly, and steadily. I feel proud of our wheel, and candidly believe that it is superior for a greater amount of work, less liable to get out of repair, and takes less wa-ter to run it, according to it; size and power, than any other Water Wheel in the world. (Signed) [12 0s2-H.] JOHN MCDUFFIE.



forced through the pores of the iron in fine spray in some cases. When this occurs the limit of resistance of the cylinder is reached. To prevent this leakage the cylinders of cast iron are lined with copper or brass, which seems to be very effectual if the inner cylinder is accurately fitted to the wall of the outer. These cylinders have been made to withstand a pressure of over three tuns to the square inch. The attempt to strengthen the outer cylinder by hoops of wrought iron shrunk on, has not proved so advantageous as might have been expected, owing to the difficulty of making a perfect bearing at all points between the cylinder proper and its reinforce. A cylinder of perfect homogeneous metal appears to be the grand desideratum, and attempts are now being made in England to construct a cylinder of a single forging of Bessemer steel. It is highly probable this will prove effective and vastly increase the power of the hydraulic press, an increase which is very desirable in the present and prospective condi-

No. 82 Boulevard de Sebastopol, Paris, France. GEO. A. BLANCHARD.] 10 os13\* [J. A. MCKEAN. Scientific American ENLARGED FOR 1867.

TINNERS' MACHINES AND DRILL Stocks. Far the best in the world. Address 6 8\*] A. W. WHITNEY, Woodstock, Vermont.

UMBER can be Seasoned in from Two to Four Days, by Bulkley's Patent, at an average cost of \$1 per M. For circulars, with information, address, C. H. BULKLEY, No. 2 Case Building, Cleveland, O.11 30s<sup>-1</sup>

EUROPEAN AGENCY for the Exhibition

BLANCHARD & MCKEAN.

This is the oldest, the largest and most widely circulated journal of its class now published. It is the constant aum-of the Editors to discuss all subjects relating to the industrial arts and sciences, in a plain, practical, and attractive manner.

All the latest and best Inventions of the day are de scribed and illustrated by SPLENDID ENGRAVINGS prepared expressly for its columns by the first Mechanical Engravers in the country.

pectus, to enumerate the great variety of subjects discussed and illustrated. A few only can be indicated, such as Steam and Mechanical Engineering, Fire-arms, Mechan-